# Special-Sensors for Automation



# Metal Detectors

System 3000

- for jaw crusher
- for conveyer belt monitoring
- for waste separation

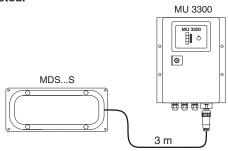


## Technology and use



The metal detector System 3000 is designed to detect medium size and larger pieces of metal. The system has a very effective means of adjusting sensitivity. When used with the MU 3300 amplifier, it will respond at the highest level of sensitivity to medium size parts like nails, washers, or pieces of flatware. When used with the MDV amplifier, it will respond only to larger pieces of metal like teeth from an excavator bucket, tools, or metal paneling. If not discovered, these items could destroy stone-crushing machines, vibratory equipment, or wood-chipping machines. When used in this manner, the metal detector is suitable for protecting machinery, whereby smaller parts will not interrupt operation of the equipment. It detects metal during bulk material transport by means of contactless measurement.

The System 3000 consists of an amplifier and an inductive detector coil. The amplifier is equipped with an automatic adjustment regulator that ensures reliable operation even when disturbing metal parts are in close proximity to the detector coil. In addition, the adjustment regulator also ensures that only metal parts that are in motion will be detected.

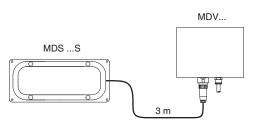


One of the amplifier's tasks is to process the signals emitted by the metal detector coil and convert them into an electronic pulse. The detector coil generates an electromagnetic field. As soon as a piece of metal passes by the coil, it disturbs that field, resulting in a signal that can be evaluated.

The operator adjusts the metal detector's sensitivity on the potentiometer. The coil's sensitivity is dependent on several factors, including: the coil's environment, the electromagnetic characteristics of the material to be detected, and the speed with which the material is transported.

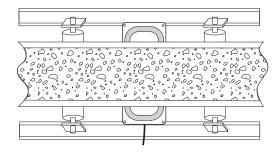
The MU 3300 amplifier has a self-monitoring function. Any error that appears in the system will activate a separate output relay. The unit's electronics are installed in a robust metal housing that has a window for the functional display.

The MDV 3172 and MDV 3220 amplifier are particularly well suited for use in difficult environments like those that involve dirt, temperature fluctuations, or vibration. These models therefore possesses only the most critical adjustment and display functions.



The detector coils are mounted with PVC columns on an aluminium baseplate that shields the coils from electromagnetic disturbances coming from the substructure. The baseplate simultaneously provides stability. Whenever the operator must arrange the detector coil in the presence of iron structural elements, he can use the aluminium plate to shield the coil.

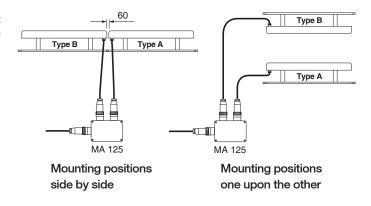
It is preferable to arrange the detector coils underneath the material transport belts in order to minimize the chance of mechanical damage to the coil. The distance to the belt's transport rollers should be at least equal to the width of a coil. In order to most effectively exploit the metal detector's sensitivity, maintain a metal-free area around the detector coil approximately equal to 1.5 to 2 times the coil diameter.



If the coil is installed in a hanging position above the transport belt, always make sure that no structural parts made of iron are too close to the coil and especially that they do not vibrate. If this cannot be avoided, it will be necessary to reduce the sensitivity. This will consequently reduce the detection distance or may have the result that only large pieces of metal will be detected.

The detector coils have a special 3-meter long cable. If the distance between the detector coil and the amplifier is longer than 3 meters, connect these two units with the KS 031 DS... extension cable. The longest permissible distance is 50 meters. In order to ensure that the system will work properly at that distance, we recommend using the EGE special extension cable.

By using connection box MA 125 two detector coils can operate together with one amplifier MDV.../ MU.... The maximum cable length between one coil and the connection box MA 125 is 3 m.



# Amplifier for detector coils



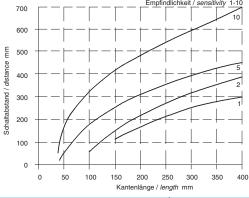
## Series MU

High sensitivity
Automatic adaption
Self monitoring function
Reset function
230 / 115 V AC



Design	MU 3300	
Dimensions	240 200 000 000 000	
ID-No.	P81012	
Туре	MU 3300	
Supply voltage [V]	230 / 115 AC ±10%	
Current consumption [mA]	<60	
Output	Relay / Change over contact	
Switching voltage	250 V AC / 220 V DC	
Switching current	4 A	
Switching power	1000 VA / $60 \text{ W (cos } \phi = 1)$	
Ambient temperature [°C]	-20+60	
Time delay [s]	typ. 60	
EMC class	A	
Protection [EN 60529]	IP 65	
Display	LED-array	
Housing material	Steel	

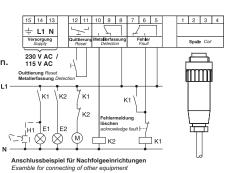
## Sensitivity diagram (steel cube ST 37)



## Connections

Relay "Detection" decays when metal is detected. Metal detection is achnoleged with reset button.

Relay "Fault" decays on fault condition.



Accessories see page 8.07

# Amplifier for detector coils



## Series MDV

Automatic regulation adaption Waterproof IP 67 For detector coil with cable plug



Design		MDV 3172	
Dimensions		100 90 LED B Pot LED	
ID-No.	P81010	P81017	P81011
Туре	MDV 3172 WR2	MDV 3172 WR1	MDV 3172 GR
Supply voltage [V]	230 AC ±10%	115 AC ±10%	24 DC ±10%
Current consumption [mA]	<20 <60 <100		
Output Switching voltage		Relay / Change over contact 250 V AC / 220 V DC	
Switching current		1 A AC / 2 A DC	
Switching power		125 VA / 60 W	
Ambient temperature [°C]		-25+70	
EMC class		A	
Protection [EN 60529]		IP 67	
Display		LED	
Housing material		PBT	
Connection		2 m PVC cable 7x0,5 mm <sup>2</sup>	
Note: The amplifier MDV 3172 has a relay-change over-function. During metal detection, the relay is activated and contact 4-5 is closed (2-5 is open). After switch-on, the contact 5-4 is closed for 2 seconds. This can be used for testing purposes.	MDV  L1(+)  (2)  (5)  (4)  N (-)  (3)		
Accessories	Central s	screw M16x1 (Z00105) is part of	delivery

# Amplifier for detector coils



## Series MDV

Automatic regulation adaption
Waterproof IP 67
For detector coil with cable plug
With sensitivity adjustment knob
Test button



Design	MDV	3220	
Dimensions		6 83	
ID-No.	P81060	P81061	
Туре	MDV 3220 WR2	MDV 3220 GR	
Supply voltage [V]	230 AC ±10%	24 DC ±10%	
Current consumption [mA]	<20	<100	
Output	Relay / Change over contact		
Switching voltage		/ 220 V DC	
Switching current		/ 2 A DC	
Switching power		/60 W	
Ambient temperature [°C]		+70	
EMC class		4	
Protection [EN 60529]	-	67	
Display	•	ED	
Cable diameter [mm]		.10	
Housing material		inium	
Connection		erminals	
	Screw to	on minute	
Note: With the potentiometer it is possible to adjust the sensitivity. The amplifier MDV 3220 has a relay-change over-function. During metal detection, the relay is activa-ted and contact 4-5 is closed (2-5 is open). By pushing the test button it is possible to test the complete function of the MDV 3220.	3   1   4   2   5	3   1   4   2   5	

## **Detector coils**



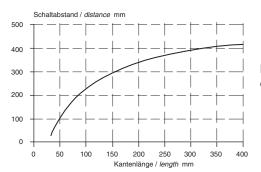
## Series MDS

Designed for outdoor use Rugged construction Substantially made



Design	MDS 3	8065-S	MDS 3	8095-S
Dimensions				
	L1			
Dimensions L1-L2-L3 [mm]	650-700-670 950-1000-970		00-970	
ID-No. Type	<b>P81054</b> MDS 3065-SA	<b>P81055</b> MDS 3065-SB	<b>P81056</b> MDS 3095-SA	<b>P81057</b> MDS 3095-SB
Coil type	A B A B			
Ambient temperature [°C] Protection [EN 60529]	-25+70 IP 67			
Housing material	PBT / Aluminium plate			
Connection	3 m PUR cable with cable plug			

#### Sensitivity diagram (steel cube ST 37)



Maximum sensitivity for detector coil MDS 3065 with MDV

#### Note:

When using two detector coils one coil must be coil type A and the other coil type B. The maximum detection width increases up to 1800 mm (see connection box MA 125, page 8.07).

The standard cable length for the connection cable of the detector coil is 3 m. The extension cable type KS031-DS has two plugs, which can connected at the amplifier and also at the detector coil. The maximum lengths of the extension cable is 50 m.

Coils MDS 3065-S (P81007) and MDS 3095-S (P81009) are replaced by MDS 3065-SA (P81054) or MDS 3095-SA (P81056) respectively. The technical and mechanical specifications are unchanged.

## Accessories



## SUPPLY ISOLATION UNIT NTG 251/255, DTG 24

Туре	ID-No.	Design
NTG 251	P81030	230 V AC
NTG 255	P81032	115 V AC
DTG 24	P81053	24 V DC

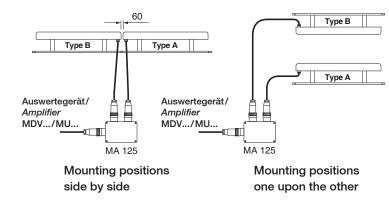
The power supply isolation unit is connected between the power supply and the amplifier MDV... It limits the power supply overvoltage and therefore protects the amplifier against overloading. It is used wherever no overvoltage protection is available, where the power supply takes place via an overhead power transmission network or an unstabilised battery charger, or where high inductive loads, e.g. motors, are directly switched. The power supply isolation unit acts also as an interface filter. The floating changeover output contact is designed to be connected to a power relay. It is not suitable for high loads.

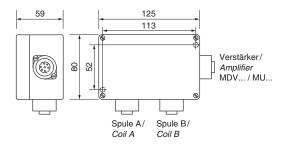


#### **CONNECTION BOX MA 125**

Туре	ID-No.	Design
MA 125	P81058	Connection box

By using connection box type MA 125 two detector coils can operate together with one amplifier MU / MDV.... The maximum cable length between one coil and the connection box MA 125 is 3 m.





Ambient temperature Protection Housing material Connection Mounting size

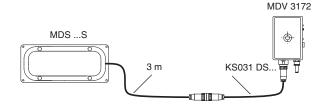
-25 °C...+70 °C IP 67 Aluminium C16 plug-connection 52 x 113 mm

### **EXTENSION CABLES KS031-DS**

Туре	ID-No.	Design
KS031-DS05	P81051	5 m IP 68
KS031-DS10	P81052	10 m IP 68
KS031-DSXX	S	max. 50 m

XX: Special length up to 50 m with plug connectors.

The KS031-DS... double-end cable connects in particular the detector coil with an extension cable (watertight) that has on its opposite end a plug for connecting to the MDV... or MU... amplifiers.



The KS031 special connection cable is specially designed for use with the Series 3000 of metal detectors. Due to its solid construction and resistant polyurethane sheath, it will not generate any disturbances that could initiate an error signal in the amplifier.



## Headquarters **EGE-Elektronik** Spezial-Sensoren GmbH

Ravensberg 34 D-24214 Gettorf Tel. +49 (0) 4346 / 41580 Fax +49 (0) 4346 / 5658

Internet: www.ege-elektronik.com



#### **EGE-Elektronik ApS** Forstallé 79 DK-6200 Aabenraa Tel. +45 70207271 Fax +45 70207272



EGE-Specialsensorer AB Stationsgatan 4 S-51250 Svenljunga Tel. +46 32512060 Fax +46 32512064



Stork AS Brynsveien 100 N-1352 Kolsås Tel. +47 67176400 Fax +47 67176401



Vision Systems OY FI-40101 Jyväskylä Tel. +358 (0)10 322 7100 Fax +358 (0)10 322 7119



#### **Molex France** 18 Parc Burospace F-91571 Bièvres Cedex Tel. +33 2 32 96 04 28 Fax +33 2 32 96 04 21



Cematic-Electric B.V. Spinel 200 NL-3316 LG Dordrecht Telefon +31 74 2433422 Telefax +31 74 2913333



ICM Ital Control Meters Srl Via della Valle 67 I-20048 Carate Brianza (Mi) Tel. +39 0362 8052 00 Fax +39 0362 8052 01



**Bibus Spain, S. L.** Rua do Arroncal, Vial C – Nave 4A ES-36350 Nigran Tel. +34 986 247286 Fax +34 986 209247



**Powelectrics Limited** Unit 12 Ninian Park Ninian Way Tamworth GB-Staffordshire B77 5ES Tel. +44 1827 310666 Fax +44 1827 310999



Bachofen AG CH-8610 Uster Tel. +41 449441111 Fax +41 449441233



VWR International GmbH Graumanngasse 7 A-1150 Wien Tel. +43 1 97 002 - 0 Fax +43 1 97 002 - 600



Countapulse Controls (PTY) LTD. P.O.B. 40393 ZA-2022 Cleveland Tel. +27 116157556 Fax +27 116157513



## HITECH Ltd. 1-35-2 Simouma, Setagaya, JPN-Tokyo 154-0002

Tel. +81 35430 2301 Fax +81 35430 2302



## Colterlec Pty Ltd. Unit 2 106-110 Beaconsfield Street

AUS-Silverwater NSW 2128 Tel. +61 1300 362626 Fax +61 1300 017100



PROTEK TEKNIK ELEKTRIK TIC. SAN. LTD. \$TI. Okçumusa Cad. Kismet Han No: 36/2 P.K. TR-34420 Karaköy-Istanbul Tel. +90 212 237 20 00 Fax +90 212 235 46 09



#### IAC & Associates 2105 Fasan Drive Oldcastle

CDN-Ontario N0R 1L0 Tel. +1 519 7370311 Fax +1 519 7370314 +1 800 711 1900



## Yuden-Tech Co., Ltd. 5F., No. 121, Lide St.,

Taiwan (R.O.C.)
Tel. +886 2 8221 2958
Fax +886 2 8221 2492



## Shanghai Beishidetian

Business Trade Co., Ltd. 4F, No. 88-1, Lane 7039, Zhongchun Rd., Minhang Area Shanghai City Tel. +86 21 54887307 Fax +86 21 54887305



#### CSE-W. Arthur Fischer Ltd.

15 Polaris Place, Greenmount NZ-East Tamaki, Auckland Tel. +64 9 271 3810 Fax +64 9 265 1362



#### KOLEKTOR SISTEH d.o.o.

Šlandrova ulica 10 SI-1231 Ljubljana - Črnuče Sloveniia Tel. +386 1 5636 300

Fax +386 1 7227 930



## Introl Sp. z. o.o. ul. Kościuszki 112

40-519 Katowice Tel. +48 32 789 00 00 Fax +48 32 205 33 77



## Bibus Portugal, LDA

Centro Empresarial AAA Rua Ponte da Pedra, 240 - C4 4470-108 Gueifães - Maia Porto

Tel. +351 22 906 50 50 Fax +351 22 906 50 53



#### Futron Electronics PTE Ltd.

1004 Toa Payoh North #04-08/09/10 Singapore 318995 Tel. +65 6250 2456 Fax +65 6250 6592



### Useong Electrade Co.,

D-1006, Technopark No. 1345, Soha-dong, Gwangmyeong-si Gyeonggi-do, Korea

Tel. +82 (0) 2 2686 7314 Fax +82 (0) 2 2686 7316