

BINDER Product catalog




Perfectly informed all over

The BINDER product world in the catalog and on the Internet

The product catalog gives you a clear and concise overview of every BINDER unit, extras, and service. If you would like to find out more about the BINDER product world and our latest developments, we

give you access to extensive online information about all of our series and models. To access this information, simply click on the special web addresses in the catalog.





Find all details online go2binder.com/en-MKT

Product catalog

Series information:
General information on BINDER product series,
e.g., gozbinder.com/en-MKT

Website

Online data sheets

y go2binder.com/en-MKT115
y go2binder.com/en-MKT240
y go2binder.com/en-MKT720

Model information:

Product information and technical data for individual models,
e.g., gozbinder.com/en-MKT115

>

TIPS AND TRICKS

Benefit from our many years of experience, as demonstrated in our technical papers:

Tips and Tricks: > go2binder.com/en-tips-tricks
Case studies: > go2binder.com/en-case-studies

Tips and tricks:

Here you will find current technical papers and
case studies on BINDER simulation chambers.

BINDER	The company		4
	CO ₂ incubators	Series C CB	11
INCUBATORS	Incubators Avantgarde.Line	Series BD BF	23
> Page 8	Incubators Classic.Line	Series B BD BF	33
	Cooling incubators	Series KT KB	45
LIGHT CHAMBERS	Growth chambers	Series KBW KBWF	57
> Page 54	Constant climate chambers	Series KBF P KBF LQC	69
FREEZERS > Page 80	Ultralow temperature freezers	Series UF V	83
	Drying and heating chambers Avantgarde.Line	Series ED FD FED	93
HEATING CHAMBERS	Drying and heating chambers Classic.Line	Series E ED FD FED FP M	107
> Page 90	Safety drying chambers	Series FDL	127
	Vacuum drying chambers	Series VD VDL	135
CLIMATE CHAMBERS	Constant climate chambers	Series KBF KBF P KBF LQC KMF	147
> Page 144	Dynamic climate chambers	Series MK MKF MKT MKFT	165
	Options & Accessories		184
ACCESSORIES & SERVICES > Page 182	Services		186
	BINDER INDIVIDUAL		188
APPENDIX	Model versions directory		190

BINDER

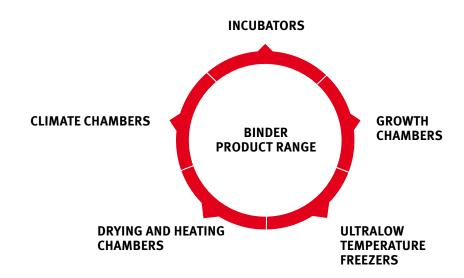
BINDER makes all the difference

Simulation chambers from the leading specialist

BINDER is the largest specialty manufacturer of simulation chambers. Our family company has solely focused on units that meet the most stringent requirements in scientific and industrial laboratories. In doing so, we have made it possible for our customers to simulate biological, chemical, and physical environmental conditions perfectly.

Nearly all respected companies and research facilities rely on BINDER simulation chambers, whether they need them for cell or tissue cultivation, long-term storage, product testing, or material testing. Every year, we supply over 22,000 units to a wide variety of industries. The three red triangles of our brand stand for superior products, the best service, and consulting – which means that we can guarantee the "best conditions for your success".





BINDER product portfolio – for all industries

Series production units and individual solutions - for all circumstances

We know what is important in laboratory practice and fulfill our customer's requirements with excellent products and sophisticated equipment features. Thanks to a wide range of accessories and options, our series production products can be set up in a more specific way for all standard applications. Individual extras from BINDER INDIVIDUAL also make it possible to adapt the series production units to specific laboratory tasks.

The comprehensive BINDER product range provides first-rate coverage of the diverse industry and market requirements.

Application areas:

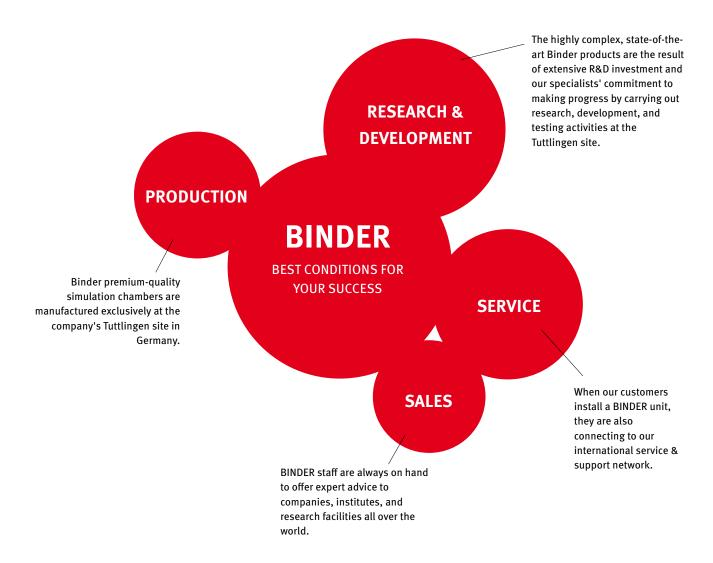
- Automotive
- Biotechnology
- Chemical industry
- Electronics and semiconductor industry
- · Human diagnostics
- In vitro fertilization (IVF)
- Cosmetics industry
- · Aerospace industry
- Food and beverage industry
- Medical research
- Pharmaceuticals

Premium products from a technological leader

Progress through innovations

Our promise to provide you with the "best conditions for your success" also drives us to give our customers exactly what they expect. That's why we at BINDER place great value on research and development – and invest heavily in this area. In the research and development center in Tuttlingen, we are continuously optimizing our simulation chambers and realizing innovative products that benefit

our customers. All of our climate chambers combine groundbreaking new developments, sophisticated, state-of-the-art technologies, premium "made in Germany" quality, and the options of an international sales network and comprehensive service offering.











Around the corner, around the world

Binder quality made in Germany – anywhere in the world

With the four subsidiaries and our international sales partners, we are never far away from global companies, institutes, and research facilities all over the world. In recent years, we have continued to build our international presence and are highly committed to our customers in Asia and America, as well as to our core markets in Europe.

Our BINDER experts support and advise you on-site in everything from choosing your perfect unit and installation, right through to maintenance and reliable technical support.



Headquarters

BINDER GmbH Tuttlingen, Germany

info@binder-world.com www.binder-world.com

Sales and service organizations

BINDER Inc. Bohemia, NY, USA usa@binder-world.com www.binder-world.us

BINDER Asia Pacific (Hong Kong) Ltd. Kowloon, Hong Kong, P.R. China asia@binder-world.com www.binder-world.com Representative Office for CIS Moscow, Russia russia@binder-world.com www.binder-world.ru

BINDER Environmental Testing Equipment (Shanghai) Co., Ltd. Shanghai, P.R. China china@binder-world.com www.binder-world.com

Incubators

CO₂ incubators Incubators Avantgarde.Line Incubators Classic.Line Cooling incubators



ALWAYS THE RIGHT CONDITIONS

Precise adherence to the pre-selected values for temperature, CO_2 , O_2 , as well as reliable reproducibility of growth conditions are the most important requirements for incubators used in scientific laboratories which work with live cultures. BINDER is aware of these requirements and works continuously to provide you with the perfect CO_2 incubators, microbiological incubators, and cooling incubators.

CO ₂ INCUBATORS			Page 11	
	with hot air sterilization	Series C	Page 14	
P	with hot air sterilization and heat sterilizable $\mathrm{CO_2}$ sensor	Series CB	Page 17	
NCUBATORS AVANTGAR	RDE.LINE		Page 23	
100	with natural convection	Series BD	Page 26	
	with forced convection	Series BF	Page 28	
INCUBATORS CLASSIC.L		Series B	Page 33	
INCUBATORS CLASSIC.L	With mechanical adjustment with natural convection	Series B Series BD	Page 36	
INCUBATORS CLASSIC.L	with mechanical adjustment			
	with mechanical adjustment with natural convection	Series BD	Page 36 Page 38	
INCUBATORS CLASSIC.L COOLING INCUBATORS	with mechanical adjustment with natural convection	Series BD	Page 36 Page 38 Page 40	



CO₂ incubators

Series C	Page 14
Series CB	Page 17
Options and Accessories	Page 20

Every CO_2 incubator from BINDER guarantees optimum, reproducible growth conditions for cell cultures. The proven APT.lineTM air jacket system and Permadry technology eliminate the risk of condensation. Thanks to 180 °C hot-air sterilization, bacteria and spores are eliminated.

The unique, seamless deep-drawn inner chamber without built-in obstructions makes cleaning very simple. These are important advantages for uniformly good cell and tissue cultivation, which BINDER Series C and CB CO_2 incubators offer as standard.

PRODUCT SELECTION ${\rm CO_2}$ INCUBATORS

Features	C → Page 14	CB → Page 17
Model		
Model 60	-	٠
Model 160	-	•
Model 170	•	-
Model 220	-	•
General data		
Temperature range 7 °C above ambient tempera- ture to [°C]	50	60
Humidity range [% RH]		9095
Ethernet interface	-	•
USB interface	-	•
Plug-in system	Wire frame	Flanges
Humidification system	Water pan	Double shell
CO ₂ sensor	IR, plug in	IR, can be sterilized
Controller and timer functions		
Controller display	LED	LCD color display
Class 3.1 independent temperature safety device	•	•
Temperature alarm, acoustic	•	•
Temperature alarm, visual	•	•

 $[\]bullet {\sf Standard\ equipment} \\$

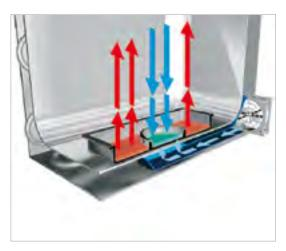
ADVANTAGES AT A GLANCE



MINIMAL RISK OF CONTAMINATION

Series C, CB

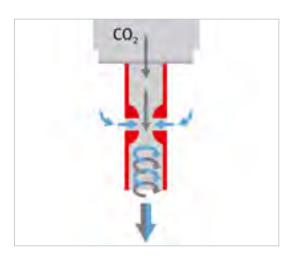
With 180 °C hot-air sterilization, complete sterilization of the entire interior is available at the push of a button. In the CB series, the ${\rm CO_2}$ sensor is also sterilized.



PATENTED HUMIDITY MANAGEMENT

Series CB

Active humidity management provide high humidity values of 90% to 95% RH with minimal evaporation. The PERMADRY™ double wall humidity system ensures dry interior walls.



OPTIMUM CELL GROWTH

Series C, CB

Stable pH values are attained with drift-free CO₂ sensor technology and homogeneous CO₂ distribution using the BINDER gas mixing head according to the Venturi principle.



THE "LESS IS MORE" INTERIOR CONCEPT

Series CB

Our interior ensure quick and easy cleaning due to the deep-drawn inner chamber created from a single piece of stainless steel without built-in obstructions. No consumables are required.

Series C | with hot air sterilization

Series C incubators are suitable for routine cell cultivation applications: They are free from contamination due to 180 $^{\circ}$ C hot-air sterilization and reliable pH stability thanks to the drift-free infrared CO₂ measurement system.





C 170 model

MAIN FEATURES

- Temperature range: room temperature plus 7 °C to 50 °C
- Humidity range: up to 95 % RH
- Auto-sterilization with hot air at 180 °C
- Humidification system with condensation protection
- CO₂ gas-mixing jet with Venturi effect

- CO₂ sensor with infrared technology
- Display with 3-digit, 7-segment LEDs
- Door hinged right or left
- Tightly-sealed inner door made of tempered safety glass
- Seamless, deep-drawn inner stainless steel chamber

AVAILABLE SIZES

Model	Interior volume [L]	Online data sheets	
C 170	168	go2binder.com/en-C170	



TECHNICAL DATA

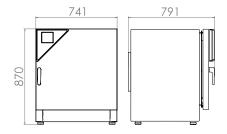
Description	C 170
Measures - Outer dimensions	
Width net [mm]	740
Height net [mm]	870
Depth net [mm]	715
Measures - Internal Dimensions	
Width [mm]	560
Height [mm]	600
Depth [mm]	500
Measures	
Interior volume [L]	168
Net weight of the unit (empty) [kg]	110
Load per rack [kg]	10
Performance Data Temperature	
Temperature range 7 °C above ambient temperature to [°C]	50
Temperature variation at 37 °C [± K]	0.3
Temperature fluctuation [± K]	0.1
Recovery time after 30 seconds door open at 5 Vol% CO ₂ [min]	7
Recovery time after 30 seconds door open at 37 °C [min]	6
Performance Data Climate	
Humidity range [% RH]	9095
Gas Data - CO ₂ -Data	
CO ₂ range [Vol% CO ₂]	020
CO ₂ measurement	IR
Electrical data	
Nominal power (Version 120 V) [kW]	1.1
Nominal power (Version 230 V) [kW]	1.1
Fixtures	
Number of shelves (std./max.)	3/8

ORDERING INFORMATION [Art. No.]
Further details: Go to www.binder-world.com > Search > Enter Article Number

Voltage	Option model	C 170
230 V 1~ 50/60 Hz	Door hinged right	9040-0112
	Door hinged left	9040-0115
120 V 1~ 60 Hz	Door hinged right	9040-0113
	Door hinged left	9040-0116

DIMENSIONS INCL. FITTINGS AND CONNECTIONS [MM]

C 170



Series CB | with hot air sterilization and heat sterilizable CO₂ sensor

The BINDER CB series CO_2 incubator is the premium class among the CO_2 incubators. It is suitable for all sensitive incubation applications and ensures optimal cell growth. A BINDER CB series CO_2 incubator can perform complex cultivation experiments as well as specific environmental conditions.





CB 160 model

MAIN FEATURES

- Temperature range: room temperature plus 7 °C to 60 °C
- Humidity range: up to 95% RH
- Auto-sterilization with hot air at 180 °C
- Double-pan humidification system with condensation protection
- CO₂ gas-mixing jet with Venturi effect

- Hot-air sterilizable CO₂ sensor with infrared technology
- Display via color LCD monitor
- Lockable door handle
- Tightly-sealed inner door made of tempered safety glass
- Seamless, deep-drawn inner stainless steel chamber

AVAILABLE SIZES

Model Interior Online data sheets volume [L]		Online data sheets
CB 60	53	go2binder.com/en-CB60
CB 160	150	go2binder.com/en-CB160
CB 220	210	go2binder.com/en-CB220



TIPS & TRICKS

Benefit from our many years of experience, as demonstrated in our technical papers:

Tips & Tricks: > go2binder.com/en-tips-tricks
Case Studies: > go2binder.com/en-case-studies

TECHNICAL DATA

Description	CB 60	CB 160	CB 220
Measures - Outer dimensions			
Width net [mm]	580	680	740
Height net [mm]	720	920	1070
Depth net [mm]	545	715	715
Measures - Internal Dimensions			
Width [mm]	400	500	560
Height [mm]	400	600	750
Depth [mm]	330	500	500
Measures			
Interior volume [L]	53	150	210
Net weight of the unit (empty) [kg]	68	110	132
permitted load [kg]	30	30	30
Load per rack [kg]	10	10	10
Performance Data Temperature			
Temperature range 7 °C above ambient temperature to [°C]	60	60	60
Temperature variation at 37 °C [± K]	0.3	0.3	0.4
Temperature fluctuation at 37 °C [± K]	0.1	0.1	0.1
Recovery time after 30 seconds door open at 5 Vol% CO ₂ [min]	5	5	5
Recovery time after 30 seconds door open at 37 °C [min]	4	5	5
Performance Data Climate			
Humidity range [% RH]	9095	9095	9095
Gas Data - CO ₂ -Data			
CO ₂ range [Vol% CO ₂]	020	020	020
CO ₂ measurement	IR	IR	IR
Electrical data			
Nominal power (Version 120 V) [kW]	1	1.3	1.5
Nominal power (Version 230 V) [kW]	1	1.3	1.5
Fixtures			
Number of shelves (std./max.)	2/3	3/6	3/8

ORDERING INFORMATION [Art. No.]

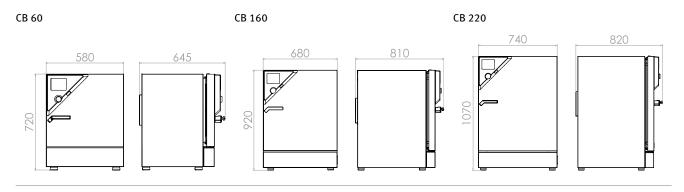
 $\textbf{Further details:} \ \mathsf{Go} \ \mathsf{to} \ \mathsf{www.binder-world.com} \ \mathsf{\gt{Search}} \ \mathsf{\gt{Enter}} \ \mathsf{Article} \ \mathsf{Number}$

Voltage	Option model	CB 60	CB 160	CB 220
	Standard	9040-0088	9040-0092	9040-0096
200240 V 1~ 50/60 Hz	with 4x divided inner door	9040-0104	9040-0100	-
	with O ₂ control	9040-0090	9040-0094	9040-0098
	with O ₂ control and with 4x divided inner door	9040-0106	9040-0102	-
	with 6x divided inner door	=	-	9040-0108
	with O ₂ control and with 6x divided inner door	_	-	9040-0110

Option model	CB 60	CB 160	CB 220
Standard	9040-0089	9040-0093	9040-0097
with 4x divided inner door	9040-0105	9040-0101	_
with O ₂ control	9040-0091	9040-0095	9040-0099
with O ₂ control and with 4x divided inner door	9040-0107	9040-0103	_
with 6x divided inner door	-	-	9040-0109
with O ₂ control and with 6x divided inner door	_	_	9040-0111
	Standard with 4x divided inner door with O ₂ control with O ₂ control and with 4x divided inner door with 6x divided inner door	Standard 9040-0089 with 4x divided inner door 9040-0105 with O ₂ control 9040-0091 with O ₂ control and with 4x divided inner door 9040-0107 with 6x divided inner door –	Standard 9040-0089 9040-0093 with 4x divided inner door 9040-0105 9040-0101 with O2 control 9040-0091 9040-0095 with O2 control and with 4x divided inner door 9040-0107 9040-0103 with 6x divided inner door - -

[▶] You will find a selction of options, accessories and services suitable for each product on page 20

DIMENSIONS INCL. FITTINGS AND CONNECTIONS [MM]



EXCERPT FROM OPTIONS AND ACCESSORIES

Stacking adapters support the safe positioning and stacking of BINDER $\mathrm{CO_2}$ incubators. Series C, CB
External, Binder Gas Supply Service, for connecting 2 gas tanks, with audible and visual alarms, as well as zero-voltage alarm output. Series C, CB
Split glass doors and special corresponding shelf racks make it possible to divide the space for different experiments. The interior chamber atmosphere remains stable. Series CB
For hyperoxic conditions from 0.2% $\rm O_2$ or for hyperoxic conditions up to 95% $\rm O_2$. Series CB
You can access our installation, maintenance, calibration, validation, or warranty services by taking out a Maintenance Service Agreement or by simply getting in touch when you need us. More information is available in the accessories and services chapter. Series C, CB
Using a BINDER series production product as a basis, we develop individual solutions as a single unit or in small batches. All products are tested, certified, and supplied with a full functional guarantee and warranty. More information is available in the accessories and services chapter. Series C, CB

[►] All extras online go2binder.com/en-options







CO2 gas tank changer



Multiple-split inner door



CB with oxygen control



Incubators Avantgarde.Line

Series BD	Page 26
Series BF	Page 28
Options and Accessories	Page 30

The completely redesigned Avantgarde. Line incubators with natural convection or forced convection are now the perfect solution when it comes to meeting growth and incubation requirements. With their exceptional efficiency and perfect temperature accuracy thanks to the very latest APT. line™ technology, this new generation of incubators has real appeal.

PRODUCT SELECTION INCUBATORS AVANTGARDE.LINE

Features	BD > Page 26	BF > Page 28
Model		
Model 56	•	•
Model 115	•	•
Model 260	•	•
General data		
Temperature range 5 °C above ambient temperature to [°C]	100	-
Temperature range 7-8 °C above ambient temperature to [°C]	-	100
USB interface	•	•
Natural convection	•	-
Forced convection	-	•
Controller and timer functions		
Controller display		LCD
Ramp function	•	•
Time delayed OFF	•	•
Time delayed ON	-	•
Temperature dependent delayed OFF	-	•
Adjustable fan speed	-	•
Class 3.1 independent temperature safety device	•	•
Temperature alarm, visual	•	•
6. 1.1		

 $[\]bullet Standard\ equipment$

ADVANTAGES AT A GLANCE



EASY DATA LOGGING

Series BD, BF

A USB connector comes standard.



EXCELLENT ENERGY EFFICIENCY AND LOW INSTALLATION REQUIREMENTS

Series BD, BF

Low heat dissipation and an optimized heating system make the unit energy efficient.



EASY, INTUITIVE HANDLING

Series BD, BF

The state-of-the-art controller is equipped with an easy-to-read alphanumeric display with various functions facilitating dialog with the unit and the readability of data.



COMPLETELY HOMOGENEOUS TEMPERATURE DISTRIBUTION

Series BF

This feature provides excellent spatial and temporal temperature accuracy with the all-new generation of APT. line $^{\text{TM}}$ technology.

Series BD | with natural convection

The BD Avantgarde. Line series is specially designed for gentle incubation of organisms, as well as conditioning of heat-sensitive media. The new design of the units and the homogeneous temperature distribution ensure the very best results.





BD 56 model

MAIN FEATURES

- Temperature range: ambient temperature plus 5 °C to 100 °C
- High temperature accuracy thanks to APT.line™ technology
- Natural convection
- Controller with LCD display
- Electromechanical control of the exhaust air flap
- Inner door made of tempered safety glass

- 2 chrome-plated racks
- Units up to 115 L are stackable
- Class 3.1 integrated independent temperature safety device (DIN 12880) with visual alarm
- Ergonomic handle design

AVAILABLE SIZES

Model	Interior volume [L]	Online data sheets
D 56	57	> go2binder.com/en-BD56
D 115	112	ogo2binder.com/en-BD115
D 260	253	> go2binder.com/en-BD260

[▶] Other Classic.Line models > page 33



Benefit from our many years of experience, as demonstrated in our technical papers:

Tips & Tricks: > go2binder.com/en-tips-tricks
Case Studies: > go2binder.com/en-case-studies



TECHNICAL DATA

Description	BD 56	BD 115	BD 260		
Measures - Outer dimensions	Measures - Outer dimensions				
Width net [mm]	560	710	810		
Height net [mm]	625	735	965		
Depth net [mm]	565	605	760		
Measures - Internal Dimensions					
Width [mm]	360	510	610		
Height [mm]	420	530	760		
Depth [mm]	380	420	545		
Measures					
Interior volume [L]	57	112	253		
Net weight of the unit (empty) [kg]	39	54	85		
permitted load [kg]	70	150	270		
Load per rack [kg]	30	30	40		
Performance Data Temperature					
Temperature range 5 °C above ambient temperature to [°C]	100	100	100		
Temperature variation at 37 °C [± K]	0.4	0.4	0.4		
Temperature fluctuation at 37 °C [± K]	0.2	0.1	0.2		
Heating-up time to 37 °C [min]	45	55	65		
Recovery time after 30 seconds door open at 37 °C [min]	16	16	19		
Electrical data					
Nominal power (Version 120 V) [kW]	0.3	0.35	0.95		
Nominal power (Version 230 V) [kW]	0.3	0.35	0.85		
Fixtures					
Number of shelves (std./max.)	2/4	2/5	2/8		

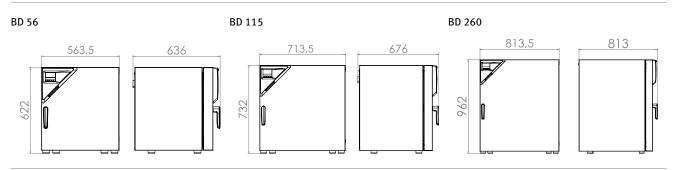
ORDERING INFORMATION [Art. No.]

Further details: Go to www.binder-world.com > Search > Enter Article Number

Voltage	Option model	BD 56	BD 115	BD 260
230 V 1~ 50/60 Hz	Standard	9010-0323	9010-0325	9010-0329
120 V 1~ 50/60 Hz	Standard	9010-0324	9010-0326	9010-0330

[▶] You will find a selction of options, accessories and services suitable for each product on page 30

DIMENSIONS INCL. FITTINGS AND CONNECTIONS [MM]



Series BF | with forced convection

The BINDER incubator of the BF Avantgarde. Line series with forced convection is suitable for all gentle incubation applications, particularly under a full load and large batch throughputs. This incubator is extremely homogeneous and has quick recovery times.





BF 115 model

MAIN FEATURES

- Temperature range (model 56 | 260): ambient temperature plus 7 °C to 100 °C
- Temperature range (model 115): ambient temperature plus 8 °C to 100 °C
- High temperature accuracy thanks to APT.line™ technology
- Forced convection
- Controller with LCD display

- Electromechanical control of the exhaust air flap
- Inner door made of tempered safety glass
- 2 chrome-plated racks
- Units up to 115 L are stackable
- Class 3.1 integrated independent temperature safety device (DIN 12880) with visual alarm

AVAILABLE SIZES

Model	Interior volume [L]	Online data sheets
BF 56	59	go2binder.com/en-BF56
BF 115	114	go2binder.com/en-BF115
BF 260	257	> go2binder.com/en-BF260

[▶] Other Classic.Line models > page 33



Benefit from our many years of experience, as demonstrated in our technical papers:

Tips & Tricks: > go2binder.com/en-tips-tricks
Case Studies: > go2binder.com/en-case-studies



TECHNICAL DATA

Description	BF 56	BF 115	BF 260		
Measures - Outer dimensions	Measures - Outer dimensions				
Width net [mm]	560	710	810		
Height net [mm]	625	735	965		
Depth net [mm]	565	605	760		
Measures - Internal Dimensions					
Width [mm]	400	550	650		
Height [mm]	440	550	780		
Depth [mm]	340	380	510		
Measures					
Interior volume [L]	59	114	257		
Net weight of the unit (empty) [kg]	39	54	85		
permitted load [kg]	70	150	270		
Load per rack [kg]	30	30	40		
Performance Data Temperature					
Temperature range 7-8 °C above ambient temperature to [°C]	100	100	100		
Temperature variation at 37 °C [± K]	0.3	0.3	0.3		
Temperature fluctuation at 37 °C [± K]	0.1	0.1	0.1		
Heating-up time to 37 °C [min]	8	8	8		
Recovery time after 30 seconds door open at 37 °C [min]	3	4	4		
Electrical data					
Nominal power (Version 120 V) [kW]	0.4	0.4	1		
Nominal power (Version 230 V) [kW]	0.4	0.4	0.9		
Fixtures					
Number of shelves (std./max.)	2/4	2/5	2/8		

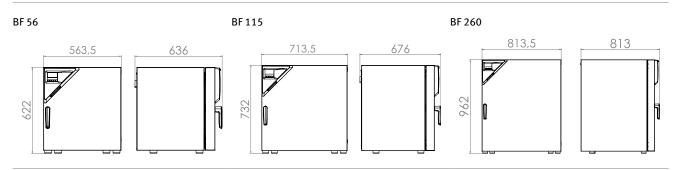
ORDERING INFORMATION [Art. No.]

Further details: Go to www.binder-world.com > Search > Enter Article Number

Voltage	Option model	BF 56	BF 115	BF 260
230 V 1~ 50/60 Hz	Standard	9010-0313	9010-0315	9010-0319
120 V 1~ 60 Hz	Standard	9010-0314	9010-0316	9010-0320

[▶] You will find a selction of options, accessories and services suitable for each product on page 30

DIMENSIONS INCL. FITTINGS AND CONNECTIONS [MM]



EXCERPT FROM OPTIONS AND ACCESSORIES

Access port with silicone plug	For introducing external measuring instruments. Large selection of different diameters and positions (left, right, or top) Series BD, BF
Interior socket	Waterproof, switched flush-mounting box (CA3GD) for nominal voltage in unit interior, coverable, with cover and corresponding plug (nominal voltage; max. 500 W; max. 90 °C; protection class IP67)
	Series BD, BF
Door lock	Lockable door handle prevents unauthorized access. Series BD, BF
Shelf racks	Perforated shelves or shelf racks, chrome-plated or made from stainless steel. Series BD, BF
Data Logger Kit T	Independent temperature data logging. The tailored product solution contains helpful accessories From the magnetic mounting of the data logger to the BINDER unit and securing sensor cable for accurate readings.
	Series BD, BF
Services	You can access our installation, maintenance, calibration, validation, or warranty services by taking out a Maintenance Service Agreement or by simply getting in touch when you need us. More information is available in the accessories and services chapter. Series BD, BF
BINDER INDIVIDUAL	Using a BINDER series production product as a basis, we develop individual solutions as a single unit or in small batches. All products are tested, certified, and supplied with a full functional guarantee and warranty. More information is available in the accessories and services chapter. Series BD, BF



► All extras online go2binder.com/en-options

Access port with silicone plug



 $Shaker\ operation\ in\ the\ chamber$



Door lock



Shelf



Incubators Classic.Line

Series B	Page 36
Series BD	Page 38
Series BF	Page 40
Options and Accessories	Page 42

An incubator from BINDER is the perfect solution for stable incubation processes. With their excellent technical profiles, a BINDER incubator produces reliable incubation of microbiological cultures and guarantee reproducible results in every routine test in the laboratory – even under high batch throughputs in long-term operation.

A BD Series incubator functions with natural convection; in a BF Series incubator, convection ensures rapid temperature equalization and quick recovery times.

PRODUCT SELECTION INCUBATORS CLASSIC.LINE

Features	B → Page 36	BD → Page 38	BF → Page 40
Model			
Model 23	-	•	-
Model 28	•	-	-
Model 400	-	•	•
Model 720	-	•	•
General data			
Temperature range [°C]	3070	-	-
Temperature range 5 °C above ambient temperature to [°C]	-	100	100
RS 422 interface	-	•	•
Natural convection	•	•	-
Forced convection	-	-	•
Controller and timer functions			
Controller display	Analog	LED	LED
Ramp function	-	•	•
Time delayed OFF	-	•	•
Time delayed ON	-	-	•
Temperature dependent delayed OFF	-	-	•
Adjustable fan speed	-	-	•
Class 3.1 independent temperature safety device		•	•
Temperature alarm, visual	-	•	•

[•]Standard equipment

ADVANTAGES AT A GLANCE



CONVENIENT WORK ENVIRONMENT

Series B, BD, BF

The BINDER interior concept of less is more, highlights rack with tilt protection, no permanent fixtures and stainless-steel inner chamber.



RELIABLE DECONTAMINATION

Series BD, BF

Decontamination is provided by our disinfection routine at 100° C.



HOMOGENEOUS TEMPERATURE CONDITIONS WITH NATURAL CONVECTION

Series BD

Gentle temperature distribution provided by the APT. line $^{\text{TM}}$ preheating chamber technology.



HOMOGENEOUS TEMPERATURE CONDITIONS WITH FORCED CONVECTION

Series BF

Long-term operational stability even under full load from the APT.line TM preheating chamber technology.

Series B | with mechanical adjustment

With the B series incubator, you get a reliable and powerful unit in a solid configuration at a very attractive price.





B 28 model

MAIN FEATURES

- Temperature range: 30 °C to 70 °C
- Hydro-mechanical thermostat

- Inner door made of tempered safety glass
- 2 chrome-plated racks

AVAILABLE SIZES

Model	Interior volume [L]	Online data sheets
B 28	28	> go2binder.com/en-B28



Description	B 28
Measures - Outer dimensions	
Width net [mm]	580
Height net [mm]	405
Depth net [mm]	425
Measures - Internal Dimensions	
Width [mm]	400
Height [mm]	280
Depth [mm]	250
Measures	
Interior volume [L]	28
Net weight of the unit (empty) [kg]	23
permitted load [kg]	25
Load per rack [kg]	10
Performance Data Temperature	
Temperature range [°C]	3070
Temperature variation at 37 °C [± K]	1.5
Temperature fluctuation at 37 °C [± K]	1
Heating-up time to 37 °C [min]	95
Electrical data	
Nominal power (Version 120 V) [kW]	0.25
Nominal power (Version 230 V) [kW]	0.25
Fixtures	
Number of shelves (std./max.)	2/4

ORDERING INFORMATION [Art. No.]

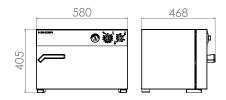
Further details: Go to www.binder-world.com > Search > Enter Article Number

Option model	B 28
Standard	9010-0002
with TB class 1	9010-0004
Standard	9010-0067
_	Standard with TB class 1

[▶] You will find a selction of options, accessories and services suitable for each product on page 42

DIMENSIONS INCL. FITTINGS AND CONNECTIONS [MM]

B 28



Series BD | with natural convection

The BINDER incubator of the BD series with natural convection is the specialist in long-term and stable continuous operation. This incubator is specially designed for gentle incubation of organisms, as well as conditioning of heat-sensitive media or microbiological heating.





BD 400 model

MAIN FEATURES

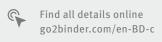
- Temperature range: room temperature plus 5 °C to 100 °C
- APT.line™ preheating chamber technology
- natural convection
- · Adjustable exhaust air flap
- Controller with timer functions
- Inner door made of tempered safety glass

- 2 chrome-plated racks
- Units up to 115 liters are stackable
- Class 3.1 independent temperature safety device (DIN 12880) with visual temperature alarm
- Computer interface: RS 422

AVAILABLE SIZES

Model	Interior volume [L]	Online data sheets
BD 23	20	> go2binder.com/en-BD23
BD 400	400	> go2binder.com/en-BD400
BD 720	720	> go2binder.com/en-BD720

▶ Other Avantgarde.Line models > page 23



Description	BD 23	BD 400	BD 720
Measures - Outer dimensions			
Width net [mm]	435	1235	1235
Height net [mm]	495	1025	1530
Depth net [mm]	520	765	865
Measures - Internal Dimensions			
Width [mm]	222	1000	1000
Height [mm]	330	800	1200
Depth [mm]	277	500	600
Measures			
Interior volume [L]	20	400	720
Net weight of the unit (empty) [kg]	27	135	191
permitted load [kg]	25	90	120
Load per rack [kg]	12	35	45
Performance Data Temperature			
Temperature range 5 °C above ambient temperature to [°C]	100	100	100
Temperature variation at 37 °C [± K]	0.5	0.5	0.5
Temperature fluctuation at 37 °C [± K]	0.2	0.1	0.1
Heating-up time to 37 °C [min]	59	120	110
Recovery time after 30 seconds door open at 37 °C [min]	20	10	15
Electrical data			
Nominal power (Version 120 V) [kW]	0.2	1.25	0.2
Nominal power (Version 230 V) [kW]	0.2	1.25	0.2
Fixtures			
Number of shelves (std./max.)	2/4	2/9	2/15

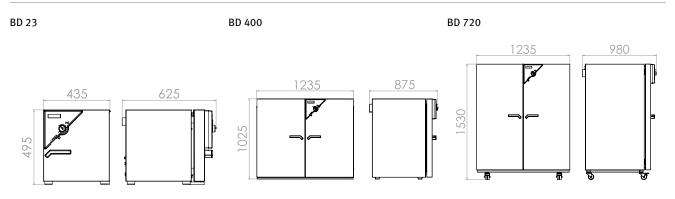
ORDERING INFORMATION [Art. No.]

Further details: Go to www.binder-world.com > Search > Enter Article Number

Voltage	Option model	BD 23	BD 400	BD 720
230 V 1~ 50/60 Hz	Standard	9010-0187	9010-0073	9010-0074
120 V 1~ 60 Hz	Standard	9010-0189	9010-0176	9010-0177

 $[\]blacktriangleright$ You will find a selction of options, accessories and services suitable for each product on page 42

DIMENSIONS INCL. FITTINGS AND CONNECTIONS [MM]



Series BF | with forced convection

The BINDER incubator of the BF series with mechanical convection is suitable for all gentle incubation applications, particularly under a full load and large batch throughputs. This incubator is extremely homogeneous and has quick recovery times.





BF 400 model

MAIN FEATURES

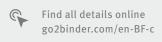
- Temperature range: room temperature plus 5 °C to 100 °C
- APT.line™ preheating chamber technology
- Adjustable fan speed
- Adjustable exhaust air flap
- Controller with timer functions
- Inner door made of tempered safety glass

- 2 chrome-plated racks
- Units up to 115 liters are stackable
- Class 3.1 independent temperature safety device (DIN 12880) with visual temperature alarm
- Computer interface: RS 422

AVAILABLE SIZES

Model	Interior volume [L]	Online data sheets
BF 400	400	go2binder.com/en-BF400
BF 720	720	> go2binder.com/en-BF720

▶ Other Avantgarde.Line models > page 23



Description	BF 400	BF 720
Measures - Outer dimensions		
Width net [mm]	1235	1235
Height net [mm]	1025	1530
Depth net [mm]	765	865
Measures - Internal Dimensions		
Width [mm]	1000	1000
Height [mm]	800	1200
Depth [mm]	500	600
Measures		
Interior volume [L]	400	720
Net weight of the unit (empty) [kg]	145	180
permitted load [kg]	90	120
Load per rack [kg]	35	45
Performance Data Temperature		
Temperature range 5 °C above ambient temperature to [°C]	100	100
Temperature variation at 37 °C [± K]	0.4	0.4
Temperature fluctuation at 37 °C [± K]	0.1	0.1
Heating-up time to 37 °C [min]	12	17
Recovery time after 30 seconds door open at 37 °C [min]	5	4
Electrical data		
Nominal power (Version 120 V) [kW]	0.85	1.25
Nominal power (Version 230 V) [kW]	0.85	1.25
Fixtures		
Number of shelves (std./max.)	2/9	2/15

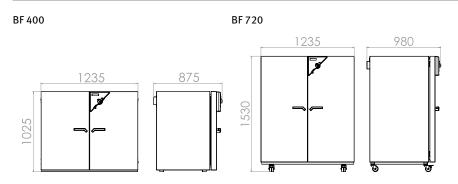
ORDERING INFORMATION [Art. No.]

Further details: Go to www.binder-world.com > Search > Enter Article Number

Voltage	Option model	BF 400	BF 720
230 V 1~ 50/60 Hz	Standard	9010-0241	9010-0243
120 V 1~ 60 Hz	Standard	9010-0242	9010-0244

[▶] You will find a selction of options, accessories and services suitable for each product on page 42

DIMENSIONS INCL. FITTINGS AND CONNECTIONS [MM]



EXCERPT FROM OPTIONS AND ACCESSORIES

Access port with silicone plug	For introducing external measuring instruments. Large selection of different diameters and positions (left, right, or top) Series BD, BF
Interior socket	Waterproof, switched flush-mounting box (CA3GD) for nominal voltage in unit interior, coverable, with cover and corresponding plug (nominal voltage; max. 500 W; max. 90 °C; protection class IP67) Series BD, BF
Door lock	Lockable door handle prevents unauthorized access. Series BD, BF
Shelf racks	Perforated shelves or shelf racks, chrome-plated or made from stainless steel. Series B, BD, BF
Services	You can access our installation, maintenance, calibration, validation, or warranty services by taking out a Maintenance Service Agreement or by simply getting in touch when you need us. More information is available in the accessories and services chapter. Series B, BD, BF
BINDER INDIVIDUAL	Using a BINDER series production product as a basis, we develop individual solutions as a single unit or in small batches. All products are tested, certified, and supplied with a full functional guarantee and warranty. More information is available in the accessories and services chapter. Series B, BD, BF

[►] All extras online go2binder.com/en-options



Access port with silicone plug



 $Shaker\ operation\ in\ the\ chamber$



Door lock



Shelf



Cooling incubators

Series KT	Page 48
Series KB	Page 50
Options and Accessories	Page 53

BINDER cooling incubators are gentle on samples and provide high-quality performance. Every KB Series cooling incubator thus makes safe, reproducible incubation possible, even at high ambient temperatures. Together with the efficient weekly program function, a cooling incubator from BINDER is truly versatile in laboratory work with microorganisms. The KT Series combines exceptional performance with low energy consumption. Additionally, every BINDER cooling incubator offers true added value with its exemplary environmental sustainability.

PRODUCT SELECTION COOLING INCUBATORS

Features	KT > Page 48	KB > Page 50
Model		
Model 23	-	•
Model 53	•	•
Model 115	•	•
Model 170	•	-
Model 240	-	•
Model 400	-	•
Model 720	-	•
General data		
Temperature range [°C]	4100	-5100
Ethernet interface	•	-
RS 422 interface	-	•
USB interface	•	-
Cooling technology	Thermoelectric cooling	Compressor
Controller and timer functions		
Controller display	LCD	LED/LCD
Programming option	•	•
Weekly program function	•	•
Adjustable fan speed	•	•
Real-time clock	•	•
Class 1 temperature safety device	•	•
Class 3.1 independent temperature safety device	•	•
Temperature alarm, acoustic	•	•
Temperature alarm, visual	•	•
Standard equipment		

 $[\]bullet Standard\ equipment$

ADVANTAGES AT A GLANCE



HOMOGENEOUS TEMPERATURE DISTRIBUTION

Series KT, KB

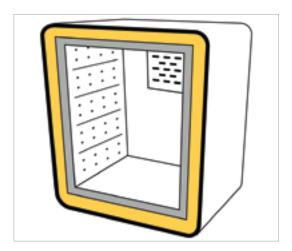
BINDER APT.line™ preheating chamber technology ensures long-term operational stability even under full load.



EASY DECONTAMINATION

Series KT, KB

The disinfection routine at 100 °C and high quality stainless-steel inner chamber makes it easy to clean.



EXTREMELY ROBUST AND LONG-LASTING QUALITY

Series KT

HIT insulation provides a layer of foam between the boiler and the housing. This guarantees maximum stability and particle-free thermal insulation with no thermal bridges.



FLEXIBLE, MIXED STACKING OPTIONS

Series KT

Both units have identical footprints in sizes KT 115 and KT 170

Series KT | with thermoelectric cooling

The KT series combines outstanding performance with impressive energy efficiency and environmental friendliness. The cooled incubators of the KT series are state-of-the-art in application and protect the samples.





KT 115 model

MAIN FEATURES

- Temperature range: 4 °C to 100 °C
- APT.line™ preheating chamber technology
- Adjustable fan speed
- Electric cooling with Peltier module
- Controller with time-segment and real-time programming
- Display via LCD monitor
- Input via pushbutton/rotary knob
- Inner door made of tempered safety glass
- 2 stainless steel racks
- Units up to 115 liters are stackable

AVAILABLE SIZES

Model	Interior volume [L]	Online data sheets
KT 53	53	po2binder.com/en-KT53
KT 115	102	po2binder.com/en-KT115
KT 170	163	po2binder.com/en-KT170



Benefit from our many years of experience, as demonstrated in our technical papers:

Tips & Tricks: > go2binder.com/en-tips-tricks
Case Studies: > go2binder.com/en-case-studies



Description	KT 53	KT 115	KT 170
Measures - Outer dimensions			
Width net [mm]	660	860	860
Height net [mm]	635	715	1025
Depth net [mm]	630	655	655
Measures - Internal Dimensions			
Width [mm]	400	600	600
Height [mm]	400	455	765
Depth [mm]	334	355	355
Measures			
Interior volume [L]	53	102	163
Net weight of the unit (empty) [kg]	63	83	102
permitted load [kg]	40	100	120
Load per rack [kg]	15	30	30
Performance Data Temperature			
Temperature range [°C]	4100	4100	4100
Temperature variation at 37 °C [± K]	0.3	0.3	0.4
Temperature fluctuation [± K]	0.1	0.1	0.1
Recovery time after 30 seconds door open at 37 °C [min]	2	3	3
Electrical data			
Nominal power (Version 120 V) [kW]	0.4	0.7	0.8
Nominal power (Version 230 V) [kW]	0.4	0.7	0.8
Fixtures			
Number of shelves (std./max.)	2/5	2/6	2/10

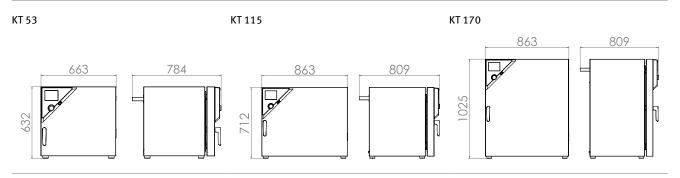
ORDERING INFORMATION [Art. No.]

Further details: Go to www.binder-world.com > Search > Enter Article Number

Voltage	Option model	KT 53	KT 115	KT 170
200240 V 1~ 50/60 Hz	Standard	9020-0311	9020-0313	9020-0289
100120 V 1~ 50/60 Hz	Standard	9020-0312	9020-0314	9020-0310

 $[\]blacktriangleright$ You will find a selction of options, accessories and services suitable for each product on page 53

DIMENSIONS INCL. FITTINGS AND CONNECTIONS [MM]



Series KB | with compressor technology

The most versatile among the cooled incubators for microorganisms: The BINDER KB series cooled incubator controls temperature ranges of -5 °C to 100 °C. With its comprehensive program functions, this cooled incubator offers a wide range of capabilities and delivers reproducible test results.





KB 53 model

MAIN FEATURES

- Temperature range (Model 23): 0 °C to 100 °C
- Temperature range (Models 53, 115, 240, 400, 720): -5 °C to 100 °C
- APT.line[™] preheating chamber technology
- Cooling with compressor cooling unit

- Door heating system from 240 liters
- Adjustable fan speed
- Controller with time-segment and real-time programming
- Elapsed time indicator
- Inner door made of tempered safety glass
- 2 stainless steel racks

AVAILABLE SIZES

Model	Interior volume [L]	Online data sheets
IB 23	20	→ go2binder.com/en-KB23
(B 53	53	ogo2binder.com/en-KB53
В 115	115	ogo2binder.com/en-KB115
3 240	247	ogo2binder.com/en-KB240
B 400	400	ogo2binder.com/en-KB400
(B 720	698	ogo2binder.com/en-KB720



Benefit from our many years of experience, as demonstrated in our technical papers:

Tips & Tricks: > go2binder.com/en-tips-tricks
Case Studies: > go2binder.com/en-case-studies



Description	KB 23	KB 53	KB 115	KB 240	KB 400	KB 720
Measures - Outer dimensions						
Width net [mm]	435	635	835	925	925	1250
Height net [mm]	620	835	1025	1465	1950	1925
Depth net [mm]	520	580	650	800	805	885
Measures - Internal Dimensions						
Width [mm]	222	400	600	650	650	970
Height [mm]	330	400	480	785	1270	1250
Depth [mm]	277	330	400	485	485	576
Measures						
Interior volume [L]	20	53	115	247	400	698
Net weight of the unit (empty) [kg]	44	72	105	170	220	309
permitted load [kg]	25	40	50	100	120	150
Load per rack [kg]	10	15	20	30	30	45
Performance Data Temperature						
Temperature range [°C]	0100	-5100	-5100	-5100	-5100	-5100
Temperature variation at 37 °C [± K]	0.3	0.3	0.2	0.2	0.3	0.2
Temperature fluctuation at 37 °C [± K]	0.1	0.1	0.1	0.1	0.1	0.1
Recovery time after 30 seconds door open at 37 °C [min]	2	1	1	1	3	2
Electrical data						
Nominal power (Version 120 V) [kW]	0.3	0.5	0.5	1.2	1.4	-
Nominal power (Version 230 V) [kW]	0.3	0.5	0.5	1.2	1.4	2.3
Nominal power (Version 240 V) [kW]	-	-	-	-	-	2.3
Fixtures						
Number of shelves (std./max.)	2/3	2/4	2/5	2/9	2/15	2/15

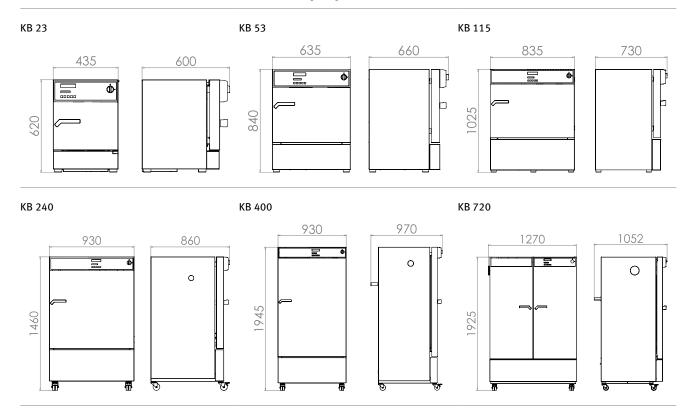
ORDERING INFORMATION [Art. No.]

Further details: Go to www.binder-world.com > Search > Enter Article Number

Voltage	Option model	KB 23	KB 53	KB 115	KB 240	KB 400	KB 720
230 V 1~ 50/60 Hz	Standard	9020-0112	9020-0243	9020-0242	_	_	_
200240 V 1~ 50 Hz	Standard	-	-	-	9020-0241	9020-0178	9020-0111 9020-0167
120 V 1~ 60 Hz	Standard	9020-0113	9020-0252	9020-0253	-	_	-
100120 V 1~ 60 Hz	Standard	_	_	_	9020-0254	9020-0179	_

 $^{{}^{\}blacktriangleright}$ You will find a selction of options, accessories and services suitable for each product on page 53

DIMENSIONS INCL. FITTINGS AND CONNECTIONS [MM]



EXCERPT FROM OPTIONS AND ACCESSORIES

Access port with silicone plug	For introducing external measuring instruments. Large selection of different diameters and positions (left, right, or top) Series KT, KB
Interior socket	Socket with cover, with associated LEMO connector, nominal voltage, max. 500 W, max. 90 °C, and protection class IP67. For installing external units in the interior. Series KT, KB
Door lock	Lockable door handle prevents unauthorized access. Series KT, KB
Data Logger Kit T	Independent temperature data logging. The tailored product solution contains helpful accessories: From the magnetic mounting of the data logger to the BINDER unit and securing sensor cable for accurate readings. Series KT, KB
Services	You can access our installation, maintenance, calibration, validation, or warranty services by taking out a Maintenance Service Agreement or by simply getting in touch when you need us. More information is available in the accessories and services chapter. Series KT, KB
BINDER INDIVIDUAL	Using a BINDER series production product as a basis, we develop individual solutions as a single unit or in small batches. All products are tested, certified, and supplied with a full functional guarantee and warranty. More information is available in the accessories and services chapter. Series KT, KB

[►] All extras online go2binder.com/en-options



Access port with silicone plug



 $Shaker\ operation\ in\ the\ chamber$



Door lock



Data Logger for temperature

Light chambers

Growth chambers
Constant climate chambers



3

OPTIMUM GROWTH FOR IN VIVO AND IN VITRO CULTURES

Homogeneous temperature, humidity, and lighting conditions are the outstanding features of the BINDER growth and constant climate chambers for the reproduction of various growth levels. You can ensure long-term stability and reliability for test series. For example, the growth chambers are superbly suited for plant cultivation, while the constant climate chambers with ICH-compliant light sources are the specialists for photostability tests.

GROWTH CHAMBERS Page 57



with light	Series KBW	Page 60
with light and humidity	Series KBWF	Page 63

CONSTANT CLIMATE CHAMBERS

Page 69



with ICH-compliant light source	Series KBF P	Page 72
with ICH-compliant light source and light dose control	Series KBF LQC	Page 75



Growth chambers

Series KBW	Page 60
Series KBWF	Page 63
Options and Accessories	Page 66

Homogeneous light in combination with a constant temperature and humidity is necessary to achieve ideal growth in plants or other organisms. A BINDER humidity chamber offers all this. This is how KBW Series growth chambers create ideal conditions for the culture using light and temperature. The KBF series also offers a system for humidity regulation. The APT.line™ preheating chamber from BINDER, in connection with fast-reacting humidity regulation, highly effective cooling and uniform light distribution, ensures natural growth conditions.

PRODUCT SELECTION GROWTH CHAMBERS

Features	KBW → Page 60	KBWF Page 63
Model		
Model 240	•	•
Model 400	•	-
Model 720	•	•
General data		
Temperature range without illumination cassettes [°C]		070
Temperature range with 100% illumination [°C]	560	1060
Humidity range [% RH]	-	1080
Ethernet interface	-	•
RS 422 interface	•	-
Forced convection	•	•
Controller and timer functions		
Controller display	LED/LCD	LCD color display
Ramp function	•	•
Time delayed OFF	•	•
Time delayed ON	•	•
Temperature dependent delayed OFF	•	•
Programming option	•	•
Weekly program function	•	•
Adjustable fan speed	•	•
Real-time clock	•	•
Class 3.1 independent temperature safety device	•	•
Temperature alarm, acoustic	•	•
Temperature alarm, visual	•	•
Standard equipment		

[•]Standard equipment

ADVANTAGES AT A GLANCE



HOMOGENEOUS TEMPERATURE DISTRIBUTION

Series KBW, KBWF

BINDER APT.line™ preheating chamber technology ensures long-term operational stability even under full load.



FAST AND PRECISE HUMIDIFICATION

Series KBWF

The patented long-life steam humidification system and the capacitive humidity sensor ensure on target humidity values.



NATURE-EMULATING GROWTH CONDITIONS

Series KBW, KBWF

Using illumination cassettes provides flexible placement options which ensures homogeneous light distribution over the entire usable area. The light qualities are individually selectable.

Series KBW | with light

The BINDER climate chamber with illumination of the KBW series achieves homogeneous light distribution with its natural illumination. That allows this growth chamber to create constant lighting and temperature conditions.







MAIN FEATURES

- Temperature range: 0 °C to 70 °C
- Temperature range with light: 5 °C to 60 °C
- Positionable illumination cassettes, each with 5 fluorescent tubes
- APT.line™ preheating chamber technology
- Adjustable fan speed

- Controller with time-segment and real-time programming
- Stainless steel racks
- Access port with silicone plug, 30 mm, left
- Class 3.1 independent temperature safety device (DIN 12880) with visual and audible temperature alarm
- Computer interface: RS 422

AVAILABLE SIZES

Model	Interior volume [L]	Online data sheets	
KBW 240	247	go2binder.com/en-KBW240	
KBW 400	400	go2binder.com/en-KBW400	
KBW 720	698	go2binder.com/en-KBW720	



TIPS & TRICKS

Benefit from our many years of experience, as demonstrated in our technical papers:

Tips & Tricks: > go2binder.com/en-tips-tricks
Case Studies: > go2binder.com/en-case-studies



Description	KBW 240	KBW 400	KBW 720
Measures - Outer dimensions			
Width net [mm]	925	925	1250
Height net [mm]	1465	1950	1925
Depth net [mm]	800	805	890
Measures - Internal Dimensions			
Width [mm]	650	650	970
Height [mm]	785	1270	1250
Depth [mm]	485	485	576
Measures			
Interior volume [L]	247	400	698
Net weight of the unit (empty) [kg]	202	267	377
permitted load [kg]	100	120	150
Load per rack [kg]	30	30	45
Performance Data Temperature			
Temperature range with 100% illumination [°C]	560	560	560
Temperature range without illumination cassettes [°C]	070	070	070
Temperature variation with 100% illumination [± K]	0.5	1.5	1.0
Temperature variation without illumination cassettes [± K]	0.5	0.5	0.5
Temperature fluctuation with 100% illumination [± K]	0.1	0.1	0.1
Temperature fluctuation without illumination cassettes [± K]	0.1	0.1	0.1
Lightdata per Illumination Cassettes			
Daylight tubes [W/m²]	24	24	38
Daylight tubes [lx]	9000	9000	13000
Fluora® growth lamps [W/m²]	23	23	36
Fluora® growth lamps [lx]	7500	7500	10500
Arabidopsis lamps [W/m²]	32	32	43
Arabidopsis lamps [lx]	11000	11000	14000
Electrical data			
Nominal power (Version 230 V) [kW]	1.4	1.6	2.7
Fixtures			
Number of shelves (std./max.)	2/7	3/12	3/12
Number of illumination cassettes (std./max.)	2/2	3/3	3/3

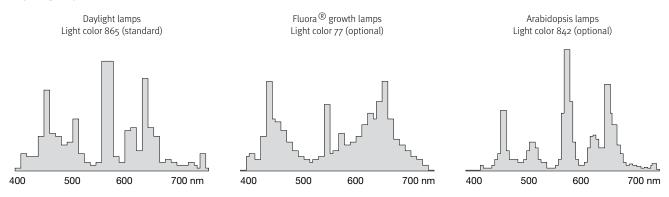
ORDERING INFORMATION [Art. No.]

Further details: Go to www.binder-world.com > Search > Enter Article Number

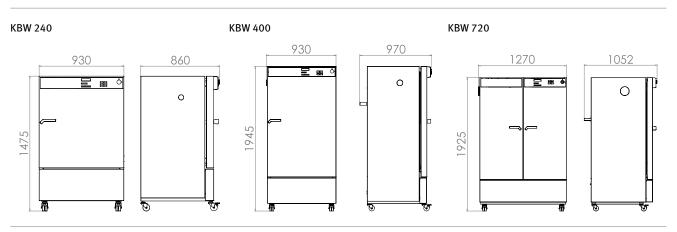
Voltage	Option model	KBW 240	KBW 400	KBW 720
200240 V 1~ 50 Hz	Standard	9020-0256	9020-0180	9020-0172

 $[\]blacktriangleright$ You will find a selction of options, accessories and services suitable for each product on page 66

LIGHT SPECTRA



DIMENSIONS INCL. FITTINGS AND CONNECTIONS [MM]



Series KBWF | with light and humidity

The BINDER climate chamber with illumination of the KBW series achieves homogeneous light distribution with its natural illumination. That allows this climate chamber to create constant lighting and temperature conditions.





KBWF 240 model

MAIN FEATURES

- Temperature range: 0 °C to 70 °C
- Temperature range with light: 10 °C to 60 °C
- Humidity range: 10 % to 80 % RH
- positionable illumination cassettes, each with 5 fluorescent tubes
- $\bullet \quad \mathsf{APT.line^{TM}} \ \mathsf{preheating} \ \mathsf{chamber} \ \mathsf{technology}$

- Adjustable fan speed
- Humidity regulation with capacitative humidity sensor and vapor humidification
- Controller with time-segment programming
- Display via color LCD monitor
- Tightly-sealed inner door made of tempered safety glass

AVAILABLE SIZES

Model	Interior volume [L]	Online data sheets
KBWF 240	247	po2binder.com/en-KBWF240
KBWF 720	700	po2binder.com/en-KBWF720



Description	KBWF 240	KBWF 720
Measures - Outer dimensions		
Width net [mm]	925	1250
Height net [mm]	1465	1925
Depth net [mm]	800	890
Measures - Internal Dimensions		
Width [mm]	650	973
Height [mm]	785	1250
Depth [mm]	485	576
Measures		
Interior volume [L]	247	700
Net weight of the unit (empty) [kg]	214	374
permitted load [kg]	100	150
Load per rack [kg]	30	45
Performance Data Temperature		
Temperature range with 100% illumination [°C]	1060	1060
Temperature range without illumination cassettes [°C]	070	1070
Performance Data Climate		
Temperature range with 100% illumination [°C]	1060	1070
Temperature range without illumination cassettes [°C]	1070	070
Humidity range with illumination cassettes, with illumination [% RH]	1075	1075
Humidity range without illumination [% RH]	1080	1080
Lightdata per Illumination Cassettes		
Daylight tubes [W/m²]	24	38
Daylight tubes [lx]	9000	13000
Fluora® growth lamps [W/m²]	23	36
Fluora® growth lamps [lx]	7500	10500
Arabidopsis lamps [W/m²]	32	43
Arabidopsis lamps [lx]	11000	14000
Electrical data		
Nominal power (Version 230 V) [kW]	2.4	3.5
Fixtures		
Number of shelves (std./max.)	2/7	3/12
Number of illumination cassettes (std./max.)	2/2	3/3

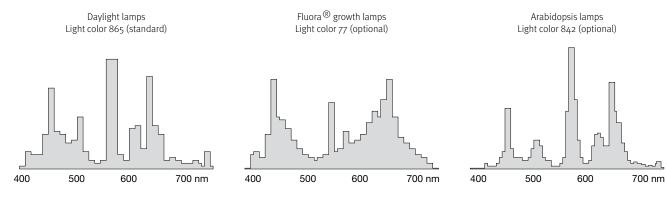
ORDERING INFORMATION [Art. No.]

Further details: Go to www.binder-world.com > Search > Enter Article Number

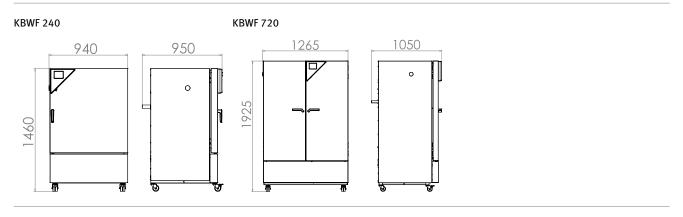
Voltage	Option model	KBWF 240	KBWF 720
200240 V 1~ 50 Hz	Standard	9020-0281	9020-0282

 $[\]blacktriangleright$ You will find a selction of options, accessories and services suitable for each product on page 66

LIGHT SPECTRA



DIMENSIONS INCL. FITTINGS AND CONNECTIONS [MM]



EXCERPT FROM OPTIONS AND ACCESSORIES

Access port with silicone plug	For introducing external measuring instruments. Large selection of different diameters and positions (left, right, or top) Series KBW, KBWF
Data Logger Kit TH	Independent temperature and humidity data logging. The tailored product solution contains helpfu accessories: From the magnetic mounting of the data logger to the BINDER unit and securing senso cable for accurate readings. Series KBW, KBWF
Interior socket	waterproof, switched flush-mounting box (CA3GD) for nominal voltage in unit interior, with cover and corresponding plug, (nominal voltage; max. 500 W; max. 90 °C; protection class IP67) Series KBW, KBWF
Illumination	Illumination cassettes equipped with FLUORA®, Arabidopsis, or daylight fluorescent tubes. Series KBW, KBWF
Services	You can access our installation, maintenance, calibration, validation, or warranty services by taking out a Maintenance Service Agreement or by simply getting in touch when you need us. More information is available in the accessories and services chapter. Series KBW, KBWF
BINDER INDIVIDUAL	Using a BINDER series production product as a basis, we develop individual solutions as a single unit or in small batches. All products are tested, certified, and supplied with a full functional guarantee and warranty. More information is available in the accessories and services chapter. Series KBW, KBWF

[►] All extras online go2binder.com/en-options



Access port with silicone plug



Data Logger



Shaker operation in the chamber



Illumination



Constant climate chambers

Series KBF P	Page 72
Series KBF LQC	Page 75
Options and Accessories	Page 78

BINDER climatic chambers stand out when testing material behaviors under constant temperature and humidity conditions. A climatic chamber of the KBF P and KBF LQC Series also offers ICH-compliant illumination for standard-compliant long-term tests. In combination with the innovative Light Quantum Control (LQC), they offer a complete reliable solution for photostability testing in one chamber.

PRODUCT SELECTION CONSTANT CLIMATE CHAMBERS

Features	KBF P > Page 72	KBF LQC Page 75
Model		
Model 240	•	•
Model 720	•	•
General data		
Temperature range without illumination cassettes [°C]		070
Temperature range with 100% illumination [°C]		1060
Humidity range [% RH]		1080
Ethernet interface	•	•
Forced convection	•	•
Controller and timer functions		
Controller display	LCD	color display
Programming option	•	•
Adjustable fan speed	•	•
Real-time clock	•	•
Class 3.1 independent temperature safety device	•	•
Temperature alarm, acoustic	•	•
Temperature alarm, visual	•	•

 $[\]bullet \textbf{Standard equipment} \\$

ADVANTAGES AT A GLANCE



HOMOGENEOUS TEMPERATURE DISTRIBUTION

Series KBFP, KBFLQC

BINDER APT.line™ preheating chamber technology ensures long-term operational stability even under full load.



FAST AND PRECISE HUMIDIFICATION

Series KBF P, KBF LQC


The patented long-life steam humidification system and the capacitive humidity sensor ensure on target humidity values.



HOMOGENEOUS LIGHT DISTRIBUTION

Series KBFP, KBFLQC

Illumination cassettes with ICH-Q1B-compliant light sources provide flexible placement for photostability tests.



INDEPENDENT LIGHT-DOSE CONTROL

Series KBF LQC

Using 3D spherical sensors which can be placed where required. These capture the light quality and switch off automatically after reaching the required light dosage.

Series KBF P | with ICH-compliant light source

The KBF P constant climate chamber, equipped with ICH-compliant light source, is an expert when it comes to photostability tests and ensures clear test results in accordance with ICH Guideline Q1B. At the same time, the variable-position illumination cassettes offer homogeneous lighting conditions.





KBF P 240 model

MAIN FEATURES

- Temperature range: 0 °C to 70 °C
- Temperature range with light: 10 °C to 60 °C
- Humidity range: 10 % to 80 % RH
- positionable illumination cassettes with ICH-compliant UV/Vis light source
- APT.line™ preheating chamber technology

- Humidity regulation with capacitive humidity sensor and vapor humidification
- Inner chamber made of stainless steel
- Controller with time-segment programming
- Tightly-sealed inner door made of tempered safety glass
- Stainless steel racks

AVAILABLE SIZES

Model	Interior volume [L]	Online data sheets	
KBF P 240	247	po2binder.com/en-KBFP240	
KBF P 720	700	go2binder.com/en-KBFP720	



TIPS & TRICKS

Benefit from our many years of experience, as demonstrated in our technical papers:



TECHNICAL DATA

Description	KBF P 240	KBF P 720
Measures - Outer dimensions		
Width net [mm]	925	1250
Height net [mm]	1460	1925
Depth net [mm]	800	890
Measures - Internal Dimensions		
Width [mm]	650	973
Height [mm]	785	1250
Depth [mm]	485	576
Measures		
Interior volume [L]	247	700
Net weight of the unit (empty) [kg]	213	374
permitted load [kg]	100	150
Load per rack [kg]	30	45
Performance Data Temperature		
Temperature range with 100% illumination [°C]	1060	1060
Temperature range without illumination cassettes [°C]	070	070
Recovery time after 30 seconds door open at 40 °C and 75 % RH with illumination [min]	4	5
Performance Data Climate		
Temperature range with 100% illumination [°C]	1060	2060
Temperature range without illumination cassettes [°C]	1070	1070
Temperature variation with illumination at 40 °C and 75 % RH [± K]	0.6	1.2
Temperature fluctuation with illumination at 40 °C and 75 % RH [± K]	0.2	0.2
Humidity range with illumination cassettes, with illumination [% RH]	1075	1075
Humidity range without illumination [% RH]	1080	1080
Humidity fluctuation with illumination at 40 °C and 75 % RH [± % RH]	2	2
Lightdata per Illumination Cassettes		
ICH compliant illumination for photo stability testing [lx]	7500	8750
CH compliant illumination for photo stability testing [W/m²]	1.1	1.6
Electrical data		
Nominal power (Version 230 V) [kW]	2.4	3.5
Nominal power (Version 240 V) [kW]	2.4	3.5
Fixtures		
Number of shelves (std./max.)	2/7	3/12
Number of illumination cassettes (std./max.)	2/2	3/3

ORDERING INFORMATION [Art. No.]

Further details: Go to www.binder-world.com > Search > Enter Article Number

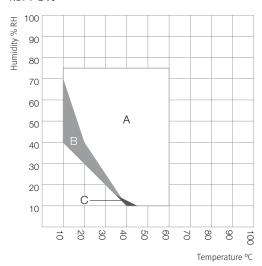
Option model	KBF P 240	KBF P 720
Standard	9020-0273	9020-0275
Standard	9020-0274	9020-0276
	Standard	Standard 9020-0273

EXTRACT OF FULLFILLED STANDARDS

- ICH Q1A(R2)
- ICH Q1B

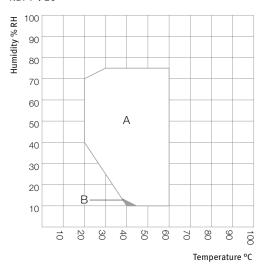
TEMPERATURE-HUMIDITY CHART

KBF P 240



A: Guaranteed condensation-free range B: Time-limited operation (max. 24 hours) C: Deviations of technical data may be possible

KBF P 720



A: Guaranteed condensation-free range B: Deviations of technical data may be possible

DIMENSIONS INCL. FITTINGS AND CONNECTIONS [MM]

KBF P 240

1465

940





KBF P 720



Series KBF LQC | with ICH-compliant light source and light dose control

The main advantage of the BINDER KBF LQC series is the patented light photometry for photostability tests. Two 3D spherical sensors control the light dosage of UV-A and visible light. Once the desired light dosage is achieved, the chamber switches off automatically.







MAIN FEATURES

- Temperature range: 0 °C to 70 °C
- Temperature range with light: 10 °C to 60 °C
- Humidity range: 10 % to 80 % RH
- positionable illumination cassettes with ICH-compliant UV/Vis light source
- Independent light-dose control of UV-A and visible light with spherical sensors
- APT.line™ preheating chamber technology
- Humidity regulation with capacitive humidity sensor and vapor humidification
- · Inner chamber made of stainless steel
- Controller with time-segment programming
- Tightly-sealed inner door made of tempered safety glass

AVAILABLE SIZES

Model	Interior volume [L]	Online data sheets
KBF LQC 240	247	go2binder.com/en-KBFLQC240
KBF LQC 720	700	→ go2binder.com/en-KBFLQC720



TIPS & TRICKS

Benefit from our many years of experience, as demonstrated in our technical papers:

Tips & Tricks: > go2binder.com/en-tips-tricks
Case Studies: > go2binder.com/en-case-studies



TECHNICAL DATA

Description	KBF LQC 240	KBF LQC 720
Measures - Outer dimensions		
Width net [mm]	925	1250
Height net [mm]	1460	1925
Depth net [mm]	800	890
Measures - Internal Dimensions		
Width [mm]	650	973
Height [mm]	785	1250
Depth [mm]	485	576
Measures		
Interior volume [L]	247	700
Net weight of the unit (empty) [kg]	213	374
permitted load [kg]	100	150
Load per rack [kg]	30	45
Performance Data Temperature		
Temperature range with 100% illumination [°C]	1060	1060
Temperature range without illumination cassettes [°C]	070	070
Recovery time after 30 seconds door open at 40 °C and 75 % RH with illumination [min]	4	5
Performance Data Climate		
Temperature range with 100% illumination [°C]	1060	2060
Temperature range without illumination cassettes [°C]	1070	1070
Temperature variation with illumination at 40 °C and 75 % RH [± K]	0.6	1.2
Temperature fluctuation with illumination at 40 °C and 75 % RH [± K]	0.2	0.2
Humidity range with illumination cassettes, with illumination [% RH]	1075	1075
Humidity range without illumination [% RH]	1080	1080
Humidity fluctuation with illumination at 40 °C and 75 % RH [± % RH]	2	2
Lightdata per Illumination Cassettes		
ICH compliant illumination for photo stability testing [lx]	7500	8750
ICH compliant illumination for photo stability testing [W/m²]	1.1	1.6
Electrical data		
Nominal power (Version 230 V) [kW]	2.4	3.5
Nominal power (Version 240 V) [kW]	2.4	3.5
Fixtures		
Number of shelves (std./max.)	2/7	3/12
Number of illumination cassettes (std./max.)	2/2	3/3

ORDERING INFORMATION [Art. No.]

Further details: Go to www.binder-world.com > Search > Enter Article Number

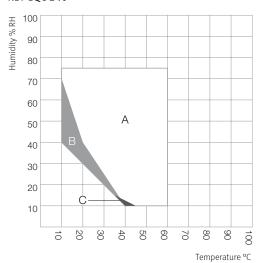
Option model	KBF LQC 240	KBF LQC 720
Standard	9020-0277	9020-0279
Standard	9020-0278	9020-0280
	Standard	Standard 9020-0277

EXTRACT OF FULLFILLED STANDARDS

- ICH Q1A(R2)
- ICH Q1B

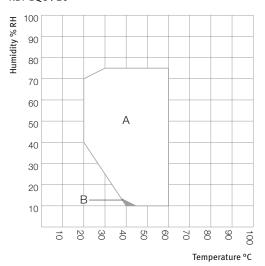
TEMPERATURE-HUMIDITY CHART

KBF LQC 240



- A: Guaranteed condensation-free range B: Time-limited operation (max. 24 hours)
- C: Deviations of technical data may be possible

KBF LQC 720

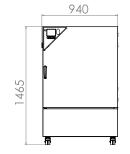


A: Guaranteed condensation-free range B: Deviations of technical data may be possible

DIMENSIONS INCL. FITTINGS AND CONNECTIONS [MM]

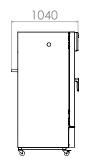
KBF LQC 240

KBF LQC 720









EXCERPT FROM OPTIONS AND ACCESSORIES

BINDER PURE AQUA Service	System for preparation or complete desalination of tap water, containing single-use cartridge, hoses and measuring device. Series KBF P, KBF LQC
External water supply set	Flexible water and waste water supply if there are no domestic water connections on site. The set consists of fresh and waste-water containers (20 liters each). Series KBF P, KBF LQC
Data Logger Kit TH	Independent temperature and humidity data logging. The tailored product solution contains helpful accessories: From the magnetic mounting of the data logger to the BINDER unit and securing sensor cable for accurate readings. Series KBF P, KBF LQC
IQ/OQ qualification folder	Supporting documents for validation performed by customer, consisting of: IQ/OQ checklists, unit schematics, QM certificate in accordance with ISO 9001. Series KBF P, KBF LQC
Services	You can access our installation, maintenance, calibration, validation, or warranty services by taking out a Maintenance Service Agreement or by simply getting in touch when you need us. More information is available in the accessories and services chapter. Series KBF P, KBF LQC
BINDER INDIVIDUAL	Using a BINDER series production product as a basis, we develop individual solutions as a single unit or in small batches. All products are tested, certified, and supplied with a full functional guarantee and warranty. More information is available in the accessories and services chapter. Series KBF P, KBF LQC

[►] All extras online go2binder.com/en-options



BINDER PURE AQUA Service



External water supply set



Data Logger



IQ/OQ qualification folder

Freezers



ALWAYS THE RIGHT DESIGN

An ultralow temperature freezer must ensure reliable cooling to maintain the value of the samples. This most important requirement in the laboratory is added to by the importance of a practical, user-oriented safety and operating concept, e.g., traceability of the temperature profile over the entire period of storage or opening the chamber without any great effort. BINDER has accepted this challenge by developing a revolutionary ultralow temperature freezer that seamlessly joins the ranks of proven BINDER products in terms of reliability for the scientific laboratory and sets new standards in safety.

/

ULTRALOW TEMPERATURE FREEZERS

Page 83



with VIP insulation and electromechanical door lock

Series UF V

Page 86



Ultralow temperature freezers

Series UF V Page 86

Options and Accessories Page 89

Safety is of paramount importance with the BINDER ULTRA.GUARD™ ultra low freezer. A number of innovative technologies make it possible. Every unit employs a multi-level safety concept and is electronically protected from unauthorized access. Exceptionally user friendly, it supports efficient work processes. A BINDER ultra low freezer offers the maximum in process reliability at the touch of a button.

With unit sizes appropriate to practices and well-conceived accessories, everything required for reliable long-term storage of highly sensitive samples is available.

PRODUCT SELECTION ULTRALOW TEMPERATURE FREEZERS

Features	UFV → Page 86
Model	
Model 500	•
Model 700	•
General data	
Temperature range [°C]	-8640
Cooling technology	Cascades
Ci. I I i i i	

[•]Standard equipment

ADVANTAGES AT A GLANCE



EASY INTEGRATION IN THE SECURITY INFRASTRUCTURE

Series UF V

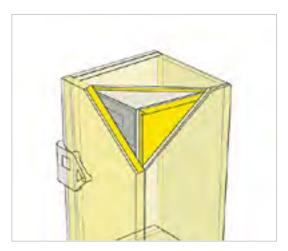
Standard interfaces allow integration into external monitoring or computer network connections. The alarm functions for 72 h in the event of a power outage.



ELECTROMECHANICAL DOOR MECHANISM

Series UF V

Allows the door to be opened quickly and easily by pressing a button.



LOW ENERGY CONSUMPTION

Series UF V

Thanks to large vacuum thermal insulation (VIP) for optimum insulation with a small footprint.



PERSONALIZED ACCESS CONTROL

Series UF ${\sf V}$

With RFID key card. The integrated log memory seamlessly documents every opening.

Series UF V | with VIP insulation and electromechanical door lock

The BINDER ultralow temperature freezer ensures safe long-term storage of samples at a temperature of -86 °C. It is based on a multi-stage security concept, which offers everything from reliable operation to ease of use and system integration.







MAIN FEATURES

- Temperature range: -40 °C to -86 °C
- Cooling with cascade compressor cooling unit
- CFC-free safety refrigerants R-404A and R-508B
- Door hinged right or left
- RFID controlled Access (depending on version)

- Data Logger USB (depending on version)
- Water cooling (depending on version)
- Electromechanical door latch
- 4 compartment doors made of ABS plastic
- Inner chamber made of stainless steel

AVAILABLE SIZES

Model	Interior volume [L]	Online data sheets
UF V 500	483	po2binder.com/en-UFV500
UF V 700	711	go2binder.com/en-UFV700



TIPS & TRICKS

Benefit from our many years of experience, as demonstrated in our technical papers:

Tips & Tricks: > go2binder.com/en-tips-tricks
Case Studies: > go2binder.com/en-case-studies



TECHNICAL DATA

Description	UF V 500	UF V 700
Measures - Outer dimensions		
Width net [mm]	830	1120
Height net [mm]	1985	1985
Depth net [mm]	885	885
Measures - Internal Dimensions		
Width [mm]	619	911
Height [mm]	1300	1300
Depth [mm]	600	600
Measures		
Interior volume [L]	483	711
Net weight of the unit (empty) [kg]	320	360
permitted load [kg]	200	200
Load per rack [kg]	50	50
Performance Data Temperature		
Temperature range [°C]	-8640	-8640
Temperature variation at -80 °C [± K]	2.5	2.5
Warm-up time during power failure from -80 °C / -122 °F to -60 °C / -76 °F [min]	150	150
Electrical data		
Nominal power (Version 120 V) [kW]	1.1	1.1
Nominal power (Version 230 V) [kW]	1.1	1.1
Nominal power (Version 240 V) [kW]	1.1	1.1
Fixtures		
Number of shelves (std./max.)	3/7	3/7

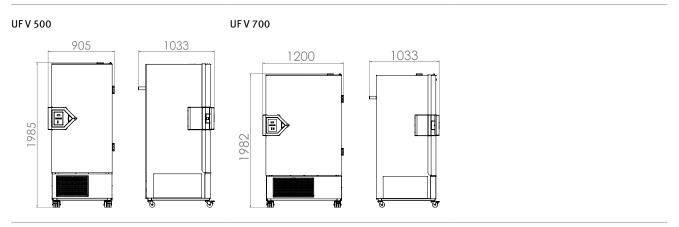
ORDERING INFORMATION [Art. No.]

Further details: Go to www.binder-world.com > Search > Enter Article Number

Voltage	Option model	UFV 500	UF V 700
	Door hinged right, RFID system	9020-0236	9020-023
	Door hinged left, RFID system	9020-0213	9020-023
230 V 1~ 50 Hz	Door hinged right, Water cooling, RFID system	9020-0259	9020-026
	Door hinged left, Water cooling, RFID system	9020-0260	9020-026
208240 V 1~ 60 Hz	Door hinged right, data logger USB	9020-0234	9020-023
	Door hinged left, data logger USB	9020-0220	9020-021
	Door hinged right, data logger USB	9020-0235	9020-023
120 V 1~ 60 Hz	Door hinged left, data logger USB	9020-0222	9020-021

 $[\]blacktriangleright$ You will find a selction of options, accessories and services suitable for each product on page 89

DIMENSIONS INCL. FITTINGS AND CONNECTIONS [MM]



EXCERPT FROM OPTIONS AND ACCESSORIES

Defrosting kit	Simple defrosting thanks to easy-to-install defrosting tray. Series UF V
Data Logger with USB	For easy temperature logging and data reading. Series UF V
RFID system	Personalized access control using RFID technology. Series UF V
Chamber racks	Large selection of racks made of aluminum or stainless steel, as well as cryoboxes. Series UF V
Services	You can access our installation, maintenance, calibration, validation, or warranty services by taking out a Maintenance Service Agreement or by simply getting in touch when you need us. More information is available in the accessories and services chapter. Series UF V
BINDER INDIVIDUAL	Using a BINDER series production product as a basis, we develop individual solutions as a single unit or in small batches. All products are tested, certified, and supplied with a full functional guarantee and warranty. More information is available in the accessories and services chapter. Series UFV

[►] All extras online go2binder.com/en-options



Defrosting kit



Data Logger with USB connection



Controlled access using RFID.



Selection of racks and boxes

Heating chambers

Drying and heating chambers
Avantgarde.Line
Drying and heating chambers
Classic.Line
Safety drying chambers
Vacuum drying chambers



ALWAYS THE RIGHT TEMPERATURE

The requirements for a laboratory test chamber in the field of temperature stress testing reach far beyond temperature accuracy, heat distribution, and drying. This is the case with a chamber used to dry flammable materials that must meet safety standards.

BINDER masters these requirements like no other and offers a wide range of drying and heating chambers.

DRYING AND HEATING CHAMBERS AVANTGARDE.LINE

Page 93



with natural convection	Series ED	Page 96
with forced convection	Series FD	Page 99
with forced convection and enhanced timer functions	Series FED	Page 102

DRYING AND HEATING CHAMBERS CLASSIC.LINE

Page 107



with mechanical adjustment	Series E	Page 110
with natural convection	Series ED	Page 112
with forced convection	Series FD	Page 115
with forced convection and enhanced timer functions	Series FED	Page 117
with forced convection and program functions	Series FP	Page 119
with forced convection and advanced program functions	Series M	Page 122
		Page 127

SAFETY DRYING CHAMBERS

Page 127



for limited quantities of solvent Series FDL Page 130

VACUUM DRYING CHAMBERS

Page 135



for non-flammable solvents	Series VD	Page 138
for flammable solvents	Series VDL	Page 140



Drying and heating chambers Avantgarde.Line

Options and Accessories	Page 105
Series FED	Page 102
Series FD	Page 99
Series ED	Page 96

BINDER drying chambers with natural convection or forced convection are renowned for their high quality and reliability. Thanks to their extensive redevelopment, these all-rounders are now even more firmly focused on addressing the requirements involved in drying or heating samples. What's more, in addition to the new design, convenient operation, and efficiency of these units, the latest APT.line™ technology offers outstanding temperature accuracy to give this new generation of incubators real appeal.

PRODUCT SELECTION DRYING AND HEATING CHAMBERS AVANTGARDE.LINE

Features	ED > Page 96	FD > Page 99	FED Page 102
Model			
Model 56	•	•	•
Model 115	•	•	•
Model 260	•	•	•
General data			
Temperature range 5-6°C above ambient temperature to [°C]	300	-	-
Temperature range 10 °C above ambient temperature to [°C]	-	300	300
Ethernet interface	-	-	•
USB interface	•	•	•
Natural convection	•	-	-
Forced convection	-	•	•
Controller and timer functions			
Controller display		LCD	
Ramp function	•	•	•
Time delayed OFF	•	•	•
Time delayed ON	-	-	•
Temperature dependent delayed OFF	-	-	•
Adjustable fan speed	-	-	•
Class 2 independent adjustable temperature safety device	•	•	•
Temperature alarm, visual	•	•	•
Standard equipment			

 $[\]bullet {\sf Standard\ equipment} \\$

ADVANTAGES AT A GLANCE



EASY DATA LOGGING

Series ED, FD, FED

Via the USB connector which comes as standard and via Ethernet, which is available as standard for FED and as an option for ED and FD.



EXCELLENT ENERGY EFFICIENCY AND LOW INSTALLATION REQUIREMENTS

Series ED, FD, FED

Low heat dissipation and an optimized heating system provide energy efficiency.



EASY, INTUITIVE HANDLING

Series ED, FD, FED

Thanks to state-of-the-art controller with LCD display, excellent readability, alphanumeric display, and various functions. Choice of languages as standard: English, German, and French.



COMPLETELY HOMOGENEOUS TEMPERATURE DISTRIBUTION

Series FD, FED

With excellent spatial and temporal temperature accuracy thanks to the all-new generation of APT. line TM technology.

Series ED | with natural convection

The strengths of a BINDER ED series drying chamber include routine drying and sterilization tasks up to 300 °C. Thanks to the natural convection, all thermal processes which use this drying chamber are highly efficient. The ED series ensures fast, uniform drying.





ED 56 model

MAIN FEATURES

- Temperature range (model 56; model 260): ambient temperature plus 5 °C to 300 °C
- Temperature range (model 115): ambient temperature plus 6 °C to 300 °C
- High temperature accuracy thanks to APT.line™ technology
- Natural convection
- Controller with LCD display

- Electromechanical control of the exhaust air flap
- 2 chrome-plated racks
- Units up to 115 L are stackable
- Class 2 independent temperature safety device (DIN 12880) with visual temperature alarm
- Ergonomic handle design

AVAILABLE SIZES


Model	Interior volume [L]	Online data sheets
ED 56	57	go2binder.com/en-ED56
D 115	114	ogo2binder.com/en-ED115
D 260	255	> go2binder.com/en-ED260

[▶] Other Classic.Line models > page 107



Benefit from our many years of experience, as demonstrated in our technical papers:

Tips & Tricks: > go2binder.com/en-tips-tricks
Case Studies: > go2binder.com/en-case-studies



TECHNICAL DATA

Description	ED 56	ED 115	ED 260
Measures - Outer dimensions			
Width net [mm]	560	710	810
Height net [mm]	625	735	965
Depth net [mm]	565	605	760
Measures - Internal Dimensions			
Width [mm]	360	510	610
Height [mm]	420	530	760
Depth [mm]	380	425	550
Measures			
Interior volume [L]	57	114	255
Net weight of the unit (empty) [kg]	39	54	85
permitted load [kg]	70	150	270
Load per rack [kg]	30	30	40
Performance Data Temperature			
Temperature range 5-6 °C above ambient temperature to [°C]	300	300	300
Temperature variation at 150 °C [± K]	2.5	2.0	2.0
Temperature fluctuation at 150 °C [± K]	0.5	0.4	1.0
Heating-up time to 150 °C [min]	55	45	55
Recovery time after 30 seconds door open at 150 °C [min]	20	16	20
Electrical data			
Nominal power (Version 120 V) [kW]	1.15	1.35	-
Nominal power (Version 230 V) [kW]	1.05	1.25	2.25
Nominal power (Version 240 V) [kW]	-	-	2.45
Fixtures			
Number of shelves (std./max.)	2/4	2/5	2/8

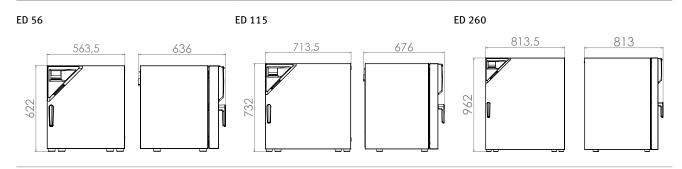
ORDERING INFORMATION [Art. No.]

Further details: Go to www.binder-world.com > Search > Enter Article Number

Voltage	Option model	ED 56	ED 115	ED 260
240 V 1~ 60 Hz	Standard	-	-	9010-0340
230 V 1~ 50/60 Hz	Standard	9010-0333	9010-0335	9010-0339
120 V 1~ 60 Hz	Standard	9010-0334	9010-0336	_

 $[\]blacktriangleright$ You will find a selction of options, accessories and services suitable for each product on page 105

DIMENSIONS INCL. FITTINGS AND CONNECTIONS [MM]



Series FD | with forced convection

A BINDER FD series Avantgarde. Line heating oven is always used when fast drying and sterilization is required. Thanks to its fully homogeneous temperature distribution, quick dynamics and powerful fan, this heating oven saves valuable time.





FD 56 model

MAIN FEATURES

- Temperature range: ambient temperature plus 10 °C to 300 °C
- High temperature accuracy thanks to APT.line™ technology
- Forced convection
- Controller with LCD display
- Electromechanical control of the exhaust air flap
- 2 chrome-plated racks

- Units up to 115 L are stackable
- Class 2 independent temperature safety device (DIN 12880) with visual temperature alarm
- Ergonomic handle design
- USB port for recording data

AVAILABLE SIZES

Model	Interior volume [L]	Online data sheets
FD 56	60	go2binder.com/en-FD56
FD 115	116	ogo2binder.com/en-FD115
FD 260	259	> go2binder.com/en-FD260

[▶] Other Classic.Line models > page 107



Benefit from our many years of experience, as demonstrated in our technical papers:

Tips & Tricks: > go2binder.com/en-tips-tricks
Case Studies: > go2binder.com/en-case-studies



TECHNICAL DATA

Description	FD 56	FD 115	FD 260
Measures - Outer dimensions			
Width net [mm]	560	710	810
Height net [mm]	625	735	965
Depth net [mm]	565	605	760
Measures - Internal Dimensions			
Width [mm]	400	550	650
Height [mm]	440	550	780
Depth [mm]	345	385	515
Measures			
Interior volume [L]	60	116	259
Net weight of the unit (empty) [kg]	39	54	85
permitted load [kg]	70	150	270
Load per rack [kg]	30	30	40
Performance Data Temperature			
Temperature range 10 °C above ambient temperature to [°C]	300	300	300
Temperature variation at 150 °C [± K]	1.7	1.7	1.9
Temperature fluctuation at 150 °C [± K]	0.3	0.3	0.5
Heating-up time to 150 °C [min]	15	19	20
Recovery time after 30 seconds door open at 150 °C [min]	4	5	6
Electrical data			
Nominal power (Version 120 V) [kW]	1.2	1.4	-
Nominal power (Version 230 V) [kW]	1.1	1.3	2.3
Nominal power (Version 240 V) [kW]	-	-	2.5
Fixtures			
Number of shelves (std./max.)	2/4	2/5	2/8

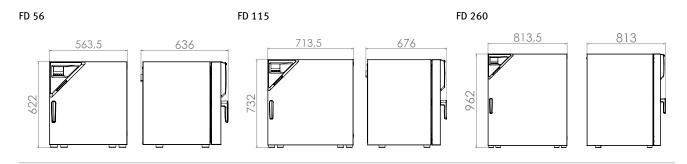
ORDERING INFORMATION [Art. No.]

Further details: Go to www.binder-world.com > Search > Enter Article Number

Voltage	Option model	FD 56	FD 115	FD 260
240 V 1~ 60 Hz	Standard	-	_	9010-0310
230 V 1~ 50/60 Hz	Standard	9010-0303	9010-0305	9010-0309
120 V 1~ 60 Hz	Standard	9010-0304	9010-0306	_

 $[\]blacktriangleright$ You will find a selction of options, accessories and services suitable for each product on page 105

DIMENSIONS INCL. FITTINGS AND CONNECTIONS [MM]



Series FED | with forced convection and enhanced timer functions

BINDER heating chambers of the FED Avantgarde. Line series provide almost unlimited capacity and are particularly adaptable. With advanced timing functions and a controllable fan, temperature and convection conditions are easily controlled.





FED 56 model

MAIN FEATURES

- Temperature range: ambient temperature plus 10 °C to 300 °C
- High temperature accuracy thanks to APT.line™ technology
- Adjustable fan speed
- Controller with LCD display
- Electromechanical control of the exhaust air flap
- 2 chrome-plated racks

- Units up to 115 L are stackable
- Class 2 independent temperature safety device (DIN 12880) with visual temperature alarm
- Ergonomic handle design
- Ethernet interface

AVAILABLE SIZES

Model	Interior volume [L]	Online data sheets
FED 56	60	go2binder.com/en-FED56
FED 115	116	> go2binder.com/en-FED115
FED 260	259	> go2binder.com/en-FED260

[▶] Other Classic.Line models > page 107



Benefit from our many years of experience, as demonstrated in our technical papers:

Tips & Tricks: > go2binder.com/en-tips-tricks
Case Studies: > go2binder.com/en-case-studies



TECHNICAL DATA

Description	FED 56	FED 115	FED 260
Measures - Outer dimensions			
Width net [mm]	560	710	810
Height net [mm]	625	735	965
Depth net [mm]	565	605	760
Measures - Internal Dimensions			
Width [mm]	400	550	650
Height [mm]	440	550	780
Depth [mm]	345	385	515
Measures			
Interior volume [L]	60	116	259
Net weight of the unit (empty) [kg]	39	54	85
permitted load [kg]	70	150	270
Load per rack [kg]	30	30	40
Performance Data Temperature			
Temperature range 10 °C above ambient temperature to [°C]	300	300	300
Temperature variation at 150 °C [± K]	1.4	1.2	1.6
Temperature fluctuation at 150 °C [± K]	0.3	0.3	0.5
Heating-up time to 150 °C [min]	15	19	20
Recovery time after 30 seconds door open at 150 °C [min]	4	5	6
Electrical data			
Nominal power (Version 120 V) [kW]	1.2	1.4	-
Nominal power (Version 230 V) [kW]	1.1	1.3	2.3
Nominal power (Version 240 V) [kW]	-	-	2.5
Fixtures			
Number of shelves (std./max.)	2/4	2/5	2/8

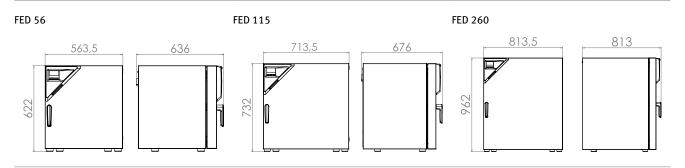
ORDERING INFORMATION [Art. No.]

Further details: Go to www.binder-world.com > Search > Enter Article Number

Voltage	Option model	FED 56	FED 115	FED 260
240 V 1~ 60 Hz	Standard	-	-	9010-0300
230 V 1~ 50/60 Hz	Standard	9010-0295	9010-0293	9010-0299
120 V 1~ 60 Hz	Standard	9010-0296	9010-0294	_

[▶] You will find a selction of options, accessories and services suitable for each product on page 105

DIMENSIONS INCL. FITTINGS AND CONNECTIONS [MM]



EXCERPT FROM OPTIONS AND ACCESSORIES

Access port with silicone plug	For introducing external measuring instruments. Large selection of different diameters and positions (left, right, or top) Series ED, FD, FED			
Data Logger Kit T	Independent temperature data logging. The tailored product solution contains helpful accessories From the magnetic mounting of the data logger to the BINDER unit and securing sensor cable for accurate readings.			
	Series ED, FD, FED			
Viewing window and interior lighting	Viewing window in the door with a triple-glazed insulating glass and interior lighting for easy visibility of the samples.			
5	Series ED, FD, FED			
	Perforated shelves or shelf racks, chrome-plated or made from stainless steel.			
Shelf racks	Series ED, FD, FED			
	Particle filter on fresh air supply for unit; filter classification H14			
HEPA air filter	(acc. to. EN 1822-1:2009, > 99.995% at 0.3 μm). Series ED, FD, FED			
Services	You can access our installation, maintenance, calibration, validation, or warranty services by takin out a Maintenance Service Agreement or by simply getting in touch when you need us. More information is available in the accessories and services chapter.			
	Series ED, FD, FED			
BINDER INDIVIDUAL	Using a BINDER series production product as a basis, we develop individual solutions as a single unit or in small batches. All products are tested, certified, and supplied with a full functional guarantee and warranty. More information is available in the accessories and services chapter. Series ED, FD, FED			



Access port with silicone plug



Data Logger for temperature



Viewing window in the door



Shelf



Drying and heating chambers Classic.Line

Series E	Page 110
Series ED	Page 112
Series FD	Page 115
Series FED	Page 117
Series FP	Page 119
Series M	Page 122
Options and Accessories	Page 125

With natural or forced convection, all BINDER drying and heating chambers offer first-rate quality and process reliability. With its wide temperature range from 5 °C above ambient temperature to 300 °C, the heating chamber can be used in all applications. Short heating-up times and large power reserves are ideal for applications in science, research, and industry. The excellent thermal insulation also reduces operating costs.

In its FP and M series, BINDER offers material test chambers with forced convection and customized programming.

PRODUCT SELECTION DRYING AND HEATING CHAMBERS CLASSIC.LINE

Features	E > Page 110	ED → Page 112	FD > Page 115	FED > Page 117	FP > Page 119	M > Page 122
Model						
Model 23	-	•	•	-	-	-
Model 28	•	-	-	-	-	-
Model 53	-	-	-	-	•	•
Model 115	-	-	-	-	•	•
Model 240	-	-	-	-	•	•
Model 400	-	•	-	•	•	•
Model 720	-	•	-	•	•	•
General data						
Temperature range [°C]	60230	-	-	-	-	-
Temperature range 5 °C above ambient temperature to [°C]	-	300	300	300	300	300
RS 422 interface	-	-	•	•	•	•
Natural convection	•	•	-	-	-	-
Forced convection	-	-	•	•	•	•
Controller and timer fur	nctions					
Controller display	LED	LED	LED	LED	LED	LCD color display
Ramp function	-	•	•	•	•	•
Time delayed OFF	-	•	•	•	•	-
Time delayed ON	-	-	-	•	•	•
Temperature dependent delayed OFF	-	-	-	•	•	-
Programming option	-	-	-	-	•	•
Weekly program function	-	-	-	-	•	•
Adjustable fan speed	-			•	•	•
Real-time clock	-	-	-	-	•	•
Class 2 indepen- dent adjustable temperature safety device	-	•	•	•	•	•
Temperature alarm, acoustic	-	-	-	-	-	•
Temperature alarm, visual		•	•	•	•	•

ADVANTAGES AT A GLANCE



CONVENIENT WORK ENVIRONMENT

Series E, FD, FED, FP, M

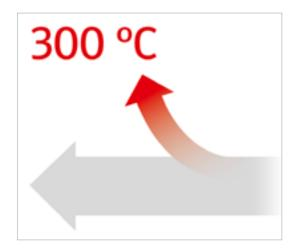
BINDER APT.line™ preheating chamber technology ensures long-term operational stability even under full load.



HOMOGENEOUS TEMPERATURE CONDITIONS WITH NATURAL CONVECTION

Series E, ED

Gentle temperature distribution with APT.line $^{\text{TM}}$ preheating chamber technology.



BROAD RANGE OF APPLICATIONS

Series ED, FD, FED, FP, M

Many differnt applications can take advantage of the wide temperature range from 5 °C above ambient temperature to 300 °C. The FP and M series also impress with their adjustable air change rates and large power reserves.



HOMOGENEOUS TEMPERATURE CONDITIONS WITH FORCED CONVECTION

Series FD, FED, FP, M

Long-term operational stability even under full load using APT.line TM preheating chamber technology.

Series E | with mechanical adjustment

With a BINDER E series heating oven, you obtain a reliable and powerful unit in a solid configuration at a very attractive price. This heating oven is preferred for tasks in basic research, as well as in human and veterinary medicine.





E 28 model

MAIN FEATURES

- Temperature range: 60 °C to 230 °C
- Adjustable exhaust air flap
- Hydro-mechanical thermostat

- Class 1 temperature limitation device (Model E028-230V-T)
- Timer 0 120 min
- 2 chrome-plated racks

AVAILABLE SIZES

Model	Interior volume [L]	Online data sheets
E 28	28	po2binder.com/en-E28



Description	E 28
Measures - Outer dimensions	
Width net [mm]	580
Height net [mm]	405
Depth net [mm]	425
Measures - Internal Dimensions	
Width [mm]	400
Height [mm]	280
Depth [mm]	250
Measures	
Interior volume [L]	28
Net weight of the unit (empty) [kg]	22
permitted load [kg]	25
Load per rack [kg]	10
Performance Data Temperature	
Temperature range [°C]	60230
Heating-up time to 150 °C [min]	36
Recovery time after 30 seconds door open at 150 °C [min]	19
Electrical data	
Nominal power (Version 120 V) [kW]	0.8
Nominal power (Version 230 V) [kW]	0.8
Fixtures	
Number of shelves (std./max.)	2/4

ORDERING INFORMATION [Art. No.]

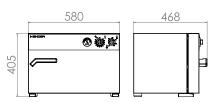
Further details: Go to www.binder-world.com > Search > Enter Article Number

Voltage	Option model	E 28
230 V 1~ 50/60 Hz	Standard	9010-0001
	with TB class 1	9010-0003
120 V 1~ 60 Hz	Standard	9010-0106

 $[\]blacktriangleright$ You will find a selction of options, accessories and services suitable for each product on page 125

DIMENSIONS INCL. FITTINGS AND CONNECTIONS [MM]

E 28



Series ED | with natural convection

The strengths of a BINDER ED series drying chamber include routine drying and sterilization tasks up to 300 °C. Thanks to the natural convection, all thermal processes which use this drying chamber are highly efficient. The ED series ensures fast, uniform drying.





ED 720 model

MAIN FEATURES

- Temperature range: room temperature plus 5 °C to 300 °C
- APT.line™ preheating chamber technology
- Free convection
- · Adjustable exhaust air flap

- Controller with timer functions
- 2 chrome-plated racks
- Class 2 independent adjustable temperature safety device (DIN 12880) with visual alarm

AVAILABLE SIZES

Model	Interior volume [L]	Online data sheets
ED 23	20	ogo2binder.com/en-ED23
ED 400	400	> go2binder.com/en-ED400
ED 720	720	> go2binder.com/en-ED720

▶ Other Avantgarde.Line models > page 93



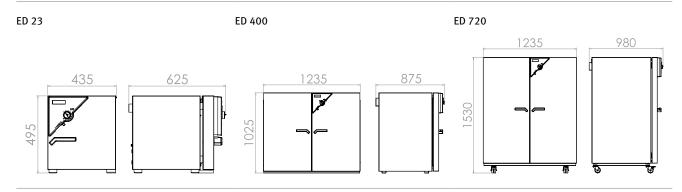
Description	ED 23	ED 400	ED 720
Measures - Outer dimensions			
Width net [mm]	435	1235	1235
Height net [mm]	495	1025	1530
Depth net [mm]	520	765	865
Measures - Internal Dimensions			
Width [mm]	222	1000	1000
Height [mm]	330	800	1200
Depth [mm]	300	520	620
Measures			
Interior volume [L]	20	400	720
Net weight of the unit (empty) [kg]	27	125	174
permitted load [kg]	25	90	120
Load per rack [kg]	12	35	45
Performance Data Temperature			
Temperature range 5 °C above ambient temperature to [°C]	300	300	300
Temperature variation at 150 °C [± K]	2.8	3	3.6
Temperature fluctuation at 150 °C [± K]	0.5	0.5	0.5
Heating-up time to 150 °C [min]	28	71	84
Recovery time after 30 seconds door open at 150 °C [min]	28	31	34
Electrical data			
Nominal power (Version 120 V) [kW]	0.8	-	-
Nominal power (Version 208 V) [kW]	-	3.4	5
Nominal power (Version 230 V) [kW]	0.8	-	-
Nominal power (Version 400 V) [kW]	-	3.4	5
Fixtures			
Number of shelves (std./max.)	2/4	2/10	2/16

ORDERING INFORMATION [Art. No.]

Further details: Go to www.binder-world.com > Search > Enter Article Number

Voltage	Option model	ED 23	ED 400	ED 720
400 V 3~ 50/60 Hz	with RS 422	-	9010-0075	9010-0076
230 V 1~ 50/60 Hz	Standard	9010-0190	-	-
	with RS 422	9010-0191	-	_
208 V 3~ 60 Hz	with RS 422	-	9010-0168	9010-016
120 V 1~ 60 Hz	Standard	9010-0192	_	_
	with RS 422	9010-0193	_	_


DIMENSIONS INCL. FITTINGS AND CONNECTIONS [MM]



Series FD | with forced convection

A BINDER FD series heating oven is always used when fast drying and sterilization is required. Thanks to its fully homogeneous temperature distribution, quick dynamics and powerful fan, this heating oven saves valuable time.





FD 23 model

MAIN FEATURES

- Temperature range: room temperature plus 5 °C to 300 °C
- APT.line™ preheating chamber technology
- Forced convection
- Adjustable exhaust air flap

- Controller with timer functions
- 2 chrome-plated racks
- Class 2 independent adjustable temperature safety device (DIN 12880) with visual alarm

AVAILABLE SIZES

Model	Interior volume [L]	Online data sheets	
FD 23	20	ogo2binder.com/en-FD23	

▶ Other Avantgarde.Line models > page 93



Description	FD 23
Measures - Outer dimensions	
Width net [mm]	435
Height net [mm]	495
Depth net [mm]	520
Measures - Internal Dimensions	
Width [mm]	222
Height [mm]	330
Depth [mm]	300
Measures	
Interior volume [L]	20
Net weight of the unit (empty) [kg]	27
permitted load [kg]	25
Load per rack [kg]	12
Performance Data Temperature	
Temperature range 5 °C above ambient temperature to [°C]	300
Temperature variation at 150 °C [± K]	2.5
Temperature fluctuation at 150 °C [± K]	0.3
Heating-up time to 150 °C [min]	25
Recovery time after 30 seconds door open at 150 °C [min]	6
Electrical data	
Nominal power (Version 120 V) [kW]	0.8
Nominal power (Version 230 V) [kW]	0.8
Fixtures	
Number of shelves (std./max.)	2/4

ORDERING INFORMATION [Art. No.]

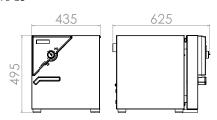
Further details: Go to www.binder-world.com > Search > Enter Article Number

Option model	FD 23
Standard	9010-0194
Standard	9010-0196
	Standard

^{ightharpoonup} You will find a selction of options, accessories and services suitable for each product on page 125

DIMENSIONS INCL. FITTINGS AND CONNECTIONS [MM]

FD 23



Series FED | with forced convection and enhanced timer functions

BINDER heating chambers of the FED series provide almost unlimited capacity and are particularly adaptable. With advanced timing functions and a adjustable fan, temperature and convection conditions are easily controlled.





FED 720 model

MAIN FEATURES

- Temperature range: room temperature plus 5 °C to 300 °C
- APT.line™ preheating chamber technology
- Adjustable fan speed
- Adjustable exhaust air flap
- Controller with expanded timer functions

- 2 chrome-plated racks
- Class 2 independent adjustable temperature safety device (DIN 12880) with visual alarm
- Computer interface: RS 422

AVAILABLE SIZES

Model Interior volume [L]		Online data sheets L]	
FED 400	400	go2binder.com/en-FED400	
FED 720	720	> go2binder.com/en-FED720	

▶ Other Avantgarde.Line models > page 93



Description	FED 400	FED 720
Measures - Outer dimensions		
Width net [mm]	1235	1235
Height net [mm]	1025	1530
Depth net [mm]	765	865
Measures - Internal Dimensions		
Width [mm]	1000	1000
Height [mm]	800	1200
Depth [mm]	510	610
Measures		
Interior volume [L]	400	720
Net weight of the unit (empty) [kg]	145	195
permitted load [kg]	90	120
Load per rack [kg]	35	45
Performance Data Temperature		
Temperature range 5 °C above ambient temperature to [°C]	300	300
Temperature variation at 150 °C [± K]	3.8	3
Temperature fluctuation at 150 °C [± K]	0.7	0.3
Heating-up time to 150 °C [min]	29	29
Recovery time after 30 seconds door open at 150 °C [min]	6	8
Electrical data		
Nominal power (Version 208 V) [kW]	3.4	5
Nominal power (Version 400 V) [kW]	3.4	5
Fixtures		
Number of shelves (std./max.)	2/10	2/16

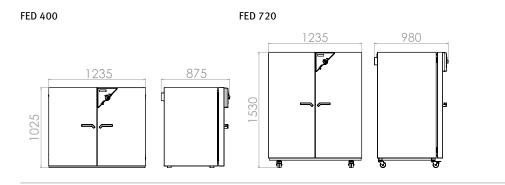
ORDERING INFORMATION [Art. No.]

Further details: Go to www.binder-world.com > Search > Enter Article Number

Option model	FED 400	FED 720
Standard	9010-0216	9010-0218
Standard	9010-0217	9010-0219
	Standard	Standard 9010-0216

[▶] You will find a selction of options, accessories and services suitable for each product on page 125

DIMENSIONS INCL. FITTINGS AND CONNECTIONS [MM]



Series FP | with forced convection and program functions

A BINDER material test chamber with mechanical convection of the FP series provides reliably short drying times and particularly fast heating — even for chambers under full loads.





FP 115 model

MAIN FEATURES

- Temperature range: room temperature plus 5 °C to 300 °C
- APT.line™ preheating chamber technology
- Adjustable fan speed
- Adjustable exhaust air flap
- Controller with time-segment and real-time programming
- 2 chrome-plated racks
- Class 2 independent adjustable temperature safety device (DIN 12880) with visual alarm
- Computer interface: RS 422

AVAILABLE SIZES

Model	Interior volume [L]	Online data sheets
FP 53	53	pgo2binder.com/en-FP53
FP 115	115	po2binder.com/en-FP115
FP 240	240	pgo2binder.com/en-FP240
FP 400	400	go2binder.com/en-FP400
FP 720	720	go2binder.com/en-FP720

^{ightharpoonup} Other Avantgarde.Line models > page 93



Benefit from our many years of experience, as demonstrated in our technical papers:

Tips & Tricks: > go2binder.com/en-tips-tricks
Case Studies: > go2binder.com/en-case-studies



Description	FP 53	FP 115	FP 240	FP 400	FP 720
Measures - Outer dimensions					
Width net [mm]	635	835	1035	1235	1235
Height net [mm]	620	705	825	1025	1530
Depth net [mm]	575	645	745	765	865
Measures - Internal Dimensions					
Width [mm]	400	600	800	1000	1000
Height [mm]	400	480	600	800	1200
Depth [mm]	340	410	510	510	610
Measures					
Interior volume [L]	53	115	240	400	720
Net weight of the unit (empty) [kg]	44	62	96	145	194
permitted load [kg]	40	50	70	90	120
Load per rack [kg]	15	20	30	35	45
Performance Data Temperature					
Temperature range 5 °C above ambient temperature to [°C]	300	300	300	300	300
Temperature variation at 150 °C [± K]	2	1.8	2	2.5	2
Temperature fluctuation at 150 °C [± K]	0.3	0.3	0.3	0.3	0.3
Heating-up time to 150 °C [min]	24	30	27	35	39
Recovery time after 30 seconds door open at 150 °C [min]	5	8	10	17	20
Electrical data					
Nominal power (Version 120 V) [kW]	1.2	1.6	-	-	-
Nominal power (Version 208 V) [kW]	-	-	2.7	3.4	5
Nominal power (Version 230 V) [kW]	1.2	1.6	2.7	-	-
Nominal power (Version 400 V) [kW]	-	-	-	3.4	5
Fixtures					
Number of shelves (std./max.)	2/5	2/6	2/7	2/10	2/16

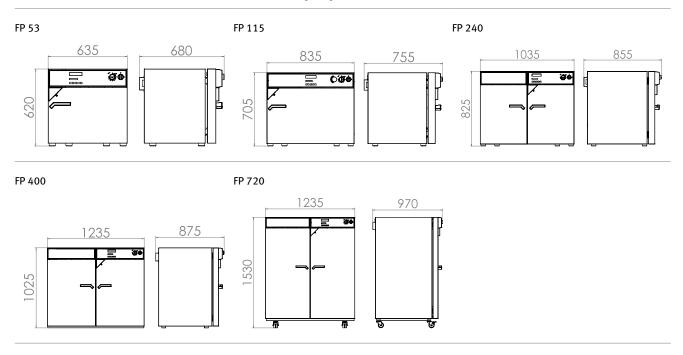
ORDERING INFORMATION [Art. No.]

Further details: Go to www.binder-world.com > Search > Enter Article Number

Voltage	Option model	FP 53	FP 115	FP 240	FP 400	FP 720
400 V 3~ 50/60 Hz	Standard	-	-	-	9010-0265	9010-0267
230 V 1~ 50/60 Hz	Standard	9010-0153	9010-0255	9010-0263	-	_
208 V 1~ 60 Hz	Standard	-	_	9010-0264	9010-0266	9010-0268
120 V 1~ 60 Hz	Standard	9010-0175	9010-0262	_	_	_

[▶] You will find a selction of options, accessories and services suitable for each product on page 125

DIMENSIONS INCL. FITTINGS AND CONNECTIONS [MM]



Series M | with forced convection and advanced program functions

With a maximum of 300 °C and various programming options the M series material test chambers are ideal for material and aging tests. With a high air flow, the powerful fans ensure rapid heating.





M 53 model

MAIN FEATURES

- Temperature range: room temperature plus 5 °C to 300 °C
- APT.line™ preheating chamber technology
- Adjustable fan speed
- Program-controlled ventilation flap
- Color LCD controller with time-segment programming
- 2 chrome-plated racks
- Class 2 independent adjustable temperature safety device (DIN 12880) with visual alarm
- Computer interface: RS 422

AVAILABLE SIZES

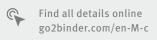
Model	Interior volume [L]	Online data sheets
M 53	53	go2binder.com/en-M53
M 115	115	go2binder.com/en-M115
M 240	240	go2binder.com/en-M240
M 400	400	go2binder.com/en-M400
M 720	720	> go2binder.com/en-M720

 $^{\,\}blacktriangleright\,$ Other Avantgarde.Line models \flat page 93



Benefit from our many years of experience, as demonstrated in our technical papers:

Tips & Tricks: > go2binder.com/en-tips-tricks
Case Studies: > go2binder.com/en-case-studies



Description	M 53	M 115	M 240	M 400	M 720
Measures - Outer dimensions					
Width net [mm]	635	835	1035	1235	1235
Height net [mm]	780	865	985	1190	1690
Depth net [mm]	575	645	745	795	865
Measures - Internal Dimensions					
Width [mm]	400	600	800	1000	1000
Height [mm]	400	480	600	800	1200
Depth [mm]	340	410	510	510	610
Measures					
Interior volume [L]	53	115	240	400	720
Net weight of the unit (empty) [kg]	61	89	131	173	203
permitted load [kg]	40	50	70	90	120
Load per rack [kg]	15	20	30	35	45
Performance Data Temperature					
Temperature range 5 °C above ambient temperature to [°C]	300	300	300	300	300
Temperature variation at 150 °C [± K]	1.3	1.5	1.5	1.5	1.9
Temperature fluctuation at 150 °C [± K]	0.3	0.3	0.3	0.3	0.3
Heating-up time to 150 °C [min]	15	16	19	18	21
Recovery time after 30 seconds door open at 150 °C [min]	3	3	3	3	3
Electrical data					
Nominal power (Version 230 V) [kW]	1.2	1.6	2.7	-	-
Nominal power (Version 400 V) [kW]	-	-	-	3.4	5
Fixtures					
Number of shelves (std./max.)	2/5	2/6	2/7	2/10	2/16

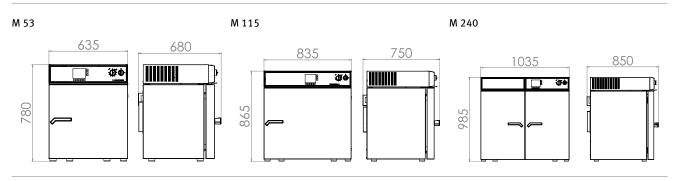
ORDERING INFORMATION [Art. No.]

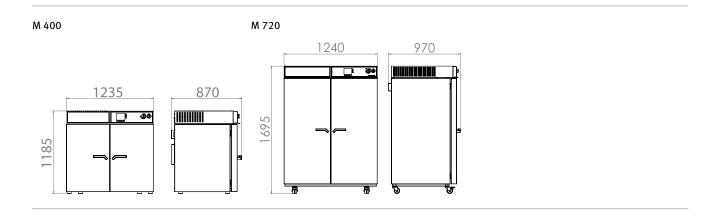
Further details: Go to www.binder-world.com > Search > Enter Article Number

Voltage	Option model	M 53	M 115	M 240	M 400	M 720
400 V 3~ 50/60 Hz	Standard	-	-	-	9010-0204	9010-0205
230 V 1~ 50/60 Hz	Standard	9010-0201	9010-0202	9010-0203	-	_

[▶] You will find a selction of options, accessories and services suitable for each product on page 125

DIMENSIONS INCL. FITTINGS AND CONNECTIONS [MM]





EXCERPT FROM OPTIONS AND ACCESSORIES

Access port with silicone plug	For introducing external measuring instruments. Large selection of different diameters and positions (left, right, or top) Series ED, FD, FED, FP, M
Viewing window and interior lighting	Viewing window in the door with interior lighting for easy samples viewing. Series ED, FD, FED, FP, M
Shelfracks	Perforated shelves or shelf racks, chrome-plated or made from stainless steel. Series E, ED, FD, FED, FP, M
Services	You can access our installation, maintenance, calibration, validation, or warranty services by taking out a Maintenance Service Agreement or by simply getting in touch when you need us. More information is available in the accessories and services chapter. Series E, ED, FD, FED, FP, M
BINDER INDIVIDUAL	Using a BINDER series production product as a basis, we develop individual solutions as a single unit or in small batches. All products are tested, certified, and supplied with a full functional guarantee and warranty. More information is available in the accessories and services chapter. Series E, ED, FD, FED, FP, M

[►] All extras online go2binder.com/en-options



Access port with silicone plug



Viewing window in the door



Shelf



Services



Safety drying chambers

Series FDL Page 130

Options and Accessories Page 132

A BINDER heating oven with a silicone- and dust-free inner chamber and a symmetrical air flow provides the perfect environment for standard-compliant drying of paints and coating materials containing solvents.

The FDL Series guarantees short drying time with high temperature accuracy and defined ventilation. Every BINDER heating oven thus represents the basis for the highest-quality results and reproducible tests in the fields of chemistry and surface technology. The replaceable fresh air cartridges are easy to change and ensure constant fresh air quality.

The safety concept meets the DIN EN 1539-2015 standard.

PRODUCT SELECTION SAFETY DRYING CHAMBERS

Features	FDL > Page 130
Model	
Model 115	•
General data	
Temperature range 10 °C above ambient temperature to [°C]	300
RS 422 interface	•
Forced convection	•
Controller and timer functions	
Controller display	LED
Ramp function	•
Time delayed OFF	•
Time delayed ON	•
Temperature dependent delayed OFF	•
Programming option	•
Weekly program function	•
Real-time clock	•
Class 2 independent adjustable temperature safety device	•
Temperature alarm, visual	•

 $[\]bullet Standard\ equipment$

ADVANTAGES AT A GLANCE



FULFILLS THE SAFETY REQUIREMENTS OF EN 1539:2015

Series FDL


Fresh-air monitoring with automatic deactivation of the heating and replaceable Class M6 filter cartridge fulfills the DIN EN 779:2012.



CONVENIENT WORK ENVIRONMENT

Series FDL

The interior concept includeds rack with tilt protection, no permanent fixtures and stainless steel interior.



PRECISE TEST CONDITIONS

Series FDL

BINDER APT.line $^{\text{TM}}$ preheating chamber technology provides symmetrical airflow and defined flow speeds.

Series FDL | for limited quantities of solvent

The BINDER FDL 115 with silicone and dust-free inner chamber, as well as symmetric airflow dries specimens containing solvents and thus this safety drying oven meets all EN 1539 requirements.





FDL 115 model

MAIN FEATURES

- Temperature range: room temperature plus 5 °C to 300 °C
- APT.line™ preheating chamber technology
- Controller with time-segment and real-time programming
- 2 chrome-plated racks
- Fresh-air monitoring with audible and visual alarm and automatic deactivation of heating
- Replaceable filter cartridge, Class M6
- Class 2 independent adjustable temperature safety device (DIN 12880) with visual alarm
- Computer interface: RS 422

AVAILABLE SIZES

Model	Interior volume [L]	Online data sheets	
FDL 115	115	go2binder.com/en-FDL115	



Description	FDL 115
Measures - Outer dimensions	
Width net [mm]	830
Height net [mm]	805
Depth net [mm]	685
Measures - Internal Dimensions	
Width [mm]	600
Height [mm]	435
Depth [mm]	435
Measures	
Interior volume [L]	115
Net weight of the unit (empty) [kg]	90
permitted load [kg]	60
Load per rack [kg]	30
Performance Data Temperature	
Temperature range 10 °C above ambient temperature to [°C]	300
Temperature variation at 150 °C [± K]	2.5
Temperature fluctuation [± K]	0.8
Heating-up time to 150 °C [min]	20
Recovery time after 30 seconds door open at 150 °C [min]	12
Electrical data	
Nominal power (Version 230 V) [kW]	2.9
Fixtures	
Number of shelves (std./max.)	2/5

ORDERING INFORMATION [Art. No.]

Further details: Go to www.binder-world.com > Search > Enter Article Number

FDL 115
9010-0292

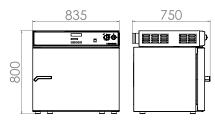
▶ You will find a selction of options, accessories and services suitable for each product on page 132

EXTRACT OF FULLFILLED STANDARDS

• DIN EN 1539:2015

DIMENSIONS INCL. FITTINGS AND CONNECTIONS [MM]

FDL 115

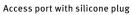


EXCERPT FROM OPTIONS AND ACCESSORIES

BINDER INDIVIDUAL	Using a BINDER series production product as a basis, we develop individual solutions as a single unit or in small batches. All products are tested, certified, and supplied with a full functional guarantee and warranty. More information is available in the accessories and services chapter. Series FDL
Services	You can access our installation, maintenance, calibration, validation, or warranty services by taking out a Maintenance Service Agreement or by simply getting in touch when you need us. More information is available in the accessories and services chapter. Series FDL
Coil coating door flap	Flap in the door, ideal for coil coating tests. Series FDL
Door gasket	Door gasket made of high-temperature-resistant silicone for operating temperatures > 200 °C. Series FDL
Access port with silicone plug	For introducing external measuring instruments. Large selection of different diameters and positions (left, right, or top) Series FDL

[►] All extras online go2binder.com/en-options







Door gasket



Coil coating door flap



Services



Vacuum drying chambers

Series VD	Page 138
Series VDL	Page 140
Options and Accessories	Page 142

Both BINDER vacuum drying chamber models enable effective drying without residue or damaging the material being dried. With their proven technological features, the excellently address the strict requirements of industrial and scientific laboratories.

Samples and similar materials incorporating flammable and non-flammable solvents can be dried, depending on the individual use. The chambers use a unique safety design that, together with accustomed outstanding performance, sets the bar in terms of quality and safety.

PRODUCT SELECTION VACUUM DRYING CHAMBERS

Features	VD → Page 138	VDL > Page 140
Model		
Model 23	•	•
Model 53	•	•
Model 115	•	•
General data		
Temperature range 15 °C above ambient temperature to [°C]	2	00
RS 422 interface	•	•
Controller and timer functions		
Controller display	L	ED
Ramp function	•	•
Time delayed OFF	•	•
Time delayed ON	•	•
Temperature dependent delayed OFF	•	•
Programming option	•	•
Weekly program function	•	•
Real-time clock	•	•
Class 2 independent adjustable temperature safety device	•	•
emperature alarm, visual	•	•
Cton doud on in month		

[•]Standard equipment

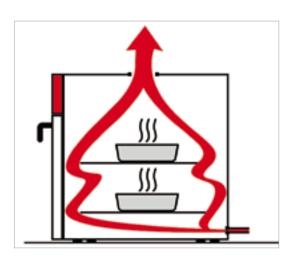
ADVANTAGES AT A GLANCE



UNIQUE SAFETY CONCEPT

Series VDL

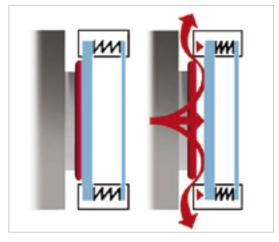
The safety concept provides flame protection gasket, pressure control device for heating activation, and the ATEX-tested interior EX II -/3G c IIB T3-T1 Gc X



INERT GAS CONNECTION

Series VD, VDL

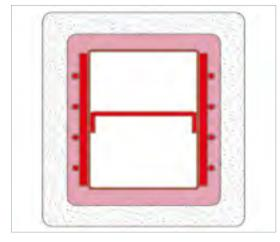
Cross Flow Technology provides even flow throughout the interior from bottom to top.



TESTED SAFETY

Series VD, VDL

Shatterproof, spring-mounted safety glass panel, inert gas connection for interior flushing, and electronic components decoupled from the interior provide safety for users.



DIRECT HEAT TRANSFER

Series VD, VDL

Patented expansion racks provide flexible placement for homogeneous temperature distribution.

Series VD | for non-flammable solvents

A BINDER vacuum drying oven VD series gently dries materials with homogeneous temperature distribution. The patented expansion shelf technology from BINDER ensures optimal heat transfer. The shelves are easy to position where required and the inner chamber of the vacuum drying oven is easy to clean.





VD 53 model

MAIN FEATURES

- Temperature range: room temperature plus 15 °C to 200 °C
- APT.line[™] preheating chamber technology
- Controller with time-segment and real-time programming
- 2 aluminum expansion racks
- Inert gas connection

- Shatterproof, spring-mounted safety glass panel
- Class 2 independent adjustable temperature safety device (DIN 12880) with visual alarm
- Computer interface: RS 422
- 2 relay outputs, 24 V DC (max. 0.4 A)

AVAILABLE SIZES

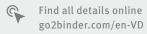
Model	Interior volume [L]	Online data sheets	
VD 23	23	po2binder.com/en-VD23	
VD 53	53	› go2binder.com/en-VD53	
VD 115	115	po2binder.com/en-VD115	



TIPS & TRICKS

Benefit from our many years of experience, as demonstrated in our technical papers:

Tips & Tricks: > go2binder.com/en-tips-tricks
Case Studies: > go2binder.com/en-case-studies



Description	VD 23	VD 53	VD 115
Measures - Outer dimensions			
Width net [mm]	515	635	740
Height net [mm]	665	775	900
Depth net [mm]	500	550	670
Measures - Internal Dimensions			
Width [mm]	285	400	506
Height [mm]	285	400	506
Depth [mm]	295	340	460
Measures			
Interior volume [L]	23	53	115
Net weight of the unit (empty) [kg]	63	95	153
permitted load [kg]	35	45	65
Load per rack [kg]	20	20	20
Performance Data Temperature			
Temperature range 15 °C above ambient temperature to [°C]	200	200	200
Temperature variation at 100 °C [± K]	1.5	2	3.5
Temperature fluctuation [± K]	0.1	0.1	0.1
Heating-up time to 100 °C [min]	65	80	95
Electrical data			
Nominal power (Version 120 V) [kW]	0.8	1.2	1.7
Nominal power (Version 230 V) [kW]	0.8	1.2	1.7
Fixtures			
Number of shelves (std./max.)	2/4	2/5	2/6

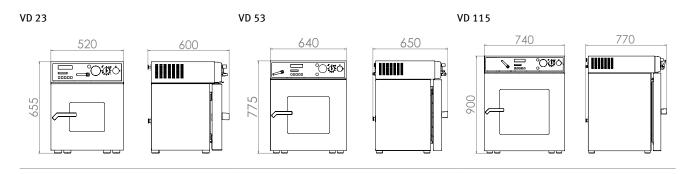
ORDERING INFORMATION [Art. No.]

Further details: Go to www.binder-world.com > Search > Enter Article Number

Voltage	Option model	VD 23	VD 53	VD 115
230 V 1~ 50/60 Hz	Standard	9030-0029	9030-0030	9030-0031
120 V 1~ 60 Hz	Standard	9030-0035	9030-0036	9030-0037

 $[\]blacktriangleright$ You will find a selction of options, accessories and services suitable for each product on page 142

DIMENSIONS INCL. FITTINGS AND CONNECTIONS [MM]



Series VDL | for flammable solvents

A BINDER safety vacuum drying oven of the VDL series ensures maximum safety when drying organic solvents standard with TÜV/GS. The inner chamber of the VDL safety vacuum drying oven is designed according to ATEX guidelines 2014/34/EU Ex II -/3G c IIB T3-T1 Gc X.





VDL 115 model

MAIN FEATURES

- $\bullet~$ Temperature range: room temperature plus 15 °C to 200 °C
- ATEX compliance chamber's interior: Ex II -/3G c IIB T3-T1 Gc X
- APT.line™ preheating chamber technology
- Controller with time-segment and real-time programming
- 2 aluminum expansion racks

- · Inert gas connection
- · Shatterproof, spring-mounted safety glass panel
- · Pressurized instrument panel with compressed air connection
- Pressure control device for heating activated < 125 mbar
- Flame protection gasket

AVAILABLE SIZES

Model	Interior volume [L]	Online data sheets
VDL 23	23	po2binder.com/en-VDL23
VDL 53	53	go2binder.com/en-VDL53
VDL 115	115	po2binder.com/en-VDL115



TIPS & TRICKS

Benefit from our many years of experience, as demonstrated in our technical papers:

Tips & Tricks: > go2binder.com/en-tips-tricks Case Studies: > go2binder.com/en-case-studies



Find all details online go2binder.com/en-VDL

Description	VDL 23	VDL 53	VDL 115
Measures - Outer dimensions			
Width net [mm]	515	635	740
Height net [mm]	655	775	900
Depth net [mm]	500	545	670
Measures - Internal Dimensions			
Width [mm]	285	400	506
Height [mm]	285	400	506
Depth [mm]	295	340	460
Measures			
Interior volume [L]	23	53	115
Net weight of the unit (empty) [kg]	63	95	153
permitted load [kg]	35	45	65
Load per rack [kg]	20	20	20
Performance Data Temperature			
Temperature range 15 °C above ambient temperature to [°C]	200	200	200
Temperature variation at 100 °C [± K]	1.5	2	3.5
Temperature fluctuation [± K]	0.1	0.1	0.1
Heating-up time to 100 °C [min]	65	80	95
Electrical data			
Nominal power (Version 230 V) [kW]	0.8	1.2	1.9
Fixtures			
Number of shelves (std./max.)	2/4	2/5	2/6

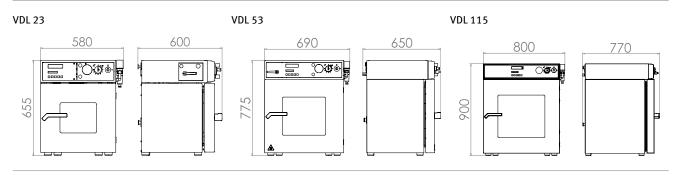
ORDERING INFORMATION [Art. No.]

Further details: Go to www.binder-world.com > Search > Enter Article Number

Voltage	Option model	VDL 23	VDL 53	VDL 115
230 V 1~ 50/60 Hz	Standard	9030-0038	9030-0039	9030-0040

[▶] You will find a selction of options, accessories and services suitable for each product on page 142

DIMENSIONS INCL. FITTINGS AND CONNECTIONS [MM]



EXCERPT FROM OPTIONS AND ACCESSORIES

Vacuum module	For receiving vacuum pumps, with switchable power socket. Series VD, VDL
Vacuum module with vacuum pump	Consists of module and vacuum pump. The module allows the pump to be installed below the vacuum chamber. This reduces the noise level by 50% and makes it considerably easier to access the vacuum chamber. Our range of membrane pumps, chemical membrane pumps, or speed-controlled chemical membrane pumps are perfectly matched to the BINDER vacuum chambers in question. Series VD, VDL
Pt 100 temperature sensor	Additional sensor with flexible cable for performing measurements directly on the sample. Series VD, VDL
Electric access port	For vacuum-tight access port for measuring lines. Series VD, VDL
Services	You can access our installation, maintenance, calibration, validation, or warranty services by taking out a Maintenance Service Agreement or by simply getting in touch when you need us. More information is available in the accessories and services chapter. Series VD, VDL
BINDER INDIVIDUAL	Using a BINDER series production product as a basis, we develop individual solutions as a single unit or in small batches. All products are tested, certified, and supplied with a full functional guarantee and warranty. More information is available in the accessories and services chapter. Series VD, VDL

[►] All extras online go2binder.com/en-options



Vacuum module



Vacuum module with vacuum pump



Pt 100 temperature sensor



Electric access port

Climate chambers

Constant climate chambers

Dynamic climate chambers



6

PERFECTLY MATCHED TO TESTING STANDARDS

Research and quality assurance is primarily focused on the optimization and monitoring of the performance standards as well as the functions and service life of materials, products, and systems. Climate chambers are expected to be perfectly matched to the standards or individual requirements of quality assurance and development. Whether these are EN, IEC, or MIL standards or an individual requirement, BINDER offers a range of constant and dynamic climate chambers with innovative technical solutions and comprehensive equipment options with which specimens can be safely and reliably tested, whether actively or passively. For special technical requirements, users can also rely on the individually tailored solutions from BINDER INDIVIDUAL.

CONSTANT CLIMATE CHAMBERS

Page 147



with large temperature / humidity range	Series KBF	Page 150
with ICH-compliant light source	Series KBF P	Page 153
with ICH-compliant light source and light dose control	Series KBF LQC	Page 156
with expanded temperature / humidity range	Series KMF	Page 159

DYNAMIC CLIMATE CHAMBERS

Page 165



for rapid temperature changes	Series MK	Page 168
for rapid temperature changes with humidity control	Series MKF	Page 171
for rapid temperature changes with extended low temperature range	Series MKT	Page 174
for rapid temperature changes with humidity control and extended low temperature range	Series MKFT	Page 177



Constant climate chambers

Series KBF	Page 150
Series KBF P	Page 153
Series KBF LQC	Page 156
Series KMF	Page 159
Options and Accessories	Page 162

BINDER climatic chambers stand out when testing material behaviors under constant temperature and humidity conditions. A climatic chamber of the KBF P and KBF LQC Series also offers ICH-compliant illumination for standard-compliant long-term tests. In combination with the innovative Light Quantum Control (LQC), they offer a complete reliable solution for photostability testing in one chamber.

Wide temperature and humidity ranges can be achieved with KMF Series chambers—ideal for complex stress tests at, for instance, 85 °C and 85 % RH.

PRODUCT SELECTION CONSTANT CLIMATE CHAMBERS

Features	KBF > Page 150	KBF P Page 153	KBF LQC > Page 156	KMF > Page 159
Model				
Model 115	•	-	-	•
Model 240	•	•	•	•
Model 720	•	•	•	•
Model 1020	•	-	-	-
General data				
Temperature range [°C]	070	-	-	-10100
Temperature range without illumination cassettes [°C]	-	070	070	-
Temperature range with 100% illumination [°C]	-	1060	1060	-
Humidity range [% RH]	1080	1080	1080	1098
Ethernet interface	•	•	•	•
USB interface	•	-	-	•
Forced convection	•	•	•	•
Controller and timer functions				
Controller display	TFT touch	LCD color display	LCD color display	TFT touch
Ramp function	•	-	-	•
Time delayed ON	•	-	-	•
Programming option	•	•	•	•
Weekly program function	•	-	-	•
Adjustable fan speed	•	•	•	•
Real-time clock	•	•	•	•
Class 3.1 independent temperature safety device	•	•	•	•
Temperature alarm, acoustic	•	•	•	•
Temperature alarm, visual	•	•	•	•
Chandand and animate				

 $[\]bullet Standard\ equipment$

ADVANTAGES AT A GLANCE



HOMOGENEOUS TEMPERATURE DISTRIBUTION

Series KBF, KBFP, KBFLQC, KMF

BINDER APT.line™ preheating chamber technology ensures long-term operational stability even under full load.



INTUITIVE TOUCHSCREEN CONTROLLER

Series KBF, KMF

State-of-the-art controller technology with time-segment and real-time programming with internal data recording.



HOMOGENEOUS LIGHT DISTRIBUTION

Series KBFP, KBFLQC

thanks to illumination cassettes with ICH-Q1B-compliant light sources, providing flexible placement, for photostability tests.



FLEXIBLE WATER AND WASTE WATER MANAGEMENT AT ANY LOCATION

Series KBF, KMF

using the connection to the domestic water supply or an optional external water supply set (Fig.).

Series KBF | with large temperature / humidity range

The BINDER KBF is the specialist for unconditionally reliable stability testing and precise maintenance of constant climate conditions. From programming to documentation, this constant climate chamber meets all critical requirements.







MAIN FEATURES

- Temperature range: 0 °C to 70 °C
- Humidity range: 10 % to 80 % RH
- APT.line™ preheating chamber technology
- Humidity regulation with capacitive humidity sensor and vapor humidification
- Inner chamber made of stainless steel

- Intuitive touchscreen controller with time-segment and real-time programming with internal data recording
- Tightly-sealed inner door made of tempered safety glass
- 2 stainless steel racks
- Access port with silicone plug, 30 mm, left
- 4 stable castors, two with brakes, from 240 liters

AVAILABLE SIZES

Model	Interior volume [L]	Online data sheets
KBF 115	102	> go2binder.com/en-KBF115
KBF 240	247	po2binder.com/en-KBF240
KBF 720	700	po2binder.com/en-KBF720
KBF 1020	1020	ogo2binder.com/en-KBF1020





Description	KBF 115	KBF 240	KBF 720	KBF 1020
Measures - Outer dimensions				
Width net [mm]	880	925	1250	1250
Height net [mm]	1050	1460	1925	1925
Depth net [mm]	650	800	890	1145
Measures - Internal Dimensions				
Width [mm]	600	650	973	976
Height [mm]	483	785	1250	1250
Depth [mm]	351	485	576	836
Measures				
Interior volume [L]	102	247	700	1020
Net weight of the unit (empty) [kg]	129	184	309	365
permitted load [kg]	100	100	150	150
Load per rack [kg]	30	30	45	45
Performance Data Temperature				
Temperature range [°C]	070	070	070	070
Temperature variation at 40 °C [± K]	0.2	0.3	0.2	0.2
Temperature fluctuation [± K]	0.1	0.1	0.1	0.5
Recovery time after 30 seconds door open at 40 $^{\circ}\text{C}$ and 75 $\%$ RH [min]	7	11	11	12
Performance Data Climate				
Temperature range [°C]	1070	1070	1070	1070
Temperature variation at 40 °C and 75 % RH [± K]	0.2	0.3	0.2	0.2
Temperature fluctuation at 40 °C and 75 % RH [± K]	0.1	0.1	0.1	0.1
Humidity range [% RH]	1080	1080	1080	1080
Humidity fluctuation at 40 °C and 75 % RH [± % RH]	≤2	1,5	1,5	1,5
Electrical data				
Nominal power (version 230 V) [kW]	2	2.1	3.1	3.1
Nominal power (version 240 V) [kW]	2	2.1	3.1	3.1
Fixtures				
Number of shelves (std./max.)	2/5	2/9	2/15	2/15

ORDERING INFORMATION [Art. No.]

Further details: Go to www.binder-world.com > Search > Enter Article Number

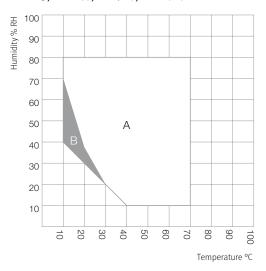
Voltage	Option model	KBF 115	KBF 240	KBF 720	KBF 1020
200230 V 1~ 50/60 Hz	Standard	9020-0320	9020-0322	9020-0324	9020-0326
200240 V 1~ 50/60 Hz	Standard	9020-0321	9020-0323	9020-0325	9020-0327
▶ You will find a selction of	options, accessories and services suitable for each product	on page 162			

EXTRACT OF FULLFILLED STANDARDS

• ICH Q1A(R2)

TEMPERATURE-HUMIDITY CHART

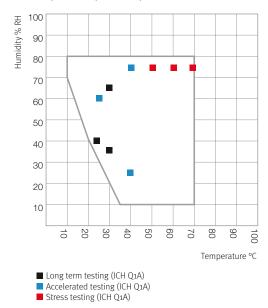
KBF 115, KBF 240, KBF 720, KBF 1020



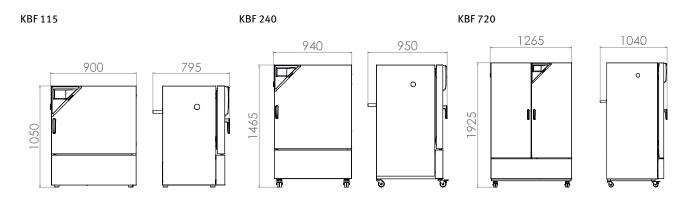
A: Guaranteed condensation-free range B: Time-limited operation (max. 24 hours)

TEMPERATURE-HUMIDITY CHART WITH ICH CHECKPOINTS

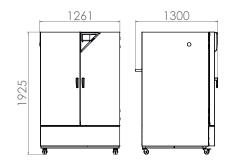
KBF 115, KBF 240, KBF 720, KBF 1020



DIMENSIONS INCL. FITTINGS AND CONNECTIONS [MM]



KBF 1020



Series KBF P | with ICH-compliant light source

The KBF P constant climate chamber, equipped with ICH-compliant light source, is an expert when it comes to photostability tests and ensures clear test results in accordance with ICH Guideline Q1B. At the same time, the variable-position illumination cassettes offer homogeneous lighting conditions.





KBF P 240 model

MAIN FEATURES

- Temperature range: 0 °C to 70 °C
- Temperature range with light: 10 °C to 60 °C
- Humidity range: 10 % to 80 % RH
- positionable illumination cassettes with ICH-compliant UV/Vis light source
- APT.line™ preheating chamber technology

- Humidity regulation with capacitive humidity sensor and vapor humidification
- Inner chamber made of stainless steel
- · Controller with time-segment programming
- Tightly-sealed inner door made of tempered safety glass
- · Stainless steel racks

AVAILABLE SIZES

Model	Interior volume [L]	Online data sheets
KBF P 240	247	po2binder.com/en-KBFP240
KBF P 720	700	→ go2binder.com/en-KBFP720



TIPS & TRICKS

Benefit from our many years of experience, as demonstrated in our technical papers:

Tips & Tricks: > go2binder.com/en-tips-tricks
Case Studies: > go2binder.com/en-case-studies



Description	KBF P 240	KBF P 720
Measures - Outer dimensions		
Width net [mm]	925	1250
Height net [mm]	1460	1925
Depth net [mm]	800	890
Measures - Internal Dimensions		
Width [mm]	650	973
Height [mm]	785	1250
Depth [mm]	485	576
Measures		
Interior volume [L]	247	700
Net weight of the unit (empty) [kg]	213	374
permitted load [kg]	100	150
Load per rack [kg]	30	45
Performance Data Temperature		
Temperature range with 100% illumination [°C]	1060	1060
Temperature range without illumination cassettes [°C]	070	070
Recovery time after 30 seconds door open at 40 °C and 75 % RH with illumination [min]	4	5
Performance Data Climate		
Temperature range with 100% illumination [°C]	1060	2060
Temperature range without illumination cassettes [°C]	1070	1070
Temperature variation with illumination at 40 °C and 75 % RH [± K]	0.6	1.2
Temperature fluctuation with illumination at 40 °C and 75 % RH [± K]	0.2	0.2
Humidity range with illumination cassettes, with illumination [% RH]	1075	1075
Humidity range without illumination [% RH]	1080	1080
Humidity fluctuation with illumination at 40 °C and 75 % RH [± % RH]	2	2
Lightdata per Illumination Cassettes		
ICH compliant illumination for photo stability testing [lx]	7500	8750
ICH compliant illumination for photo stability testing [W/m²]	1.1	1.6
Electrical data		
Nominal power (version 230 V) [kW]	2.4	3.5
Nominal power (version 240 V) [kW]	2.4	3.5
Fixtures		
Number of shelves (std./max.)	2/7	3/12
Number of illumination cassettes (std./max.)	2/2	3/3

ORDERING INFORMATION [Art. No.]

Further details: Go to www.binder-world.com > Search > Enter Article Number

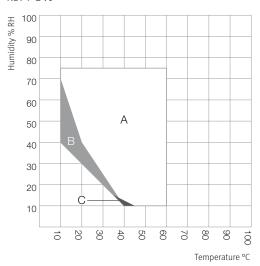
Option model	KBF P 240	KBF P 720
Standard	9020-0273	9020-0275
Standard	9020-0274	9020-0276
	Standard	Standard 9020-0273

EXTRACT OF FULLFILLED STANDARDS

- ICH Q1A(R2)
- ICH Q1B

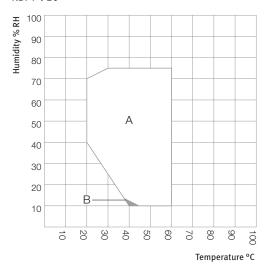
TEMPERATURE-HUMIDITY CHART

KBF P 240



- A: Guaranteed condensation-free range B: Time-limited operation (max. 24 hours)
- C: Deviations of technical data may be possible

KBF P 720



A: Guaranteed condensation-free range B: Deviations of technical data may be possible

DIMENSIONS INCL. FITTINGS AND CONNECTIONS [MM]

Series KBF LQC | with ICH-compliant light source and light dose control

The main advantage of the BINDER KBF LQC series is the patented light photometry for photostability tests. Two 3D spherical sensors control the light dosage of UV-A and visible light. Once the desired light dosage is achieved, the chamber switches off automatically.





KBF LQC 240 model

MAIN FEATURES

- Temperature range: 0 °C to 70 °C
- Temperature range with light: 10 °C to 60 °C
- Humidity range: 10 % to 80 % RH
- positionable illumination cassettes with ICH-compliant UV/Vis light source
- Independent light-dose control of UV-A and visible light with spherical sensors
- APT.line™ preheating chamber technology
- Humidity regulation with capacitive humidity sensor and vapor humidification
- Inner chamber made of stainless steel
- Controller with time-segment programming
- Tightly-sealed inner door made of tempered safety glass

AVAILABLE SIZES

Model	Interior volume [L]	Online data sheets
KBF LQC 240	247	po2binder.com/en-KBFLQC240
KBF LQC 720	700	po2binder.com/en-KBFLQC720



Benefit from our many years of experience, as demonstrated in our technical papers:

Tips & Tricks: > go2binder.com/en-tips-tricks
Case Studies: > go2binder.com/en-case-studies



Description	KBF LQC 240	KBF LQC 720
Measures - Outer dimensions		
Width net [mm]	925	1250
Height net [mm]	1460	1925
Depth net [mm]	800	890
Measures - Internal Dimensions		
Width [mm]	650	973
Height [mm]	785	1250
Depth [mm]	485	576
Measures		
nterior volume [L]	247	700
Net weight of the unit (empty) [kg]	213	374
permitted load [kg]	100	150
Load per rack [kg]	30	45
Performance Data Temperature		
Temperature range with 100% illumination [°C]	1060	1060
Temperature range without illumination cassettes [°C]	070	070
Recovery time after 30 seconds door open at 40 °C and 75 % RH with illumination [min]	4	5
Performance Data Climate		
Temperature range with 100% illumination [°C]	1060	2060
Temperature range without illumination cassettes [°C]	1070	1070
[emperature variation with illumination at 40 °C and 75 % RH [± K]	0.6	1.2
Temperature fluctuation with illumination at 40 °C and 75 % RH [± K]	0.2	0.2
Humidity range with illumination cassettes, with illumination [% RH]	1075	1075
Humidity range without illumination [% RH]	1080	1080
Humidity fluctuation with illumination at 40 °C and 75 % RH [± % RH]	2	2
Lightdata per Illumination Cassettes		
CH compliant illumination for photo stability testing [lx]	7500	8750
CH compliant illumination for photo stability testing [W/m²]	1.1	1.6
Electrical data		
Nominal power (version 230 V) [kW]	2.4	3.5
Nominal power (version 240 V) [kW]	2.4	3.5
Fixtures		
Number of shelves (std./max.)	2/7	3/12
Number of illumination cassettes (std./max.)	2/2	3/3

ORDERING INFORMATION [Art. No.]

Further details: Go to www.binder-world.com > Search > Enter Article Number

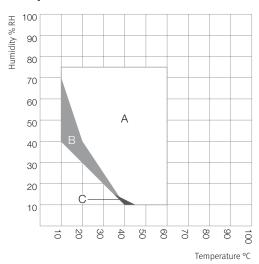
9020-0277	9020-0279
9020-0278	9020-0280

EXTRACT OF FULLFILLED STANDARDS

- ICH Q1A(R2)
- ICH Q1B

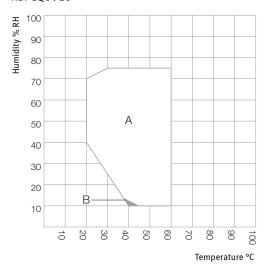
TEMPERATURE-HUMIDITY CHART

KBF LQC 240



A: Guaranteed condensation-free range B: Time-limited operation (max. 24 hours) C: Deviations of technical data may be possible

KBF LQC 720



A: Guaranteed condensation-free range B: Deviations of technical data may be possible

DIMENSIONS INCL. FITTINGS AND CONNECTIONS [MM]

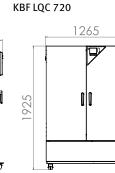
KBF LQC 240

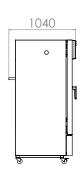
1465

940

0

950





Series KMF | with expanded temperature / humidity range

The BINDER KMF ensures absolutely constant test conditions throughout the testing area. A big advantage of this constant climate chamber is its low space requirement and flexibility in terms of water supply. The wide temperature and humidity range make this constant climate chamber ideally suited for stress testing series.







MAIN FEATURES

- Temperature range: -10 °C to 100 °C
- $\bullet~$ Humidity range: 10 % RH to 98 % RH
- APT.line™ preheating chamber technology
- Humidity regulation with capacitive humidity sensor and vapor humidification
- Inner chamber made of stainless steel

- BINDER APT-COM™ 3 Basic Edition communication software
- Intuitive touchscreen controller with time-segment and real-time programming with internal data recording
- · Tightly-sealed inner door made of tempered safety glass
- 1 stainless steel rack
- Access port with silicone plug, 30 mm, left

AVAILABLE SIZES

Model Interior volume [L]		Online data sheets
KMF 115	102	go2binder.com/en-KMF115
KMF 240	247	go2binder.com/en-KMF240
KMF 720	700	go2binder.com/en-KMF720



TIPS & TRICKS

Benefit from our many years of experience, as demonstrated in our technical papers:

Tips & Tricks: > go2binder.com/en-tips-tricks
Case Studies: > go2binder.com/en-case-studies



Description	KMF 115	KMF 240	KMF 720
Measures - Outer dimensions			
Width net [mm]	880	930	1250
Height net [mm]	1050	1465	1925
Depth net [mm]	650	800	890
Measures - Internal Dimensions			
Width [mm]	600	650	973
Height [mm]	483	785	1250
Depth [mm]	351	485	576
Measures			
Interior volume [L]	102	247	700
Net weight of the unit (empty) [kg]	127	179	295
permitted load [kg]	100	100	150
Load per rack [kg]	30	30	45
Performance Data Temperature			
Temperature range [°C]	-10100	-10100	-10100
Average heating-up rate according to IEC 60068-3-5 [K/min]	1.3	0.8	0.7
Average cooling down time according to IEC 60068-3-5 [K/min]	0.5	0.4	0.4
Performance Data Climate			
Temperature range [°C]	1090	1090	1090
Temperature variation depending on setpoint [± K]	0.21	0.11	0.11
Temperature fluctuation depending on setpoint [± K]	0.10.3	0.10.3	0.10.5
Humidity range [% RH]	1098	1098	1098
Humidity fluctuation depending on setpoint [± % RH]	≤2,5	≤2	≤2
Electrical data			
Nominal power (version 230 V) [kW]	2	2.1	3.1
Nominal power (version 240 V) [kW]	2	2.1	3.1
Fixtures			
Number of shelves (std./max.)	1/5	1/9	1/15

ORDERING INFORMATION [Art. No.]

Further details: Go to www.binder-world.com > Search > Enter Article Number

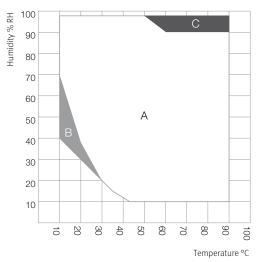
Voltage	Option model	KMF 115	KMF 240	KMF 720
200230 V 1~ 50/60 Hz	Standard	9020-0341	9020-0343	9020-0345
200240 V 1~ 50/60 Hz	Standard	9020-0342	9020-0344	9020-0346

[▶] You will find a selction of options, accessories and services suitable for each product on page 162

EXTRACT OF FULLFILLED STANDARDS

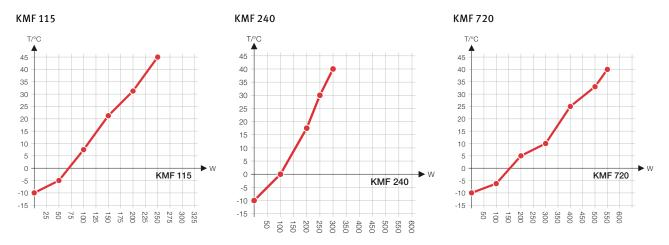
• ICH Q1A(R2)

TEMPERATURE-HUMIDITY CHART

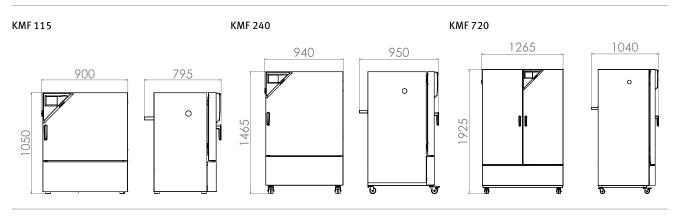


- A: Guaranteed condensation-free range
- B: Time-limited operation (max. 24 hours)
- C: Condensation in the inner chamber may be possible

HEAT COMPENSATION



DIMENSIONS INCL. FITTINGS AND CONNECTIONS [MM]



EXCERPT FROM OPTIONS AND ACCESSORIES

Access port with silicone plug	For introducing external measuring instruments. Large selection of different diameters and positions (left, right, or top)
	Series KBF, KBF P, KBF LQC, KMF
	System for preparation or complete desalination of tap water, containing single-use cartridge,
BINDER PURE AQUA Service	hoses and measuring device.
	Series KBF, KBF P, KBF LQC, KMF
	Independent temperature and humidity data logging. The tailored product solution contains helpful
Data Logger Kit	accessories: From the magnetic mounting of the data logger to the BINDER unit and securing senso
2000 20300 1110	cable for accurate readings.
	Series KBF, KBF P, KBF LQC, KMF
	Flexible water and waste water supply if there are no domestic water connections on site. The set
External water supply set	consists of fresh and waste-water containers (20 liters each).
	Series KBF, KBF P, KBF LQC, KMF
	Shelves or racks to ensure safe and stable storage of heavy test specimens.
Reinforced shelf racks	Series KBF, KBF P, KBF LQC, KMF
	Supporting documents for validation performed by customer, consisting of: IQ/OQ checklists, unit
IQ/OQ qualification folder	schematics, QM certificate in accordance with ISO 9001.
	Series KBF, KBF P, KBF LQC, KMF
	You can access our installation, maintenance, calibration, validation, or warranty services by taking
Services	out a Maintenance Service Agreement or by simply getting in touch when you need us.
Services	More information is available in the accessories and services chapter.
	Series KBF, KBF P, KBF LQC, KMF
	Using a BINDER series production product as a basis, we develop individual solutions as a single
BINDER INDIVIDUAL	unit or in small batches. All products are tested, certified, and supplied with a full functional
DINDER INDIVIDUAL	guarantee and warranty. More information is available in the accessories and services chapter.
	Series KBF, KBF P, KBF LQC, KMF

[►] All extras online go2binder.com/en-options



Access port with silicone plug



BINDER PURE AQUA Service



Data Logger



External water supply set



Dynamic climate chambers

Series MK	Page 168
Series MKF	Page 171
Series MKT	Page 174
Series MKFT	Page 177
Options and Accessories	Page 180

BINDER environmental chambers are perfectly suited to material testing under dynamic conditions.

The standard rapid alternation speeds of around 5 K/min make standard-compliant testing possible.

An environmental simulation chamber of the MK and MKT Series is suitable for complex temperature profiles in the range of -40 °C or -70 °C to 180 °C.

MKF and MKFT Series of dynamic climate chambers not only make material testing in this temperature range possible, but can also regulate humidity in the range of 10 % to 98 % RH.

PRODUCT SELECTION DYNAMIC CLIMATE CHAMBERS

Features	MK	MKF	MKT	MKFT
	› Page 168	> Page 171	› Page 174	> Page 177
Model				
Model 53	•	-	-	-
Model 115	•	•	•	•
Model 240	•	•	•	•
Model 720	•	•	•	•
General data				
Temperature range [°C]	-40180	-40180	-70180	-70180
Humidity range [% RH]	-	1098	-	1098
Ethernet interface	•	•	•	•
Forced convection	•	•	•	•
Controller and timer functions				
Controller display		LCD colo	display	
Ramp function	•	•	•	•
Time delayed ON	•	•	•	•
Programming option	•	•	•	•
Real-time clock	•	•	•	•
Class 1 temperature safety device	•	•	•	•
Class 2 independent adju- stable temperature safety device	•	•	•	•
Temperature alarm, acoustic	•	•	•	•
Temperature alarm, visual	•	•	•	•

[•]Standard equipment

ADVANTAGES AT A GLANCE



HOMOGENEOUS TEMPERATURE DISTRIBUTION

Series MK, MKF, MKT, MKFT

BINDER APT.line™ preheating chamber technology ensures long-term operational stability even under full load.



FLEXIBLE WATER SUPPLY

Series MKF, MKFT

The flexible water supply is easy to handle and can be operated independently of the water supply and water quality.



PROGRAMMING AND DATA COLLECTION

Series MK, MKF, MKT, MKFT

Data collection and programming can be created via the program controller featuring an LCD color display and our APT.COM TM software for remotely through a PC.



CONVENIENT WORK ENVIRONMENT

Series MK, MKF, MKT, MKFT

With our high level of standard equipment, such as the heated viewing window with LED illumination and a large access area for easy assembly a convenient work environment can be established.

Series MK | for rapid temperature changes

The BINDER MK series chamber is suitable for all heat and cold tests between -40 °C and 180 °C. The MK is a clever alternative to complex individual solutions for cyclical temperature tests.







MAIN FEATURES

- Temperature range: -40 °C to 180 °C
- APT.line™ preheating chamber technology
- Programmable condensation protection for test material
- Heated viewing window with LED interior lighting
- BINDER APT-COM™ 3 Basic Edition communication software
- Troubleshooting system with visual and audible alarms
- Controller with time-segment programming
- Access port with silicone plug (Model 53), 80 mm, top
- Access port with silicone plug (Models 115, 240), 50 mm, left
- 2 access ports with silicone plugs (Model 720), 80 mm, left and right

AVAILABLE SIZES

Model	Interior volume [L]	Online data sheets
MK 53	53	> go2binder.com/en-MK53
MK 115	115	po2binder.com/en-MK115
MK 240	228	po2binder.com/en-MK240
MK 720	734	> go2binder.com/en-MK720





Description	MK 53	MK 115	MK 240	MK 720
Measures - Outer dimensions				
Width net [mm]	740	980	1115	1580
Height net [mm]	1225	1725	1715	2005
Depth net [mm]	740	865	925	1140
Measures - Internal Dimensions				
Width [mm]	402	600	735	1200
Height [mm]	402	480	700	1020
Depth [mm]	330	400	443	600
Measures				
Interior volume [L]	53	115	228	734
Net weight of the unit (empty) [kg]	150	260	340	570
permitted load [kg]	40	60	70	160
Load per rack [kg]	15	30	30	40
Performance Data Temperature				
Temperature range [°C]	-40180	-40180	-40180	-40180
Temperature variation depending on setpoint $[\pm K]$	0.42	0.12	0.11.2	0.32
Temperature fluctuation depending on setpoint [± K]	0.10.5	0.10.5	0.10.5	0.10.5
Average heating-up rate according to IEC 60068-3-5 [K/min]	_	5.3	5	4
Average heating-up rate according to factory standard [K/min]	4.6	-	-	-
Average cooling down time according to IEC 60068-3-5 [K/min]	-	5	4.5	4.5
Average cooling down time according to factory standard [K/min]	4.1	-	-	-
Electrical data				
Nominal power (Version 230 V) [kW]	2.6	-	-	-
Nominal power (Version 400 V) [kW]	_	3.5	4.2	7.2
Fixtures				
Number of shelves (std./max.)	1/5	1/4	1/6	1/11

ORDERING INFORMATION [Art. No.]

Further details: Go to www.binder-world.com > Search > Enter Article Number

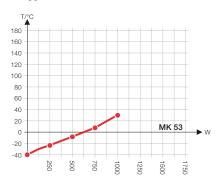
Voltage	Option model	MK 53	MK 115	MK 240	MK 720
480 V 3~ 60 Hz	with voltage and frequency converter	-	9020-0290	9020-0294	9020-0298
400 V 3~ 50 Hz	Standard	-	9020-0175	9020-0181	9020-0197
230 V 1~ 50 Hz	Standard	9020-0006	_	_	_

EXTRACT OF FULLFILLED STANDARDS

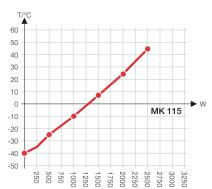
- DIN EN 60068-3-5:2002-12
- MIL STD 810:2000-01

HEAT COMPENSATION

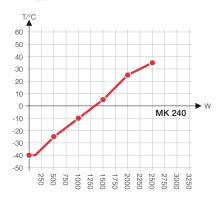




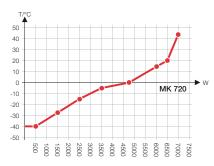
MK 115



MK 240



MK 720



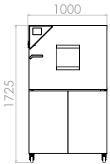
DIMENSIONS INCL. FITTINGS AND CONNECTIONS [MM]

MK 53

745

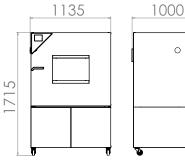


MK 115



915

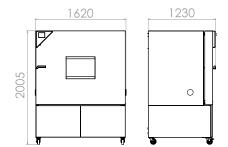
0



0

MK 240





Series MKF | for rapid temperature changes with humidity control

A BINDER MKF series environmental simulation chamber is ideally suited for any cold and heat testing based on current temperature and climate testing methods according to DIN and IEC standards. The comprehensive standard equipment for this environmental simulation chamber ensures ease of operation.





MKF 240 model

MAIN FEATURES

- Temperature range: -40 °C to 180 °C
- Humidity range: 10 % to 98 % RH
- Integrated water-storage tank, 20 liters
- 4 zero-voltage relay contacts that can be activated via MCS controller
- 1 stainless steel rack

- APT.line™ preheating chamber technology
- Programmable condensation protection for test material
- Heated viewing window with LED interior lighting
- Humidity regulation with capacitative humidity sensor and vapor humidification
- BINDER APT-COM™ 3 Basic Edition communication software

AVAILABLE SIZES

Interior volume [L]	Online data sheets
115	po2binder.com/en-MKF115
228	pgo2binder.com/en-MKF240
734	go2binder.com/en-MKF720
	volume [L] 115 228



TIPS & TRICKS

Benefit from our many years of experience, as demonstrated in our technical papers:

Tips & Tricks: > go2binder.com/en-tips-tricks
Case Studies: > go2binder.com/en-case-studies



Description	MKF 115	MKF 240	MKF 720
Measures - Outer dimensions			
Width net [mm]	980	1115	1580
Height net [mm]	1725	1715	2005
Depth net [mm]	865	925	1140
Measures - Internal Dimensions			
Width [mm]	600	735	1200
Height [mm]	480	700	1020
Depth [mm]	400	443	600
Measures			
Interior volume [L]	115	228	734
Net weight of the unit (empty) [kg]	280	360	590
permitted load [kg]	60	70	160
Load per rack [kg]	30	30	40
Performance Data Temperature			
Temperature range [°C]	-40180	-40180	-40180
Temperature variation depending on setpoint [± K]	0.11.3	0.11.5	0.11.8
Temperature fluctuation depending on setpoint [± K]	0.10.6	0.10.5	0.10.5
Average heating-up rate according to IEC 60068-3-5 [K/min]	5.5	5	4.8
Average cooling down time according to IEC 60068-3-5 [K/min]	4.5	5	4.8
Performance Data Climate			
Temperature range [°C]	1095	1095	1095
Temperature fluctuation depending on setpoint [± K]	0.11.3	0.11.3	0.21.5
Humidity range [% RH]	1098	1098	1098
Humidity fluctuation depending on setpoint [± % RH]	≤2,5	≤2,5	≤2,5
Electrical data			
Nominal power (Version 400 V) [kW]	4.8	6.8	11
Fixtures			
Number of shelves (std./max.)	1/4	1/6	1/11

ORDERING INFORMATION [Art. No.]

Further details: Go to www.binder-world.com > Search > Enter Article Number

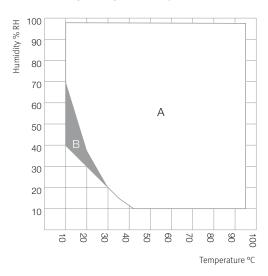
Voltage	Option model	MKF 115	MKF 240	MKF 720
480 V 3~ 60 Hz	with voltage and frequency converter	9020-0291	9020-0295	9020-0299
400 V 3~ 50 Hz	Standard	9020-0283	9020-0285	9020-0287

^{ightharpoonup} You will find a selction of options, accessories and services suitable for each product on page 180

EXTRACT OF FULLFILLED STANDARDS

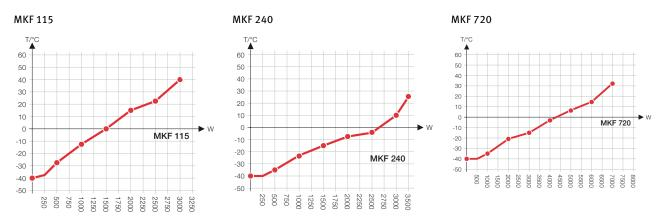
- DIN EN 60068-2-30: 2006-06
- DIN EN 60068-2-38: 2010-06
- DIN EN 60068-3-5:2002-12
- MIL STD 810:2000-01

TEMPERATURE-HUMIDITY CHART

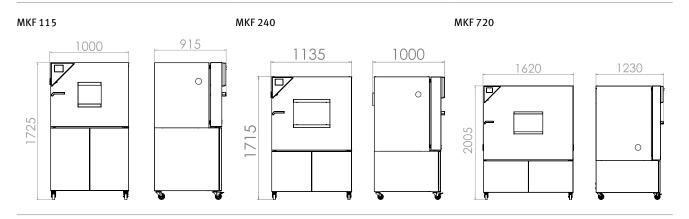


A: Standard Climate range B: Time-limited operation (max. 24 hours)

HEAT COMPENSATION



DIMENSIONS INCL. FITTINGS AND CONNECTIONS [MM]



Series MKT | for rapid temperature changes with extended low temperature range

Temperature ranges between -70 °C and 180 °C, with the added benefit of natural simulation, are what make the BINDER MKT series so unique. At the same time, this environmental simulation chamber fulfills the very highest precision and performance requirements for cyclical temperature tests.





MKFT 240 model

MAIN FEATURES

- Temperature range: -70 °C to 180 °C
- 4 zero-voltage relay contacts that can be activated via MCS controller
- APT.line™ preheating chamber technology
- Programmable condensation protection for test material
- Heated viewing window with LED interior lighting
- BINDER APT-COM™ 3 Basic Edition communication software
- Troubleshooting system with visual and audible alarms
- Controller with time-segment programming
- Access port with silicone plug (Models 115, 240: 50 mm, left)
- 2 access ports with silicone plugs (Model 720: 80 mm, left and right)

AVAILABLE SIZES

Model	Interior volume [L]	Online data sheets
MKT 115	115	> go2binder.com/en-MKT115
MKT 240	228	ogo2binder.com/en-MKT240
MKT 720	734	ogo2binder.com/en-MKT720



Benefit from our many years of experience, as demonstrated in our technical papers:

Tips & Tricks: > go2binder.com/en-tips-tricks
Case Studies: > go2binder.com/en-case-studies



Description	MKT 115	MKT 240	MKT 720
Measures - Outer dimensions			
Width net [mm]	980	1115	1580
Height net [mm]	1725	1940	2005
Depth net [mm]	865	925	1140
Measures - Internal Dimensions			
Width [mm]	600	735	1200
Height [mm]	480	700	1020
Depth [mm]	400	443	600
Measures			
Interior volume [L]	115	228	734
Net weight of the unit (empty) [kg]	305	380	610
permitted load [kg]	60	70	160
Load per rack [kg]	30	30	40
Performance Data Temperature			
Temperature range [°C]	-70180	-70180	-70180
Temperature variation depending on setpoint [± K]	0.21.8	0.11.0	0.32
Temperature fluctuation depending on setpoint [± K]	0.10.6	0.10.4	0.10.5
Average heating-up rate according to IEC 60068-3-5 [K/min]	5.3	5	4.5
Average cooling down time according to IEC 60068-3-5 [K/min]	4.2	4.2	4.2
Electrical data			
Nominal power (Version 400 V) [kW]	5.5	6.5	13
Fixtures			
Number of shelves (std./max.)	1/4	1/6	1/11

ORDERING INFORMATION [Art. No.]

Further details: Go to www.binder-world.com > Search > Enter Article Number

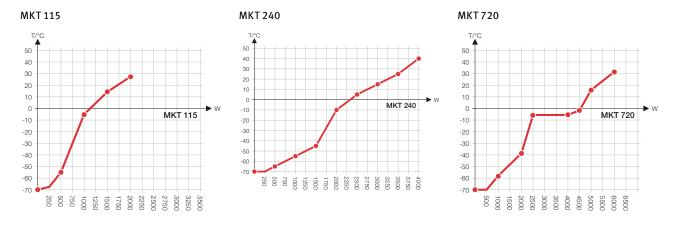
9020-0292	9020-0296	9020-0300
9020-0151	9020-0196	9020-0082
_	,,,,,	,,,,,,,,,,,,,,,,,,,,,,,,,,,,,,,,,,,,,,,

 $[\]blacktriangleright$ You will find a selction of options, accessories and services suitable for each product on page 180

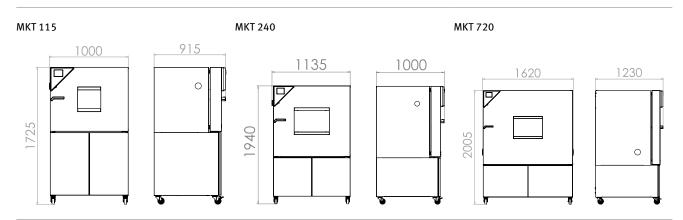
EXTRACT OF FULLFILLED STANDARDS

- DIN EN 60068-2-1: 2008-01
- DIN EN 60068-3-5:2002-12
- MIL STD 810:2000-01

HEAT COMPENSATION



DIMENSIONS INCL. FITTINGS AND CONNECTIONS [MM]



Series MKFT | for rapid temperature changes with humidity control and extended low temperature range

The BINDER MKFT series environmental simulation chamber for low temperature alternating climate profiles is the specialist for dynamic alternating climate change between -70 °C and 180 °C. Large performance reserves and rapid cooling make the MKFT environmental simulation chamber the high-end product for complex standards-based climate tests.





MKFT 240 model

MAIN FEATURES

- Temperature range: -70 °C to 180 °C
- Humidity range: 10 % to 98 % RH
- Integrated water-storage tank, 20 liters
- 4 zero-voltage relay contacts that can be activated via MCS controller
- APT.line™ preheating chamber technology

- Programmable condensation protection for test material
- · Heated viewing window with LED interior lighting
- Humidity regulation with capacitative humidity sensor and vapor humidification
- BINDER APT-COM™ 3 Basic Edition communication software
- Troubleshooting system with visual and audible alarms

AVAILABLE SIZES

	Interior volume [L]	Online data sheets
MKFT 115	115	ogo2binder.com/en-MKFT115
MKFT 240	228	ogo2binder.com/en-MKFT240
MKFT 720	734	ogo2binder.com/en-MKFT720



Benefit from our many years of experience, as demonstrated in our technical papers:

Tips & Tricks: > go2binder.com/en-tips-tricks
Case Studies: > go2binder.com/en-case-studies



Description	MKFT 115	MKFT 240	MKFT 720
Measures - Outer dimensions			
Width net [mm]	980	1115	1580
Height net [mm]	1725	1940	2005
Depth net [mm]	865	925	1140
Measures - Internal Dimensions			
Width [mm]	600	735	1200
Height [mm]	480	700	1020
Depth [mm]	400	443	600
Measures			
Interior volume [L]	115	228	734
Net weight of the unit (empty) [kg]	330	415	635
permitted load [kg]	60	70	160
Load per rack [kg]	30	30	40
Performance Data Temperature			
Temperature range [°C]	-70180	-70180	-70180
Temperature variation depending on setpoint [± K]	0.11.3	0.21.8	0.32
Temperature fluctuation depending on setpoint [± K]	0.10.5	0.10.5	0.10.5
Average heating-up rate according to IEC 60068-3-5 [K/min]	5.5	5	4.8
Average cooling down time according to IEC 60068-3-5 [K/min]	4.2	4.2	4
Performance Data Climate			
Temperature range [°C]	1095	1095	1095
Temperature fluctuation depending on setpoint [± K]	0.11	0.11.5	0.11
Humidity range [% RH]	1098	1098	1098
Humidity fluctuation depending on setpoint [± % RH]	≤2,5	≤2,5	≤2,5
Electrical data			
Nominal power (Version 400 V) [kW]	5.5	6.5	13
Fixtures			
Number of shelves (std./max.)	1/4	1/6	1/11

ORDERING INFORMATION [Art. No.]

Further details: Go to www.binder-world.com > Search > Enter Article Number

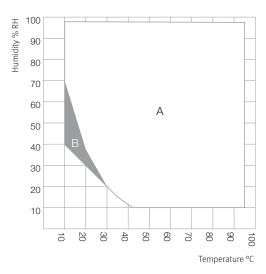
Voltage	Option model	MKFT 115	MKFT 240	MKFT 720
480 V 3~ 60 Hz	with voltage and frequency converter	9020-0293	9020-0297	9020-0301
400 V 3~ 50 Hz	Standard	9020-0284	9020-0286	9020-0288

[▶] You will find a selction of options, accessories and services suitable for each product on page 180

EXTRACT OF FULLFILLED STANDARDS

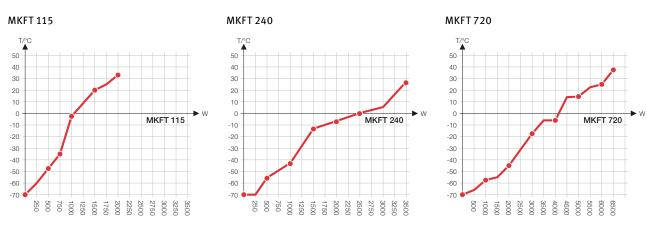
- DIN EN 60068-2-30: 2006-06
- DIN EN 60068-2-38: 2010-06
- DIN EN 60068-2-1: 2008-01
- DIN EN 60068-3-5:2002-12
- MIL STD 331:2005-01
- MIL STD 810:2000-01

TEMPERATURE-HUMIDITY CHART

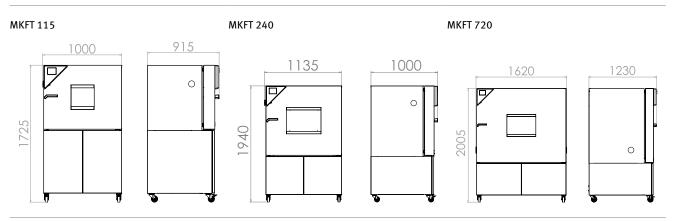


A: Standard Climate range B: Time-limited operation (max. 24 hours)

HEAT COMPENSATION



DIMENSIONS INCL. FITTINGS AND CONNECTIONS [MM]



EXCERPT FROM OPTIONS AND ACCESSORIES

Access port with silicone plug	For introducing external measuring instruments. Large selection of different diameters and positions (left, right, or top) Series MK, MKF, MKT, MKFT
BINDER PURE AQUA Service	System for preparation or complete desalination of tap water, containing single-use cartridge, hoses and measuring device. Series MK, MKF, MKT, MKFT
Dry-air purge	Suitable for simulating a dry, cold climate. In the MKF and MKFT series with controlled humidity, the temperature-humidity chart is significantly expanded, while the option of simulating current automobile industry standards, such as PV 2005; PV 1200; PR 308.2, is also available. Series MK, MKF, MKT, MKFT
Water cooling	For reduced heat loss to ambient air. Series MK, MKF, MKFT
Services	You can access our installation, maintenance, calibration, validation, or warranty services by taking out a Maintenance Service Agreement or by simply getting in touch when you need us. More information is available in the accessories and services chapter. Series MK, MKF, MKT, MKFT
BINDER INDIVIDUAL	Using a BINDER series production product as a basis, we develop individual solutions as a single unit or in small batches. All products are tested, certified, and supplied with a full functional guarantee and warranty. More information is available in the accessories and services chapter. Series MK, MKF, MKT, MKFT

[►] All extras online go2binder.com/en-options



Access port with silicone plug



BINDER PURE AQUA Service



Dry-air purge



Water cooling

Accessories & services

Options & Accessories
Services
BINDER INDIVIDUAL



ALL YOU NEED TO KNOW ABOUT BINDER SIMULATION CHAMBERS

In addition to our standard product range, we offer our customers options and accessories, BINDER INDIVIDUAL, custom solutions, as well as various services. The extensive selection of options and accessories provide a huge range of possibilities for equipping BINDER units for special requirements. BINDER INDIVIDUAL uses series production products as a basis to go beyond special requests – and these products include a certificate, guarantee, and warranty. The service package covers everything from calibration and validation, right through to global maintenance, repair, or spare parts services. This is available on request.

ACCESSORIES & SERVICES

Options and accessories	Page 184
Services	Page 186
BINDER INDIVIDUAL	Page 188

Options & accessories

The ideal complement for the BINDER chamber

What are your requirements? We give our customers a comprehensive selection of options and accessories for all BINDER temperature, climate, and environmental simulation chambers.

In this section, we introduce a few products that can be used in every BINDER unit. You will find the complete and current list of all options and accessories for individual models on our website.

APT-COM™ SOFTWARE

The BINDER software for controlling, programming, and recording measured data can be connected to up to 30 units and is available in three versions: BASIC, STANDARD, and GLP. It offers all the features required for everything from the simplest of measuring tasks through to regulation-compliant working – with process and data security compliant with regulation 21 CFR 11.

The course of the seamless thermal or climate process monitoring can be viewed on any PCs on the intranet or Internet. The measurement data can be printed out automatically – for regulation-compliant documentation without additional effort.



BASIC

For simple control and documentation requirements with only one unit connected.

STANDARD

For networking multiple units with automated documentation options.

GLP

For GLP-compliant control, programming, and documentation – with up to 30 networked units or controllers. Meets FDA 21 CFR Part 11 requirements.

DATA LOGGER KITS

Data Logger Kits make independent recording of temperature and/or humidity data in BINDER units possible. The tailored product solution includes accessories as well as configuration and evaluation software.



i

TIPS AND TRICKS

You will find the complete range of options and accessories at > go2binder.com/en-options

Our extras for your climate chamber



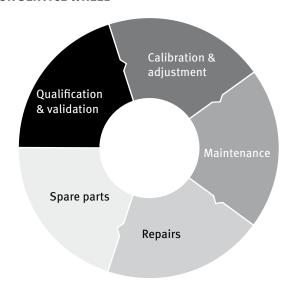
Services

Another plus for BINDER simulation chambers

BINDER units offer clear benefits for laboratory practice. Their outstanding performance is the result of both our groundbreaking, "made in Germany" technologies and our bespoke service.

The comprehensive service package is available to our customers all over the world. You have the option of choosing a highly cost-effective, convenient service contract or you can opt for our services on an individual basis.

OUR SERVICE WHEEL



QUALIFICATION & VALIDATION

Qualifying and validating a BINDER simulation chamber ensures that production and testing processes run smoothly and that product quality is always high. You can either carry out the steps required for this yourself with the help of a validation package or you can simply include it in your purchase. It is even safer and easier with BINDER Service, which qualifies and validates the unit.

CALIBRATION & ADJUSTMENT

BINDER Service calibrates the unit according to our factory standard with the help of certified and calibrated measuring devices in accordance with the DAkkS (German accreditation body) guidelines. After identifying any deviations, the unit is adjusted. In doing this, we eliminate the identified deviation between the actual and target values and restore the specific operating data.

REPAIRS

In the event of a problem, you can completely rely on the global BINDER Repair Service. Our technical experts know the entire product range like the back of their hand and can help quickly and competently.

MAINTENANCE

BINDER simulation chambers, with their extremely reliable heating, cooling, and humidification systems, guarantee a long productive life. To ensure that the unit is constantly available over its entire service life, we recommend regular servicing. Our top tip: You can ensure this particularly easily and cost-effectively with a service contract. During this maintenance work, all mechanical, electrical, and electronic components undergo a visual and functional test and are replaced if necessary.

SPARE PARTS SERVICE

Only BINDER original spare parts ensure full and satisfactory performance of the simulation chamber and a complete, unrestricted warranty from us as a manufacturer. For this reason, we produce spare parts of the famous BINDER premium quality for each product series and make sure that these are available both from us and our suppliers. The BINDER Service Points and our partners in 135 countries around the world ensure a quick delivery service.

Service contracts

Regular service - maximum performance

With the durable BINDER simulation chambers, we provide consistently high levels of productivity and availability are part of the package right as soon as they leave the factory. What's more, our preventive inspection and maintenance guarantee maximum performance over the entire service life of the unit.

A service contract gives you more security and has a number of particularly impressive benefits:

- · Maximum productivity
- · Planning security: all-round check on fixed dates
- Calibration & adjustment of BINDER units
- Discount on BINDER original spare parts
- Software updates (APT-COM™)

- Implementation by qualified and authorized specialists
- · Extended warranty
- Discounted charge rate for service technicians
- Fixed-price annual maintenance for 3 years

Training courses & seminars

Know-how and training - knowledge creates a competitive edge

Along with our leading product portfolio, here at BINDER, we also offer a training program aimed at both users and our service employees and partners. Our BINDER experts, with their many years

of experience, carry out the training and give the participants exclusive access to the latest technical topics from our product range.





Service points

With you in a flash – anywhere in the world

Our comprehensive Service & Support options are available to our customers all over the world. With service technicians and over 50 service partners around the world, BINDER Service is there to help with requests from global companies, institutes, and research facilities.

Our BINDER experts provide personal support and advice for everything from the installation of your simulation chamber right through to the technical support.



TIPS AND TRICKS

Additional information about our products and services is available at:

Services: >go2binder.com/en-service

BINDER INDIVIDUAL

Individual extras for your simulation chamber

Even though the BINDER product range contains an incredibly wide variety of products and equipment options, some highly specific customer requirements still cannot be met by a unit manufactured in series production. We can, however, adapt these units to fit individual requirements profiles. Our BINDER INDIVIDUAL units are based on BINDER simulation chambers, which consistently offer outstanding "made in Germany" quality.

In our BINDER INDIVIDUAL department at the Tuttlingen plant, we turn every unique requirement into reality. Be it stainless steel housing, special access ports, O_2 regulation, or much more, we use a proven series production product to create a perfectly customized solution. This solution is developed by our experts and manufactured as a single unit or in small series production before being tested, certified, and provided with a full functional guarantee and warranty.

BINDER series production unit

Series production products offer guaranteed premium quality.





Series production heating chamber

BINDER series production unit & optional series production equipment

With accessories and equipment options, series production products can be optimized for popular requirements profiles.



Heating chamber with viewing window option and Pt 100 sensor

BINDER INDIVIDUAL

Highly specialized individual solutions are the result of the custom modifications and enhancements made to series production units.



Heating chamber with stainless steel housing



► BENEFITS ACROSS THE BOARD

- TIME-SAVING individual solutions are based on BINDER series production units that are kept in stock
- **ECONOMICAL** consulting, costing, and proposals for solutions are free of charge
- INNOVATIVE integrated solutions thanks to individual technical consultations
- IMPRESSIVE execution of individual requirements is simple
- and affordable
- RELIABLE thanks to BINDER's premium "made in Germany" quality
- COMPLETELY STRESS-FREE full warranty for the unit including all enhancements
- FAST unit delivered about 4–8 weeks after order is placed

i

TIPS AND TRICKS

More information about BINDER INDIVIDUAL is available at > go2binder.com/en-BINDER-INDIVIDUAL

Special units - without special circumstances

Impressive solutions for your requirements

An individual simulation chamber is born in personal conversations between the BINDER INDIVIDUAL experts and our customers. Technical advisors, application specialists, and engineers work together intensively on every aspect of modifying the series production unit. This allows us to develop and produce a high-tech, cost-effective product within a very short period of time – completely tailored to the special requirements and with proven BINDER premium quality.

- OPTIMIZATION OF HEAT, REFRIGERATION, HUMIDITY, LIGHT, AIR, CO2 OR O2 SUPPLY
- MEASUREMENT, MANAGEMENT, CONTROL, AND SWITCHING BASED ON SPECIFIC REQUIREMENTS
- INTEGRATION INTO SYSTEMS
- **CONNECTIONS, OUTPUTS, AND ACCESS PORTS**
- REDESIGN OF SPECIFIC PARAMETERS, E.G. REINFORCED INNER CHAMBER
- **INTEGRATION OF SPECIAL PARTS**

EXAMPLES OF PROVEN BINDER INDIVIDUAL SOLUTIONS

- Pull-out units for loading without opening the door
- Front panel for additional protection against gas leakage
- Electromagnetic door locking to secure the door when program is in operation
- Stainless-steel versions to meet the hygiene standards of the food industry
- Divided inner glass doors for individual loading or removal of the sample objects
- Warning lights for indicating the status of the program operation
- Inert gas connections for various applications
- Illumination cassettes with special lamps

- O2 and/or CO2 regulation in refrigerated incubators or climate chambers
- Doors and access ports for connections to various measuring instruments
- Interior UV lamps for special UV-resistance tests
- Increased heating power up to 350 °C
- Reinforcement of inner chamber or shelves for particularly heavy sample objects
- Glass door or viewing windows of different sizes for viewing the sample objects



Multiple-split cover




Hand access ports



Alarm lights



Access ports for pipes



Light dimming in the chamber

Model versions directory



INDEX OF VERSIONS

Version	ArtNo.	Page	Version	ArtNo.	Page	Version	ArtNo.	Page
B028-120V	9010-0067	37	CB220-230V-GO	9040-0110	18	FP240-230V	9010-0263	120
B028-230V	9010-0002	37	CB220-230V-0	9040-0098	18	FP240UL-208V	9010-0264	120
B028-230V-T	9010-0004	37	CB220UL-120V	9040-0097	19	FP400-400V	9010-0265	120
BD023-230V	9010-0187	39	CB220UL-120V-G	9040-0109	19	FP400UL-208V	9010-0266	120
BD023UL-120V	9010-0189	39	CB220UL-120V-GO	9040-0111	19	FP720-400V	9010-0267	120
BD056-230V	9010-0323	27	CB220UL-120V-0	9040-0099	19	FP720UL-208V	9010-0268	120
BD056UL-120V	9010-0324	27	E028-120V	9010-0106	111	KB023-230V	9020-0112	51
BD115-230V	9010-0325	27	E028-230V	9010-0001	111	KB023UL-120V	9020-0113	51
BD115UL-120V	9010-0326	27	E028-230V-T	9010-0003	111	KB053-230V	9020-0243	51
BD260-230V	9010-0329	27	ED023-230V	9010-0190	113	KB053UL-120V	9020-0252	51
BD260UL-120V	9010-0330	27	ED023-230V-I	9010-0191	113	KB115-230V	9020-0242	51
BD400-230V	9010-0073	39	ED023UL-120V	9010-0192	113	KB115UL-120V	9020-0253	51
BD400UL-120V	9010-0176	39	ED023UL-120V-I	9010-0193	113	KB240-230V	9020-0241	51
BD720-230V	9010-0074	39	ED056-230V	9010-0333	97	KB240UL-120V	9020-0254	51
BD720UL-120V	9010-0177	39	ED056UL-120V	9010-0334	97	KB400-230V	9020-0178	51
BF056-230V	9010-0313	29	ED115-230V	9010-0335	97	KB400UL-120V	9020-0179	51
BF056UL-120V	9010-0314	29	ED115UL-120V	9010-0336	97	KB720-230V	9020-0111	51
BF115-230V	9010-0315	29	ED260-230V	9010-0339	97	KB720UL-240V	9020-0167	51
BF115UL-120V	9010-0316	29	ED260UL-240V	9010-0340	97	KBF1020-230V	9020-0326	151
BF260-230V	9010-0319	29	ED400-400V-I	9010-0075	113	KBF1020-240V	9020-0327	151
BF260UL-120V	9010-0320	29	ED400UL-208V-I	9010-0168	113	KBF115-230V	9020-0320	151
BF400-230V	9010-0241	41	ED720-400V-I	9010-0076	113	KBF115UL-240V	9020-0321	151
BF400UL-120V	9010-0242	41	ED720UL-208V-I	9010-0169	113	KBF240-230V	9020-0322	151
BF720-230V	9010-0243	41	FD023-230V	9010-0194	116	KBF240UL-240V	9020-0323	151
BF720UL-120V	9010-0244	41	FD023UL-120V	9010-0196	116	KBF720-230V	9020-0324	151
C170-230V-L	9040-0115	15	FD056-230V	9010-0303	100	KBF720UL-240V	9020-0325	151
C170-230V-R	9040-0112	15	FD056UL-120V	9010-0304	100	KBFLQC240-230V	9020-0277	157
C170UL-120V-L	9040-0116	15	FD115-230V	9010-0305	100	KBFLQC240-230V	9020-0277	157
C170UL-120V-R	9040-0113	15	FD115UL-120V	9010-0306	100	KBFLQC240UL-240V	9020-0278	157
CB060-230V	9040-0088	18	FD260-230V	9010-0309	100	KBFLQC240UL-240V	9020-0278	157
CB060-230V-G	9040-0104	18	FD260UL-240V	9010-0310	100	KBFLQC720-230V	9020-0279	157
CB060-230V-GO	9040-0106	18	FDL115-230V	9010-0292	131	KBFLQC720-230V	9020-0279	157
CB060-230V-O	9040-0090	18	FED056-230V	9010-0295	103	KBFLQC720UL-240V	9020-0280	157
CB060UL-120V	9040-0089	19	FED056UL-120V	9010-0296	103	KBFLQC720UL-240V	9020-0280	157
CB060UL-120V-G	9040-0105	19	FED115-230V	9010-0293	103	KBFP240-230V	9020-0273	154
CB060UL-120V-GO	9040-0107	19	FED115UL-120V	9010-0294	103	KBFP240-230V	9020-0273	154
CB060UL-120V-O	9040-0091	19	FED260-230V	9010-0299	103	KBFP240UL-240V	9020-0274	154
CB160-230V	9040-0092	18	FED260UL-240V	9010-0300	103	KBFP240UL-240V	9020-0274	154
CB160-230V-G	9040-0100	18	FED400-400V	9010-0216	118	KBFP720-230V	9020-0275	154
CB160-230V-GO	9040-0102	18	FED400UL-208V	9010-0217	118	KBFP720-230V	9020-0275	154
CB160-230V-O	9040-0094	18	FED720-400V	9010-0218	118	KBFP720UL-240V	9020-0276	154
CB160UL-120V	9040-0093	19	FED720UL-208V	9010-0219	118	KBFP720UL-240V	9020-0276	154
CB160UL-120V-G	9040-0101	19	FP053-230V	9010-0153	120	KBW240-230V	9020-0256	61
CB160UL-120V-GO	9040-0103	19	FP053UL-120V	9010-0175	120	KBW400-230V	9020-0180	61
CB160UL-120V-O	9040-0095	19	FP115-230V	9010-0255	120	KBW720-230V	9020-0172	61
CB220-230V	9040-0096	18	FP115UL-120V	9010-0262	120	KBWF240-230V	9020-0281	64
CB220-230V-G	9040-0108	18						

Version	ArtNo.	Page
KBWF720-230V	9020-0282	64
KMF115-230V	9020-0341	160
KMF115-230V	9020-0342	160
KMF240-230V	9020-0343	160
KMF240-240V	9020-0344	160
KMF720-230V	9020-0345	160
KMF720-240V	9020-0346	160
KT053-230V	9020-0311	49
KT053UL-120V	9020-0312	49
KT115-230V	9020-0313	49
KT115UL-120V	9020-0314	49
KT170-230V	9020-0289	49
KT170UL-120V	9020-0310	49
M053-230V	9010-0201	123
M115-230V	9010-0202	123
M240-230V	9010-0203	123
M400-400V	9010-0204	123
M720-400V	9010-0205	123
MK053-230V	9020-0006	169
MK115-400V	9020-0175	169
MK115-400V-C	9020-0290	169
MK240-400V	9020-0181	169
MK240-400V-C	9020-0294	169

Version	ArtNo.	Page
VELSION	AIL-NU.	гаде
MK720-400V	9020-0197	169
MK720-400V-C	9020-0298	169
MKF115-400V	9020-0283	172
MKF115-400V-C	9020-0291	172
MKF240-400V	9020-0285	172
MKF240-400V-C	9020-0295	172
MKF720-400V	9020-0287	172
MKF720-400V-C	9020-0299	172
MKFT115-400V	9020-0284	178
MKFT115-400V-C	9020-0293	178
MKFT240-400V	9020-0286	178
MKFT240-400V-C	9020-0297	178
MKFT720-400V	9020-0288	178
MKFT720-400V-C	9020-0301	178
MKT115-400V	9020-0151	175
MKT115-400V-C	9020-0292	175
MKT240-400V	9020-0196	175
MKT240-400V-C	9020-0296	175
MKT720-400V	9020-0082	175
MKT720-400V-C	9020-0300	175
UFV500-230V-L	9020-0213	87
UFV500-230V-LW	9020-0260	87
UFV500-230V-R	9020-0236	87

Version	ArtNo.	Page
UFV500-230V-RW	9020-0259	87
UFV500UL-120V-L	9020-0222	87
UFV500UL-120V-R	9020-0235	87
UFV500UL-240V-L	9020-0220	87
UFV500UL-240V-R	9020-0234	87
UFV700-230V-L	9020-0237	87
UFV700-230V-LW	9020-0262	87
UFV700-230V-R	9020-0233	87
UFV700-230V-RW	9020-0261	87
UFV700UL-120V-L	9020-0218	87
UFV700UL-120V-R	9020-0239	87
UFV700UL-240V-L	9020-0216	87
UFV700UL-240V-R	9020-0238	87
VD023-230V	9030-0029	139
VD023UL-120V	9030-0035	139
VD053-230V	9030-0030	139
VD053UL-120V	9030-0036	139
VD115-230V	9030-0031	139
VD115UL-120V	9030-0037	139
VDL023-230V	9030-0038	141
VDL053-230V	9030-0039	141
VDL115-230V	9030-0040	141

S.C. **DRIATHELI GROUP** S.R.L.

Q Adresa: Str. Alexandru Macedonski nr. 9

♥ Cod postal: 300215, Timisoara, Romania

▼ E-mail: office@infinitrade.ro

Telefon: 0751 034 150

□ Telefon/Fax: 0356 264 327

PROGRAM DE LUCRU

② Luni - Vineri: 08:00 - 17:30

O Sambata - Duminica: Inchis

1.2017